# DRAFT

2018

State

Transportation
Improvement
Program



Albany County Fiscal Year 2018

**Transportation Projects** 

Trans Comm						Begin	End				Cost	\$1000	
Dist	Project		General Location	Detail Location	LRS ID	RM	RM	Length	Character of Work	Federal	State	Other	Total
2	SCP-TC 0.09	0101006	WOODS LANDING TO COLORADO	WOODS LANDING SOUTH/WY 10	101	0.09	9.12	9.03	PAVEMENT REHABILITATION	0	2,084	0	2,084
2	SCP-TC 0.00	0103091	LARAMIE TO CENTENNIAL	LARAMIE WEST/WY 130	103	0.00	10.00	10.00	PAVEMENT REHABILITATION	0	2,494	0	2,494
2	RHC 2.48	CN05080	ALBANY COUNTY	UPRR 810427N	5012	2.48	2.48	0.00	RAILROAD	93	0	93	186
				15TH ST SEPARATION OVER I-80									
2	DR 313.99	DR15569	LARAMIE	STRUCTURE NO. AXP	80	313.99	313.99	0.00	STRUCTURE REPAIR	0	0	560	560
				15TH ST SEPARATION OVER I-80									
2	NHPP-BR 313.99	1805180	LARAMIE	STRUCTURE NO. AXP	80	313.99	313.99	0.00	STRUCTURE REPAIR	162	13	0	175

FY TOTAL: 19.03 255 4,591 653 5,499

**Transit Projects** 

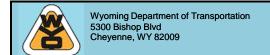
Trans Comm				Funding			Cost	\$1000	
Dist	Location	Eligible Provider		Source	Character of Work	Federal	State	Other	Total
2	LARAMIE	EPPSON CENTER FOR SENIORS		STATE	CAPITAL/OPERATING/ADMIN/PM	0	68	37	105
2	LARAMIE	UNIVERSITY OF WYOMING		5311	CAPITAL/OPERATING/ADMIN/PM	1,247	0	771	2,018
2	LARAMIE	UNIVERSITY OF WYOMING		5339	VEHICLE PURCHASE-STATEWIDE	35	0	35	70
2	LARAMIE	UNIVERSITY OF WYOMING		5339	VEHICLE PURCHASE-STATEWIDE	329	0	82	411
2	LARAMIE	UNIVERSITY OF WYOMING		5305e	PLANNING PROJECT	136	0	14	150

FY TOTAL: 1,746 68 939 2,754

**Aeronautics Projects** 

Aero Comm							Cost	\$1000	
Dist	Location				Character of Work	Federal	State	Other	Total
1	LARAMIE				REHABILITATE R/W 3/21	5,505	220	147	5,872
1	LARAMIE				SEAL COAT AND MARK AIRSIDE PAVEMENTS	0	544	136	680
			FY T	TOTAL:		5,505	764	283	6,552

TY TOTAL: 5,505 764 283 6,552



### **Albany County**

**Transportation Projects** 

Fiscal Year 2019

<b>Trans Comm</b>						Begin	End				Cost	\$1000	
Dist	Project		General Location	Detail Location	LRS ID	RM	RM	Length	Character of Work	Federal	State	Other	Total
2	NHPPI 330.24	1805172	LARAMIE TO CHEYENNE	COUNTY LINE WEST	80	330.24	336.60	6.36	PAVEMENT REHABILITATION	5,023	392	0	5,415
2	NHPPI 291.46	1805174	RAWLINS TO LARAMIE	HERRICK LANE TO QUEALY DOME EAST		291.46	299.50	8.04	PAVEMENT REHABILITATION	6,349	496	0	6,845
2	SCP-TC 22.16	P261030	LARAMIE TO COLORADO	HARMONY-MOUNTAIN HOME/WY 230	26	22.16	33.04	10.88	PAVEMENT REHABILITATION	0	4,422	0	4,422
2	STP 328.52	P551021	LARAMIE	GRAND AVENUE/3RD STREET TO 15TH STREET	55	328.52	329.32	0.81	PAVEMENT REHABILITATION	2,705	284	0	2,989

FY TOTAL: 26.09 14,077 5,594 0 19,671

**Aeronautics Projects** 

Fiscal Year 2019

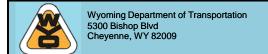
Aero Comm							Cost	\$1000	
Dist	Location				Character of Work	Federal	State	Other	Total
					REHABILITATE COMMERCIAL				
1	LARAMIE				APRON, PH III DESIGN	200	8	5	213
			FY 7	OTAL:		200	8	5	213

**Transportation Projects** 

Fiscal Year 2020

<b>Trans Comm</b>						Begin	End				Cost	\$1000	
Dist	Project		General Location	Detail Location	LRS ID	RM	RM	Length	Character of Work	Federal	State	Other	Total
2	SCP-TC 0.10	0104064	LARAMIE	HERRICK LANE/WY 12	104	0.10	12.18	12.08	PAVEMENT REHABILITATION	0	1,876	0	1,876
				TELEPHONE CANYON									
2	NHPPI 319.00	1805178	LARAMIE TO CHEYENNE	STRUCTURE NO. BLJ	80	319.00	324.00	5.00	STRUCTURE REPAIR	2,281	178	0	2,459
2	HSIP 280.90	I805181	TRANSPORTATION DISTRICT 1	* I-80/SIGN UPGRADE	80	280.90	336.60	55.70	SAFETY IMPROVEMENTS	835	65	0	900
2	SCP-TC 11.50	P261029	LARAMIE TO WOODS LANDING	HARMONY/WY 230	26	11.50	22.16	10.66	PAVEMENT REHABILITATION	0	4,811	0	4,811
-	· · · · · · · · · · · · · · · · · · ·	•	•	•			FOTAL.	00.44		0.440	0.000		40.040

FY TOTAL: 83.44 3,116 6,930 0 10,046



### **Albany County**

Fiscal Year 2020 **Aeronautics Projects** 

Aero Comm							Cost	\$1000	
Dist	Location				Character of Work	<b>Federal</b>	State	Other	Total
					EXPAND COMMERCIAL				
1	LARAMIE				TERMINAL, PH II	0	960	640	1,600
					REHABILITATE COMMERCIAL				
1	LARAMIE				APRON, PH III	1,800	72	48	1,920
1	LARAMIE				ACQUIRE SRE	0	630	70	700
			EV T	OTAL.		4 000	4.000	750	4.000

FY TOTAL: 1,662 758

**Transportation Projects** 

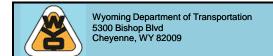
Fiscal Year 2021

<b>Trans Comm</b>						Begin	End				Cost	\$1000	
Dist	Project		General Location	Detail Location	LRS ID	RM	RM	Length	Character of Work	Federal	State	Other	Total
2	STP 0.00	0105014	MCFADDEN TO ROCK RIVER	ALBANY COUNTY SECTION/WY 13	105	0.00	8.04	8.04	PAVEMENT REHABILITATION	3,091	325	0	3,416
2	SCP-TC 0.00	0109026	BOSLER TO WHEATLAND	WY 34	109	0.00	9.70	9.70	PAVEMENT REHABILITATION	0	4,231	0	4,231
2	NHPPI-PM 310.00	1805175	LARAMIE	CURTIS STREET-THIRD STREET	80	310.00	313.80	3.80	PAVEMENT REHABILITATION	1,803	141	0	1,944
2	NHPPI 282.65	1805177	RAWLINS TO LARAMIE	QUEALY DOME WEST	80	282.65	291.46	8.81	PAVEMENT REHABILITATION	7,525	587	0	8,112
2	NHPP 327.37	N232067		3RD STREET/CURTIS STREET- BOSWELL DRIVE	23	327.37	400.80	73.43	PAVEMENT REHABILITATION	4,355	458	0	4,813
						FY T	TOTAL:	103.78		16,774	5,742	0	22,516

**Aeronautics Projects** 

Fiscal Year 2021

Aero Comm								Cost	\$1000	
Dist	Location					Character of Work	Federal	State	Other	Total
						CONDUCT PLANNING STUDY,				
1	LARAMIE					MASTER PLAN	440	18	12	469
1	LARAMIE					REPLACE SRE	0	270	30	300
1	LARAMIE				•	EXPAND ARFF BUILDING	560	22	15	597
	•	 	FY	OTAL:	·		1,000	310	57	1,367



### **Albany County**

**Transportation Projects** 

Fiscal Year 2022

Trans Comm						Begin	End				Cost	\$1000	
Dist	Project		General Location	Detail Location	LRS ID	RM	RM	Length	Character of Work	Federal	State	Other	Total
2	NHPPI 324.01	1805179	LARAMIE TO CHEYENNE	* VEDAUWOO WEST	80	324.01	330.24	6.23	PAVEMENT REHABILITATION	5,243	409	0	5,652
2	SCP-TC 3.45	P261034	LARAMIE TO WOODS LANDING	LAKE HATTIE SEC/WY 230	26	3.45	11.50	8.05	PAVEMENT REHABILITATION	0	3,956	0	3,956
						FY 1	ΓΟΤΑL:	14.28		5.243	4.365	0	9.608

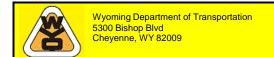
**Aeronautics Projects** 

Fiscal Year 2022

Aero Comm							Cost	\$1000	
Dist	Location				Character of Work	Federal	State	Other	Total
					EXTEND TAXIWAY D TO RW 3,				
1	LARAMIE				DESIGN AND EA	300	12	8	320
					SEAL COAT AND MARK AIRSIDE				
1	LARAMIE				PAVEMENTS	0	700	78	778
1	LARAMIE				ACQUIRE ARFF VEHICLE	700	28	19	747
			FY 1	OTAL:		1,000	740	104	1,844

**Transportation Projects** 

Trans Comm						Begin	End				Cost	\$1000	
Dist	Project		General Location	Detail Location	LRS ID	RM	RM	Length	Character of Work	Federal	State	Other	Total
				CURTIS STREET INTERCHANGE/I-									
2	NHPPI-BR 310.45	1805171	LARAMIE	80	80	310.45	310.45	0.00	BRIDGE REPLACEMENT	6,775	529	0	7,304
·						FY T	TOTAL:	0.00		6 775	529	0	7 304



Albany County Fiscal Year 2022

### **Transportation Projects**

Trans Com	n					Begin	End				Cost	\$1000	
Dist	Project		General Location	Detail Location	LRS ID	RM	RM	Length	Character of Work	Federal	State	Other	Total
				BILL NYE/BOULDER AVE TO 15TH CORTHELL AVE/WHITMAN TO BILL									
2	STPU-LA 0.00	4206001	LARAMIE	NYE AVE	4206	0.00	0.00	0.00	NEW CONSTRUCTION	20	0	2	22

FY TOTAL: 0.00 20 0 2 22



Big Horn County Fiscal Year 2018

### **Transportation Projects**

Trans Comm						Begin	End				Cost	\$1000	
Dist	Project		General Location	Detail Location	LRS ID	RM	RM	Length	Character of Work	Federal	State	Other	Total
				SHOSHONE AVE FROM MAIN ST									
				TO 10TH ST SIDEWALK□									
5	CD 0.00	CD15009	LOVELL	LPA-TOWN OF LOVELL	NA	0.00	0.00	0.00	COMMUNITY DEVELOPMENT	185	0	46	231
				VARIOUS LOCATIONS									
5	CD 0.00	CD17511	BURLINGTON	LPA - TOWN OF BURLINGTON	10424	100.11	100.30	0.19	COMMUNITY DEVELOPMENT	72	0	18	90
				* COUNTY ROAD 249/RAIRDEN									
5	RHC-P 0.00	CN09064	BIG HORN COUNTY	LANE 090851S	5191	1.97	1.97	0.00	RAILROAD	226	0	25	251
5	SCP-TC 14.80	0201017	MANDERSON TO HYATTVILLE	HYATTVILLE WEST	201	14.80	19.20	4.40	PAVEMENT REHABILITATION	0	2,226	0	2,226
				MANDERSON-HYATTVILLE/WY 31									
				STRUCTURE EAST OF									
5	SCP 0.00	0201019	MANDERSON TO HYATTVILLE	MANDERSON	201	5.49	5.49	0.00	DRAINAGE REPAIR	0	105	0	105
5	SCP-TC 100.06	0202049	LOVELL TO EMBLEM	LOVELL SOUTHWEST PHASE 2	202	100.06	105.26	5.20	PAVEMENT REHABILITATION	0	3,103	0	3,103
5	STP-RF 100.00	0202053	LOVELL TO EMBLEM	LOVELL CANAL SECTION	202	100.00	112.72	12.72	FENCING	348	37	0	385
5	RHC 55.5825	P351031	BIG HORN COUNTY	* US 14A 091517A	35	55.53	55.53	0.00	RAILROAD	41	0	41	82
	FY TOTAL: 22.51 8										5,471	130	6,473

**Transit Projects** 

Trans Comm						Funding			Cost	\$1000	
Dist	Location	Eligible Provider				Source	Character of Work	Federal	State	Other	Total
5	LOVELL	NORTH BIG HORN SENIORS				STATE	CAPITAL/OPERATING/ADMIN/PM	0	51	28	80
5	GREYBULL	SOUTH BIG HORN SENIORS				STATE	CAPITAL/OPERATING/ADMIN/PM	0	56	34	90
		FY TOTAL:							107	63	170

**Aeronautics Projects** 

Aero Comm							Cost	\$1000	
Dist	Location				Character of Work	Federal	State	Other	Total
4	GREYBULL				EXPAND SRE BUILDING	225	15	10	250
			FY 1	OTAL:		225	15	10	250



### **Big Horn County**

**Transportation Projects** 

Fiscal Year 2019

Trans Comm						Begin	End				Cost	\$1000	
Dist	Project		General Location	Detail Location	LRS ID	RM	RM	Length	Character of Work	Federal	State	Other	Total
5	STP 107.02	0200029	BASIN TO BURLINGTON	OTTO EAST	200	107.02	112.00	4.98	PAVEMENT REHABILITATION	1,375	144	0	1,519
5	NHPP 230.00	N345108	GREYBULL TO LOVELL	LOVELL SOUTH	34	230.00	235.42	5.42	PAVEMENT REHABILITATION	2,342	246	0	2,588
5	SCP-TC 15.08	N371037	SHELL TO BURGESS JUNCTION	SHELL EAST	37	15.08	19.63	4.55	PAVEMENT REHABILITATION	0	2,245	0	2,245
						E)/ 7	T - 1	44.05		0.747	0.005		0.050

**FY TOTAL: 14.95** 3,717 2,635 6,352

**Aeronautics Projects** 

Fiscal Year 2019

Aero Comm										Cost	\$1000	
Dist	Location							Character of Work	Federal	State	Other	Total
								SEAL COAT AND MARK AIRSIDE				
4	COWLEY							PAVEMENTS	0	167	19	186
								SEAL COAT AND MARK AIRSIDE				
4	GREYBULL							PAVEMENTS	0	410	46	455
	FY TOTAL:									577	64	641

**Transportation Projects** 

**Aeronautics Projects** 

Fiscal Year 2020

Trans Com	n					Begin	End				Cost	\$1000	
Dist	Project		General Location	Detail Location	LRS ID	RM	RM	Length	Character of Work	Federal	State	Other	Total
5	STP 19.20	0201018	MANDERSON TO HYATTVILLE	ALKALI CREEK SECTION	201	19.20	22.09	2.89	PAVEMENT REHABILITATION	1,208	127	0	1,335
				US 16 & 20 BETWEEN									
5	NHPP-GM 185.62	B145005	MANDERSON TO BASIN	MANDERSON AND BASIN	34	185.62	194.79	9.17	GRADING	1,357	143	0	1,500
					FY TOTAL: 12.06						270	0	2,835

**FY TOTAL: 12.06** 

Aero Comm								Cost	\$1000	
Dist	Location					Character of Work	Federal	State	Other	Total
4	COWLEY					CONSTRUCT WILDLIFE FENCE	750	50	33	833
•	•	•		FY 1	OTAL:		750	50	33	833



### **Big Horn County**

**Transportation Projects** 

Fiscal Year 2021

<b>Trans Comm</b>						Begin	End				Cost	\$1000	
Dist	Project		General Location	Detail Location	LRS ID	RM	RM	Length	Character of Work	Federal	State	Other	Total
5	NHPP 83.33	N312014	CODY TO GREYBULL	EMBLEM SECTION	31	83.33	93.35	10.02	PAVEMENT REHABILITATION	3,235	340	0	3,575
5	NHPP 242.94	N345110	COWLEY TO DEAVER	* WEST COWLEY	34	242.94	249.42	6.48	PAVEMENT REHABILITATION	2,986	314	0	3,300
5	STP 38.00	P292003	BYRON	EAST MAIN STREET	29	38.00	39.40	1.40	PAVEMENT REHABILITATION	1,870	197	0	2,067
5	STP-E 38.00	P292004	BYRON	NORTH CLOUD PEAK STREET	29	38.00	39.40	1.40	COMMUNITY DEVELOPMENT	400	0	99	499
•		•	•	•									

FY TOTAL: 19.30

8,491 851 99 9,441

**Aeronautics Projects** 

Fiscal Year 2021

Aero Comm										Cost	\$1000	
Dist	Location							Character of Work	Federal	State	Other	Total
								REHABILITATE R/W 7/25 AND T/W				
4	GREYBULL							B, DESIGN	0	96	24	120
4	GREYBULL							RELOCATE HANGAR TAXILANE	450	30	20	500
FY TOTAL:									450	126	44	620

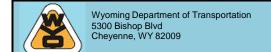
**Transportation Projects** 

Fiscal Year 2022

Trans Comm						Begin	End				Cost	\$1000	
Dist	Project		General Location	Detail Location	LRS ID	RM	RM	Length	Character of Work	Federal	State	Other	Total
5	NHPP 93.35	N312015	EMBLEM TO GREYBULL	* DRY CREEK	31	93.35	100.75	7.40	PAVEMENT REHABILITATION	4,216	443	0	4,659
5	NHPP 230.00	N345107	GREYBULL TO LOVELL	US 310/WY 789	34	230.00	233.00	3.00	GRADING	1,017	107	0	1,124
5	STP 70.72	P351030	LOVELL TO BURGESS JUNCTION	MEDICINE WHEEL	35	70.72	80.45	9.73	PAVEMENT REHABILITATION	3,603	379	0	3,982
•	•	•	•	•	-	FY 1	OTAL:	20.13	•	8.836	929	0	9.765

**Aeronautics Projects** 

Aero Comm							Cost	\$1000	
Dist	Location				Character of Work	Federal	State	Other	Total
4	GREYBULL				REHABILITATE R/W 7/25 & T/W B	0	1,061	265	1,326
·-			FY 1	OTAL:		0	1,061	265	1,326



# **Big Horn County**

**Transportation Projects** 

Trans Comm						Begin	End				Cost	\$1000	
Dist	Project		General Location	Detail Location	LRS ID	RM	RM	Length	Character of Work	Federal	State	Other	Total
5	NHPP 249.42	N345109	DEAVER TO MONTANA	* MONTANA STATE LINE/FRANNIE	34	249.42	257.03	7.61	PAVEMENT REHABILITATION	3,620	380	0	4,000
5	STP 34.28	P292005	GARLAND TO BYRON	* SIDON CANAL	29	34.28	38.28	4.00	PAVEMENT REHABILITATION	2,262	238	0	2,500
•	•	-	•	•	•	FY 1	OTAL:	11.61	•	5.882	618	0	6.500



Campbell Fiscal Year 2018

**Transportation Projects** 

<b>Trans Comm</b>						Begin	End				Cost	\$1000	
Dist	Project		General Location	Detail Location	LRS ID	RM	RM	Length	Character of Work	Federal	State	Other	Total
4	STP 5.50	5349001		GILLETTE-MONTANA STATE LINE; COUNTY ROAD 38N NORTHERN EXTENSION; PHASE I	4622	5.50	9.80	4.30	NEW CONSTRUCTION	14,875	0	1,563	16,438
4	CD 111.28	CD17409	GILLETTE	GILLETTE; S DALBEY PARK PATHWAY; WY 59 LPA - CITY OF GILLETTE	43	111.28	111.28	0.00	COMMUNITY DEVELOPMENT	275	0	69	344

FY TOTAL: 4.30 15,150 0 1,632 16,782

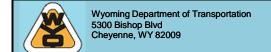
### **Transit Projects**

Trans Comm					Funding			Cost	\$1000	
Dist	Location	Eligible Provider			Source	Character of Work	Federal	State	Other	Total
4	GILLETTE	CAMPBELL COUNTY SENIORS			5311	CAPITAL/OPERATING/ADMIN/PM	174	0	109	283
4	GILLETTE	CAMPBELL COUNTY SENIORS			5310	VEHICLE PURCHASE-STATEWIDE	6	0	52	58
			FY TOTAL:					0	161	341

### **Aeronautics Projects**

Aero Comm							Cost	\$1000	
Dist	Location				Character of Work	Federal	State	Other	Total
5	GILLETTE				RELOCATE TAXIWAYS "D" & "B" AND CONNECT PARALLEL TAXIWAY "A" TO "E", DESIGN	500	20	13	533

FY TOTAL: 500 20 13 533



### Campbell

**Transportation Projects** 

Fiscal Year 2019

Trans Comm						Begin	End				Cost	\$1000	
Dist	Project		General Location	Detail Location	LRS ID	RM	RM	Length	Character of Work	Federal	State	Other	Total
4	STP 3.01	0300039	GILLETTE	LAKEWAY ROAD SOUTH SECTION	300	3.01	5.08	2.07	RECONSTRUCTION	10,204	1,072	0	11,276
4	STP 0.00	5349002		GILLETTE-MONTANA STATE LINE; COUNTY ROAD 38N SOUTHERN EXTENSION; PHASE II	4622	0.00	5.50	5.50	RECONSTRUCTION	9,325	0	7,772	17,097
4	STPU-GI 2.85	5349003	GILLETTE	INTERSECTION GARNER LAKE ROAD AND BOXELDER	5349	2.85	2.85	0.00	TRAFFIC SYSTEMS	498	0	52	550
4	STP-BR 4.13	B194024	TRANSPORTATION DISTRICT 4	STRUCTURE NO. FIT	5349	4.13	4.13	0.00	STRUCTURE REPAIR	905	95	0	1,000
				INTERSECTIONS OF WARLOW DRIVE AND US 14/16, US 14/16 AND NORTH 4TH; 2ND AND									
4	HSIP 0.00	N433044	GILLETTE	BROOKS	43	115.28	115.28	0.00	TRAFFIC SYSTEMS	995	105	0	1,100

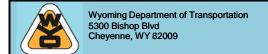
FY TOTAL: 7.57 21,927 1,272 7,824 31,023

**Aeronautics Projects** 

Fiscal Year 2019

Aero Comm							Cost	\$1000	
Dist	Location				Character of Work	Federal	State	Other	Total
5	GILLETTE				RELOCATE TAXIWAYS "D" & "B" AND CONNECT PARALLEL TAXIWAY "A" TO "E"	5,000	200	133	5,333
				OTAL.		F 000	000	400	F 000

FY TOTAL: 5,000 133 5,333



### Campbell

**Transportation Projects** 

Fiscal Year 2020

Trans Comm						Begin	End				Cost	\$1000	
Dist	Project		General Location	Detail Location	LRS ID	RM	RM	Length	Character of Work	Federal	State	Other	Total
				WILDCAT CREEK, STRUCTURE									
4	STP-BR 88.02	0302089	BUFFALO TO GILLETTE	NO. CLF	302	88.02	88.02	0.00	BRIDGE REPLACEMENT	1,658	174	0	1,832
				RAWHIDE CREEK, STRUCTURE									
4	STP-BR 96.14	0302090	BUFFALO TO GILLETTE	NO. CLH	302	96.14	96.14	0.00	BRIDGE REPLACEMENT	2,764	290	0	3,054
4	NHPP 70.99	N432055	DOUGLAS TO GILLETTE	WRIGHT SECTION	43	70.99	77.08	6.09	ADDITIONAL LANES	14,666	1,541	0	16,207
4	NHPP-RF 77.08	N432056	WRIGHT TO GILLETTE	WY 59	43	77.08	85.65	8.57	FENCING	289	30	0	319
4	STP 155.20	P433041	GILLETTE TO MONTANA	WHITETAIL CREEK SECTION	43	155.20	163.50	8.30	RECONSTRUCTION	10,916	1,147	0	12,063
•			•	•		FY 1	OTAL:	22.96	•	30,293	3,182	0	33,475

**Aeronautics Projects** 

Fiscal Year 2020

Aero Comm							Cost	\$1000	
Dist	Location				Character of Work	Federal	State	Other	Total
5	GILLETTE				MARK AIRSIDE PAVEMENTS	0	144	16	160
5	GILLETTE				ACQUIRE SRE	1,000	40	27	1,067
			FY 1	OTAL:		1,000	184	43	1,227

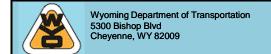
**Transportation Projects** 

Fiscal Year 2021

Trans Comm						Begin	End				Cost	\$1000	
Dist	Project		General Location	Detail Location	LRS ID	RM	RM	Length	Character of Work	Federal	State	Other	Total
4	NHPP 77.97	N432053	RENO JUNCTION TO GILLETTE	GILLETTE SOUTH	43	77.97	101.38	23.41	ADDITIONAL LANES	4,367	459	0	4,826
•	•	•	•	•	•	FY I	OTAL:	23.41	•	4.367	459	0	4.826

**Aeronautics Projects** 

Aero Comm								Cost	\$1000	
Dist	Location					Character of Work	Federal	State	Other	Total
5	GILLETTE					REPLACE ARFF EQUIPMENT	700	28	19	747
<u>,                                      </u>	•	•	-	FY 1	OTAL:		700	28	19	747



### Campbell

**Transportation Projects** 

Fiscal Year 2022

Trans Comm						Begin	End				Cost	\$1000	
Dist	Project		General Location	Detail Location	LRS ID	RM	RM	Length	Character of Work	Federal	State	Other	Total
				ROZET SECTION EAST AND									
4	NHPPI 135.43	1903102	GILLETTE TO MOORCROFT	WEST/WESTBOUND LANE	90	135.43	145.20	9.77	PAVEMENT REHABILITATION	9,934	775	0	10,709
						FY 1	OTAL:	9.77		9,934	775	0	10,709

**Transportation Projects** 

Fiscal Year 2023

Trans Comm						Begin	End				Cost	\$1000	
Dist	Project		General Location	Detail Location	LRS ID	RM	RM	Length	Character of Work	Federal	State	Other	Total
4	STP 36.00	0300048	GILLETTE TO PINE TREE JUNCTION	*	300	36.00	52.67	16.67	ADDITIONAL LANES	6,523	685	0	7,208
				ROZET EAST AND									
4	NHPPI 135.43	1903100	GILLETTE TO MOORCROFT	WEST/EASTBOUND LANE	90	135.43	145.20	9.77	PAVEMENT REHABILITATION	9,447	737	0	10,184
4	NHPPI 112.50	1903101	BUFFALO TO GILLETTE	WILDHORSE CREEK SECTION	90	112.50	118.30	5.80	PAVEMENT REHABILITATION	5,894	460	0	6,354

FY TOTAL: 32.24 21,864 1,882 0 23,746

**Transportation Projects** 

Trans Comm						Begin	End				Cost	\$1000	
Dist	Project		General Location	Detail Location	LRS ID	RM	RM	Length	Character of Work	Federal	State	Other	Total
4	NHPP 87.00	N432057	WRIGHT TO GILLETTE	WY 59	43	87.00	101.50	14.50	ADDITIONAL LANES	17,430	1,832	0	19,262
•	•	-		•	•	FY T	OTAL:	14.50	•	17,430	1,832	0	19,262



Carbon Fiscal Year 2018

**Transportation Projects** 

Trans Comm						Begin	End				Cost	\$1000	
Dist	Project		General Location	Detail Location	LRS ID	RM	RM	Length	Character of Work	Federal	State	Other	Total
				STRUCTURE NO. AVC, AVD, AVE,									
2	NHPPI-BR 0.00	B181011	TRANSPORTATION DISTRICT 1	AVF, AVG, AVH, AVI, AVJ, AVK, AVL	80	258.95	258.95	0.00	STRUCTURE REPAIR	2,249	176	0	2,425
2	NHPPI 227.50	1804260	RAWLINS TO WALCOTT JUNCTION	FORT STEELE SECTION	80	227.50	233.76	6.26	PAVEMENT REHABILITATION	9,319	727	0	10,046
2	NHPPI 275.60	1804261	ELK MOUNTAIN TO LARAMIE	COOPER COVE SECTION	80	275.60	282.65	7.05	PAVEMENT REHABILITATION	7,567	591	0	8,158
2	STP-GM 17.90	B181006	TRANSPORTATION DISTRICT 1	VARIOUS LOCATIONS	401	19.00	19.00	0.00	FENCING	356	37	0	393
2	SCP-TC 22.97	N211060	RAWLINS TO MUDDY GAP	LAMONT SECTION	21	22.97	32.99	10.02	ADDITIONAL LANES	0	6,507	0	6,507
2	SCP-TC 2.17	N211061	RAWLINS TO MUDDY GAP	RAWLINS NORTH	21	2.17	12.55	10.38	PAVEMENT REHABILITATION	0	4,451	0	4,451

FY TOTAL: 33.71 19,491 12,489 0 31,980

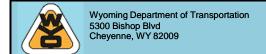
**Transit Projects** 

Trans Comm				Funding			Cost	\$1000	
Dist	Location	Eligible Provider		Source	Character of Work	Federal	State	Other	Total
2	RAWLINS	CARBON COUNTY SENIOR CENTER		STATE	CAPITAL/OPERATING/ADMIN/PM	0	40	21	61
2	BAGGS	ASSISTED CARE FACILITY		STATE	CAPITAL/OPERATING/ADMIN/PM	0	12	6	18

FY TOTAL: 0 52 27 78

**Aeronautics Projects** 

Aero Comm							Cost	\$1000	
Dist	Location				Character of Work	Federal	State	Other	Total
					SEAL COAT AND MARK AIRSIDE				
1	DIXON				PAVEMENTS	0	165	41	206
					SEAL COAT AND MARK AIRSIDE PAVEMENTS				
1	SARATOGA					0	266	66	332
					SEAL COAT AND MARK AIRSIDE				I
2	RAWLINS				PAVEMENTS	0	242	61	303
					CONDUCT PLANNING STUDY,				l
2	RAWLINS				MASTER PLAN	300	0	33	333
			FY 7	ΓΟΤΑL:		300	673	202	1,174



#### Carbon

**Transportation Projects** 

Fiscal Year 2019

Trans Comm						Begin	End				Cost	\$1000	
Dist	Project		General Location	Detail Location	LRS ID	RM	RM	Length	Character of Work	Federal	State	Other	Total
2	STP 6.00	0401037	DIXON TO ENCAMPMENT	SAVERY/WY 70 WEST SECTION	401	6.00	10.98	4.98	PAVEMENT REHABILITATION	1,918	202	0	2,120
2	STP 10.98	0401038	DIXON TO ENCAMPMENT	SAVERY/WY 70 EAST SECTION	401	10.98	16.90	5.92	PAVEMENT REHABILITATION	1,920	202	0	2,122
				COUNTY RD/SAVERY CREEK RD									
2	STP-BROS 0.40	CN06066	CARBON COUNTY	STRUCTURE FRR CN6-561S	5498	0.40	0.40	0.00	BRIDGE REPLACEMENT	946	0	99	1,045
2	NHPPI 210.98	1804258	RAWLINS TO LARAMIE	RAWLINS MARGINAL	80	210.98	216.22	5.24	PAVEMENT REHABILITATION	4,145	323	0	4,468
2	SCP-TC 20.00	P182031	CRESTON JUNCTION TO BAGGS	MUDDY CREEK SOUTH/WY 789	18	20.00	30.00	10.00	PAVEMENT REHABILITATION	0	4,041	0	4,041

FY TOTAL: 26.14 8,929 4,768 99 13,796

**Aeronautics Projects** 

Fiscal Year 2019

Aero Comm							Cost	\$1000	
Dist	Location				Character of Work	Federal	State	Other	Total
1	DIXON				CONDUCT MASTER PLAN	300	20	13	333
1	SARATOGA				ACQUIRE LAND, R/W 23 RPZ	150	10	7	167
1	SARATOGA				ACQUIRE LAND, R/W 5 RPZ	0	9	6	15
			FY 1	OTAL:		450	39	26	515

**Transportation Projects** 

Trans Comm						Begin	End				Cost	\$1000	
Dist	Project		General Location	Detail Location	LRS ID	RM	RM	Length	Character of Work	Federal	State	Other	Total
2	STP 12.29	0404014	HANNA TO ELK MOUNTAIN	WY 72 SOUTH	404	12.29	15.98	3.69	PAVEMENT REHABILITATION	1,089	114	0	1,203
2	STP 0.00	0412008	HANNA	ELMO/WY 72 NORTH	412	0.00	3.02	3.02	PAVEMENT REHABILITATION	1,072	113	0	1,185
2	SCP-TC 10.00	P182032	CRESTON JUNCTION TO BAGGS	MUDDY CREEK NORTH	18	10.00	20.00	10.00	PAVEMENT REHABILITATION	0	4,194	0	4,194
				FY TOTAL: 16.71								0	6,582



#### Carbon

**Transportation Projects** 

Fiscal Year 2021

Trans Comm						Begin	End				Cost	\$1000	
Dist	Project		General Location	Detail Location	LRS ID	RM	RM	Length	Character of Work	Federal	State	Other	Total
				* HALLECK RIDGE WEST									
2	NHPPI 245.90	1804265	RAWLINS TO LARAMIE	EASTBOUND LANE	80	245.90	245.90	0.00	PAVEMENT REHABILITATION	2,819	220	0	3,039
2	NHPPI 252.50	1804266	RAWLINS TO LARAMIE	* ELK MOUNTAIN SECTION	80	252.50	258.90	6.40	PAVEMENT REHABILITATION	2,733	213	0	2,946
2	STP 50.30	P182033	COLORADO TO BAGGS	LITTLE SNAKE RIVER NORTH	18	50.30	53.20	2.90	PAVEMENT REHABILITATION	2,544	267	0	2,811
•	•		•			FY T	TOTAL:	9.30	•	8,096	700	0	8,796

**Aeronautics Projects** 

Fiscal Year 2021

Aero Comm							Cost	\$1000	
Dist	Location				Character of Work	Federal	State	Other	Total
1	DIXON				RELOCATE FENCE	450	30	20	500
2	RAWLINS				CONSTRUCT GA TERMINAL BUILDING	750	50	33	833
			EVI	COTAL.		4 200	90	E2	4 222

FY TOTAL:

1,200

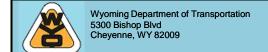
**Transportation Projects** 

Fiscal Year 2022

Trans Comm						Begin	End				Cost	\$1000	
Dist	Project		General Location	Detail Location	LRS ID	RM	RM	Length	Character of Work	Federal	State	Other	Total
2	STP 8.04	0105015	MCFADDEN TO ROCK RIVER	CARBON COUNTY SECTION/WY 13	105	8.04	17.30	9.26	PAVEMENT REHABILITATION	2,957	311	0	3,268
2	NHPPI 258.90	1804263	RAWLINS TO LARAMIE	WAGONHOUND WEST	80	258.90	267.00	8.10	PAVEMENT REHABILITATION	7,196	562	0	7,758
2	NHPPI 221.20	1804267	SINCLAIR TO WALCOTT JUNCTION	* EASTBOUND LANE	80	221.20	227.50	6.30	PAVEMENT REHABILITATION	3,167	247	0	3,414
2	NHPPI 221.20	1804268	SINCLAIR TO WALCOTT JUNCTION	* WESTBOUND LANE	80	221.20	227.50	6.30	PAVEMENT REHABILITATION	3,167	247	0	3,414
2	NHPP 0.20	N211062	RAWLINS	* 3RD STREET	21	0.20	0.20	0.00	PAVEMENT RESURFACE	1,335	140	0	1,475
2	STP 100.00	P221051	RIVERSIDE TO COLORADO	* BEAVER CREEK SECTION	22	100.00	110.13	10.13	PAVEMENT REHABILITATION	4,158	437	0	4,595

FY TOTAL: 40.09

21,980 1,944 0 23,924



#### Carbon

**Aeronautics Projects** 

Fiscal Year 2022

Aero Comm							Cost	\$1000	
Dist	Location				Character of Work	Federal	State	Other	Total
					SEAL COAT AND MARK AIRSIDE				
1	DIXON				PAVEMENTS	0	222	25	247
1	SARATOGA				EXPAND GA APRON, PH I	750	50	33	833
					SEAL COAT AND MARK AIRSIDE				
1	SARATOGA				PAVEMENT	0	299	33	332
					SEAL COAT AND MARK AIRSIDE				
2	RAWLINS				PAVEMENTS	0	279	31	310

FY TOTAL: 750 850 122 1,722

**Transportation Projects** 

Trans Comm						Begin	End				Cost	\$1000	
Dist	Project		General Location	Detail Location	LRS ID	RM	RM	Length	Character of Work	Federal	State	Other	Total
2	NHPPI 267.00	1804264	RAWLINS TO LARAMIE	ARLINGTON SECTION	80	267.00	275.60	8.60	PAVEMENT REHABILITATION	7,869	614	0	8,483
2	STP 110.13	P221052	SARATOGA TO COLORADO	* SKYLINE SECTION	22	110.13	116.90	6.77	PAVEMENT REHABILITATION	3,693	388	0	4,081
2	STP 116.90	P221053	SARATOGA TO COLORADO	* BIG CREEK SECTION	22	116.90	127.06	10.16	PAVEMENT RESURFACE	2,276	239	0	2,515
						FY 1	TOTAL:	25.53		13,838	1,241	0	15,079



Converse Fiscal Year 2018

**Transportation Projects** 

Trans Comm						Begin	End				Cost	\$1000	
Dist	Project		General Location	Detail Location	LRS ID	RM	RM	Length	Character of Work	Federal	State	Other	Total
7	RHC-P 0.00	CN13072	CONVERSE COUNTY	* COUNTY ROAD 55 094754W	5588	1.20	1.20	0.00	RAILROAD	181	0	20	201
7	RHC 0.00	CN13074	CONVERSE COUNTY	* COUNTY ROAD 55 094754W	5588	1.20	1.20	0.00	RAILROAD	51	51	0	102
7	SCP-TC 8.00	W091008	DOUGLAS	COLD SPRINGS ROAD	91	8.00	13.20	5.20	PAVEMENT REHABILITATION	0	1,335	0	1,335

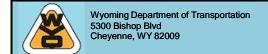
FY TOTAL: 5.20 232 1,386 20 1,638

### **Transit Projects**

Trans Comm					Funding			Cost	\$1000	
Dist	Location	Eligible Provider			Source	Character of Work	Federal	State	Other	Total
7	DOUGLAS	CONVERSE COUNTY AGING SERVICES			5311	CAPITAL/OPERATING/ADMIN/PM	108	0	54	162
				FY 1	OTAL:		108	0	54	162

**Aeronautics Projects** 

Aero Comm							Cost	\$1000	
Dist	Location				Character of Work	Federal	State	Other	Total
					SEAL COAT AND MARK AIRSIDE				
3	DOUGLAS				PAVEMENTS	0	304	76	380
			FY 7	TOTAL:		0	304	76	380



#### Converse

**Transportation Projects** 

Fiscal Year 2019

Trans Comm						Begin	End				Cost	\$1000	
Dist	Project		General Location	Detail Location	LRS ID	RM	RM	Length	Character of Work	Federal	State	Other	Total
7	RHC-P 8.72	0502021	CONVERSE COUNTY	* WY 93; OPAL 089301U	502	8.72	8.72	0.00	RAILROAD	226	0	25	251
				* COUNTY ROAD 1/IRVINE RD									
7	RHC-P 0.00	CN13073	CONVERSE COUNTY	089281K	5531	13.09	13.09	0.00	RAILROAD	226	0	25	251
7	SCP-TC 0.00	N401017	ORIN TO LOST SPRINGS	US 18/20	40	0.00	5.25	5.25	PAVEMENT REHABILITATION	0	2,818	0	2,818

FY TOTAL: 5.25 452 2,818 50 3,320

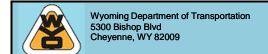
**Aeronautics Projects** 

Fiscal Year 2019

Aero Comm								Cost	\$1000	
Dist	Location					Character of Work	Federal	State	Other	Total
3	DOUGLAS					CONSTRUCT HELIPADS	600	40	27	667
	•	•	-	FY 1	OTAL:		600	40	27	667

**Transportation Projects** 

Trans Comm						Begin	End				Cost	\$1000	
Dist	Project		General Location	Detail Location	LRS ID	RM	RM	Length	Character of Work	Federal	State	Other	Total
7	STPU 0.00	B152040	CONVERSE COUNTY	BROWNFIELD ROAD/ROBIN LANE	5592	0.77	1.34	0.57	RECONSTRUCTION	1,657	0	174	1,831
				DOUGLAS NORTH/WY 59 BYPASS									
7	NHPP 0.00	N431035	DOUGLAS TO GILLETTE	STRUCTURE NO. FDB	43	0.00	2.79	2.79	ADDITIONAL LANES	5,084	534	0	5,618
						FY T	OTAL:	3.36		6.741	534	174	7.449



#### Converse

**Transportation Projects** 

Fiscal Year 2022

Trans Comm						Begin	End				Cost	\$1000	
Dist	Project		General Location	Detail Location	LRS ID	RM	RM	Length	Character of Work	Federal	State	Other	Total
				GLENROCK MARGINAL & GLENROCK									
7	NHPPI 160.01	1253116	CASPER TO DOUGLAS	NORTH; NORTHBOUND LANE	25	160.01	175.10	15.09	PAVEMENT REHABILITATION	6,703	523	0	7,226
7	NHPPI 126.70	1253117		DOUGLAS SOUTH NORTHBOUND LANE	25	126.70	134.90	8.20	PAVEMENT REHABILITATION	3,642	284	0	3,926
7	SCP-TC 13.30	W091006		COLD SPRINGS ROAD/SOUTH SECTION	91	13.30	23.10	9.80	PAVEMENT REHABILITATION	0	3,878	0	3,878

FY TOTAL: 33.09 10,345 4,685 0 15,030

**Aeronautics Projects** 

Fiscal Year 2022

Aero Comm								Cost	\$1000	
Dist	Location					Character of Work	Federal	State	Other	Total
3	DOUGLAS					REHABILITATE ACCESS ROAD	0	352	88	440
•	•	•	•	FY 1	ΤΔΙ.	•	0	352	88	440

**Transportation Projects** 

Fiscal Year 2023

Trans Comm						Begin	End				Cost	\$1000	
Dist	Project		General Location	Detail Location	LRS ID	RM	RM	Length	Character of Work	Federal	State	Other	Total
7	NHPPI 150.00	1253118	DOUGLAS TO GLENROCK	* GLENROCK SOUTH	25	150.00	160.00	10.00	PAVEMENT RESURFACE	1,796	140	0	1,936
7	NHPP 5.25	N401018	ORIN TO LOST SPRINGS	US 18/20 RM 5.25	40	5.25	17.40	12.15	PAVEMENT REHABILITATION	4,374	460	0	4,834
	•		•	•					±'				

FY TOTAL: 22.15 6,170 600 0 6,770



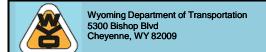
Crook Fiscal Year 2018

**Transportation Projects** 

Trans Comm						Begin	End				Cost	\$1000	
Dist	Project		General Location	Detail Location	LRS ID	RM	RM	Length	Character of Work	Federal	State	Other	Total
6	CD 99.26	CD17410	SUNDANCE	LPA - CITY OF SUNDANCE	19429	99.93	100.00	0.07	COMMUNITY DEVELOPMENT	62	0	16	78
6	CM 0.00	CM17406	CROOK COUNTY	VARIOUS COUNTY ROADS LPA - CROOK COUNTY	5620	0.00	4.00	4.00	ENVIRONMENTAL	160	0	40	200
6	HRRR 0.00	HR17403	CROOK COUNTY	VARIOUS LOCATIONS; MOSKEE RD, WARREN PEAK, PINE RIDGE, OLD SUNDANCE, MCKERN LPA - CROOK COUNTY	5681	0.00	8.00	8.00	SAFETY IMPROVEMENTS	90	0	10	100
6	HSIP 0.00	B184030	TRANSPORTATION DISTRICT 4	INTERSECTIONS: US 14 & WY 24; WY 24 & WY 110; WY 24 & WY 111 STURGIS SIGNALS	607	181.19	181.19	0.00	TRAFFIC SYSTEMS	233	24	0	257
6	STP 0.00	0602002	DEVILS TOWER	WY 110/WY 24 & DEVIL'S TOWER MONUMENT	602	0.00	0.59	0.59	RECONSTRUCTION	950	100	0	1,050
	FY TOTAL: 12.66							1,495	124	66	1,685		

**Transit Projects** 

<b>Trans Comm</b>					Funding			Cost	\$1000	
Dist	Location	Eligible Provider			Source	Character of Work	Federal	State	Other	Total
6	SUNDANCE	CROOK COUNTY SENIORS			STATE	CAPITAL/OPERATING/ADMIN/PM	0	46	21	67
6	VARIOUS	JEFFERSON LINES			5311f	INTERCITY BUS OPERATING	143	0	110	253
				FY T	OTAL ·		143	46	131	320



#### Crook

**Transportation Projects** 

Fiscal Year 2019

Trans Comm	i					Begin	End				Cost	\$1000	
Dist	Project		General Location	Detail Location	LRS ID	RM	RM	Length	Character of Work	Federal	State	Other	Total
				COUNTY ROAD 18-179									
6	STP-BROS 4.20	CN18057	CROOK COUNTY	SOUTHEAST OF MOORCROFT	5668	4.20	4.20	0.00	BRIDGE REPLACEMENT	619	65	0	684
6	NHPPI 155.10	1904138	MOORCROFT TO SUNDANCE	MOORCROFT EAST	90	155.10	160.30	5.20	PAVEMENT REHABILITATION	4,048	316	0	4,364
						FY 1	OTAL:	5.20		4,667	381	0	5,048

**Transportation Projects** 

Fiscal Year 2020

Trans Comm						Begin	End				Cost	\$1000	
Dist	Project		General Location	Detail Location	LRS ID	RM	RM	Length	Character of Work	Federal	State	Other	Total
				COUNTY ROAD 18-33A;									
6	STP-BROS 0.60	CN18058	CROOK COUNTY	NORTHEAST OF HULETT	9229	0.60	0.60	0.00	BRIDGE REPLACEMENT	771	0	81	852
						FY T	OTAL:	0.00		771	0	81	852

**Transportation Projects** 

Fiscal Year 2021

Trans Comm						Begin	End				Cost	\$1000	
Dist	Project		General Location	Detail Location	LRS ID	RM	RM	Length	Character of Work	Federal	State	Other	Total
6	SCP-TC 186.10	0607036	DEVILS TOWER TO SUNDANCE	US 14	607	186.10	194.50	8.40	PAVEMENT REHABILITATION	0	2,703	0	2,703
				WIND CREEK SECTION									
6	NHPPI 160.30	1904140	MOORCROFT TO SUNDANCE	WESTBOUND LANE	90	160.30	168.50	8.20	PAVEMENT REHABILITATION	3,548	277	0	3,825
						FY T	TOTAL:	16.60		3,548	2,980	0	6,528

**Transportation Projects** 

Trans Comm						Begin	End				Cost	\$1000	
Dist	Project		General Location	Detail Location	LRS ID	RM	RM	Length	Character of Work	Federal	State	Other	Total
				WIND CREEK									
6	NHPPI 160.30	1904141	MOORCROFT TO SUNDANCE	SECTION/EASTBOUND LANE	90	160.30	168.50	8.20	PAVEMENT REHABILITATION	3,953	309	0	4,262
						FY T	OTAL:	8.20		3,953	309	0	4,262



Fremont Fiscal Year 2018

### **Transportation Projects**

<b>Trans Comm</b>						Begin	End				Cost	\$1000	
Dist	Project		General Location	Detail Location	LRS ID	RM	RM	Length	Character of Work	Federal	State	Other	Total
7	HRRR 0.00	CN10107	WIND RIVER INDIAN RESERVATION	LPA - EASTERN SHOSHONE TRIBE & NORTHERN ARAPAHO TRIBE OF THE WIND RIVER INDIAN RESERVATION□ IRR 5, 8, 12, 16, 19, 21, 25, 27, 33, 38, 40, 46, 49, 4004, 8005, 9003	NA	0.00	0.00	0.00	SAFETY IMPROVEMENTS	100	0	11	111
7	HRRR 0.00	CN10108	WIND RIVER INDIAN RESERVATION	LPA - EASTERN SHOSHONE TRIBE & NORTHERN ARAPAHO TRIBE OF THE WIND RIVER INDIAN RESERVATION	NA	0.00	0.00	0.00	GUARDRAIL	13	0	1	14
7	IRP 0.00	CN10100	MONETA TO LYSITE	MONETA AT US 20/26 TO LYSITE	5754	0.00	8.51		RECONSTRUCTION	0	901	901	1,802
7	STP 0.01		ETHETE	ETHETE SOUTH	703	0.01	6.56		RECONSTRUCTION	15,685	1,648	0	17,333
7	STP-E 3.38	0703011	ETHETE	ETHETE SOUTH	703	3.38	6.56		COMMUNITY DEVELOPMENT	347	0	206	553
7	STP 1.04	0710027	RIVERTON	GAS HILLS ROAD	710	1.04	6.71		PAVEMENT REHABILITATION	884	93	0	977
	STP 7.65		ETHETE TO KINNEAR	NORTH OF ETHETE WY 132; RM 7.65	703	7.65	7.65		DRAINAGE REPAIR	375	39	0	414
7	STP 0.30	DR51730	LANDER TO ETHETE	WY 132; RM 0.30	703	0.30	0.30	0.00	DRAINAGE REPAIR	212	22	0	234
7	STP 62.18	DR51739	FARSON TO LANDER	SOUTH OF LANDER; JOHNNY LEE CORNER US 14; RM 62.18	14	62.18	62.18	0.00	SLIDE REPAIR	392	41	0	433
7	STP 53.75	DR51740	FARSON TO LANDER	SOUTH OF LANDER; BACKSLOPES SLIDE US 14; RM 53.7	14	53.75	53.85	0.10	SLIDE REPAIR	366	38	0	404
7	STP 58.60	DR51741	FARSON TO LANDER	WY 28; RM 58.60 WOODEN BIN WALL	14	58.60	58.60	0.00	DRAINAGE REPAIR	149	16	0	165
	STP 2.04		SINKS CANYON	SOUTH OF LANDER; CONCRETE VAULT SLIDE; WY 131; RM 2.04	701	2.04			SLIDE REPAIR	138	15	0	153
	STP 55.45		FARSON TO LANDER		14	55.45	55.45	0.00	SLIDE REPAIR	315	33	0	348
5	NHPP 121.18	N203072	RIVERTON TO SHOSHONI	US 26/287 & WY 789	20				PAVEMENT REHABILITATION	543	57	0	600
7	NHPP-GM 0.00	B185002	RIVERTON	RIVERTON MAIN STREET/US 26	30	131.20	133.25	2.05	ADA IMPROVEMENTS	905	95	0	1,000
7	OD 50 40	0047540	DUDOIO	STREET LIGHTING WITHIN TOWN LIMITS OF DUBOIS		50.40	F0 70	0.05	COMMUNITY DEVEL ORMENT	450	_	07	407
	CD 53.42	CD17512		LPA - TOWN OF DUBOIS	30	53.42			COMMUNITY DEVELOPMENT	150	0	37	187
7	NHPP 103.16	DR51724	HUDSON TO RIVERTON		20	103.16	103.16	0.00	DRAINAGE REPAIR	21	2	0	23



Fremont Fiscal Year 2018

### **Transportation Projects**

<b>Trans Comm</b>						Begin	End				Cost	\$1000	
Dist	Project		General Location	Detail Location	LRS ID	RM	RM	Length	Character of Work	Federal	State	Other	Total
				TOWN OF HUDSON									
7	NHPP 90.83	DR51726	HUDSON	WY 789; RM 90.83	20	90.83	90.83	0.00	DRAINAGE REPAIR	169	18	0	187
			FORT WASHAKIE TO DIVERSION	NORTH OF FORT WASHAKIE									i l
7	NHPP 16.17	DR51728	DAM	US 287; RM 16.17	15	16.17	16.17	0.00	DRAINAGE REPAIR	125	13	0	138
				NORTH OF RIVERTON									
7	NHPP 104.36	DR51732	HUDSON TO RIVERTON	WY 789; RM 104.36	20	104.36	104.36	0.00	DRAINAGE REPAIR	362	38	0	400
				NORTH OF LANDER; RIFLE RANGE									1
				SLIDE									i
7	NHPP 84.58	DR51742	LANDER TO RIVERTON	WY 789; RM 84.58	20	84.58	84.58	0.00	SLIDE REPAIR	202	21	0	223
7	NHPP 99.04	N342050	SHOSHONI	TOWN OF SHOSHONI/US 20	34	99.04	100.47	1.43	PAVEMENT REHABILITATION	181	19	0	200
				JEFFERSON STREET AND EAST									l
7	STPU-LN 0.00	B185001	LANDER	MAIN STREET	20	80.21	80.51	0.30	RECONSTRUCTION	1,200	0	126	1,326
7	ARSCT 80.21	B185A01	LANDER	JEFFERSON STREET	20	80.21	80.51	0.30	UTILITY	0	0	492	492

FY TOTAL: 37.56 22,834 3,109 1,774 27,717

### **Transit Projects**

Trans Comm				Funding			Cost	\$1000	
Dist	Location	Eligible Provider		Source	Character of Work	Federal	State	Other	Total
7	LANDER	CHILD DEVELOPMENT		STATE	CAPITAL/OPERATING/ADMIN/PM	0	60	30	90
7	RIVERTON	RIVERTON SENIOR CENTER		5311	CAPITAL/OPERATING/ADMIN/PM	100	0	58	157
7	DUBOIS	HIGH COUNTRY SENIORS		STATE	CAPITAL/OPERATING/ADMIN/PM	0	25	13	38
7	LANDER	LANDER SENIOR CENTER		5311	CAPITAL/OPERATING/ADMIN/PM	101	0	58	160
7	RIVERTON	WIND RIVER TRANSIT AUTHORITY - WRTA		5311	CAPITAL/OPERATING/ADMIN/PM	600	0	307	907
7	SHOSHONI	SHOSHONI SENIOR CENTER		STATE	CAPITAL/OPERATING/ADMIN/PM	0	4	2	6
7	VARIOUS	BLACK HILLS STAGE LINES		5311f	INTERCITY BUS OPERATING	511	0	392	903

FY TOTAL: 1,312 89 862 2,262

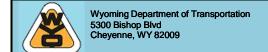


Fremont Fiscal Year 2018

### **Aeronautics Projects**

Aero Comm								Cost	\$1000	
Dist	Location					Character of Work	Federal	State	Other	Total
3	RIVERTON					REHABILITATE S GA APRON PH I	780	52	35	867
3	DUBOIS					CONSTRUCT SRE BUILDING	0	135	15	150
		•	•		•	•				

FY TOTAL: 780 187 50 1,017



#### Fremont

**Transportation Projects** 

Fiscal Year 2019

Trans Comm						Begin	End				Cost	\$1000	
Dist	Project		General Location	Detail Location	LRS ID	RM	RM	Length	Character of Work	Federal	State	Other	Total
7	STP 17.25	0708028	RIVERTON TO SAND DRAW	BEAVER RIM	708	17.25	24.15	6.90	PAVEMENT REHABILITATION	4,999	525	0	5,524
7	NHPP 79.11	N202069	MUDDY GAP TO LANDER	LANDER SOUTH	20	79.11	80.16	1.05	SAFETY IMPROVEMENTS	917	96	0	1,013
7	NHPP 90.60	N203069	HUDSON TO RIVERTON	HUDSON NORTH	20	90.60	97.75	7.15	ADDITIONAL LANES	5,721	601	0	6,322
7	STP 133.19	N302053	RIVERTON	MAIN STREET	30	133.19	133.71	0.52	PAVEMENT REHABILITATION	406	43	0	449
7	STP-GM 41.00	P142051	FARSON TO LANDER	US 287/WY 789, WY 28	14	41.00	41.00	0.00	ITS	529	56	0	585

**FY TOTAL: 15.62** 12,572 1,321 0 13,893

**Aeronautics Projects** 

Fiscal Year 2019

Aero Comm							Cost	\$1000	
Dist	Location				Character of Work	Federal	State	Other	Total
3	LANDER				SEAL COAT AND MARK AIRSIDE PAVEMENTS	0	90	10	100
3	RIVERTON				SEAL COAT AND MARK AIRSIDE PAVEMENT	0	774	86	860
3	RIVERTON				REHABILITATE S GA APRON, PH II	1,000	40	27	1,067
			FY 1	OTAL:		1,000	904	123	2,027

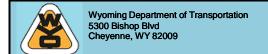
**FY TOTAL:** 1,000 123

**Transportation Projects** 

Fiscal Year 2020

Trans Comm						Begin	End				Cost	\$1000	
Dist	Project		General Location	Detail Location	LRS ID	RM	RM	Length	Character of Work	Federal	State	Other	Total
5	NHPP 47.22	N202072	MUDDY GAP TO LANDER	* BEAVER RIM	20	47.22	54.43	7.21	PAVEMENT REHABILITATION	4,692	493	0	5,185
7	NHPP 56.40	N302054	DUBOIS TO DIVERSION DAM	US 26/287	30	56.40	67.25	10.85	PAVEMENT REHABILITATION	6,108	642	0	6,750
				MAJOR STREET AND MAIN									
7	NHPP 132.20	N303057	RIVERTON	STREET	30	132.20	132.20	0.00	MODIFY INTERSECTION	860	90	0	950
					FY TOTAL: 18.06					11,660	1,225	0	12,885

Page 26 of 100



#### Fremont

**Aeronautics Projects** 

Fiscal Year 2020

Aero Comm							Cost	\$1000	
Dist	Location				Character of Work	Federal	State	Other	Total
3	DUBOIS				EXPAND GA APRON	300	0	33	333
					REHABILITATE TAXIWAY A,				
3	RIVERTON			OTAL.	DESIGN	167	7	4	178

FY TOTAL:

7 38 511

**Transportation Projects** 

Fiscal Year 2021

Trans Comm						Begin	End				Cost	\$1000	
Dist	Project		General Location	Detail Location	LRS ID	RM	RM	Length	Character of Work	Federal	State	Other	Total
				LANDER STREETS AND									
7	NHPP 0.00	N151027	LANDER TO FORT WASHAKIE	LANDER-FT WASHAKIE	15	10.00	24.17	14.17	PAVEMENT REHABILITATION	8,891	934	0	9,825
7	NHPP 64.27	N202070	MUDDY GAP TO LANDER	US 287/WY 789	20	64.27	74.21	9.94	PAVEMENT REHABILITATION	4,166	438	0	4,604
7	NHPP 40.68	N302055	MORAN JUNCTION TO DUBOIS	MABEL'S HILL	30	40.68	45.66	4.98	PAVEMENT REHABILITATION	2,740	288	0	3,028
						FY 1	OTAL:	29.09		15,797	1,660	0	17,457

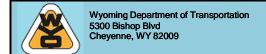
**Aeronautics Projects** 

Fiscal Year 2021

Aero Comm							Cost	\$1000	
Dist	Location				Character of Work	Federal	State	Other	Total
					CONDUCT PLANNING STUDY,				
3	DUBOIS				MASTER PLAN	150	10	7	167
					RELOCATE TAXIWAY A (RUNWAY				
3	LANDER				3 END), DESIGN	300	20	13	333
3	RIVERTON				REHABILITATE TAXIWAY A	1,840	74	49	1,963

**FY TOTAL:** 

2,290 104 69 2,463



#### Fremont

**Transportation Projects** 

Fiscal Year 2022

Trans Comm						Begin	End				Cost	\$1000	
Dist	Project		General Location	Detail Location	LRS ID	RM	RM	Length	Character of Work	Federal	State	Other	Total
5	NHPP 100.47	N342051	SHOSHONI TO THERMOPOLIS	* BADWATER SECTION	34	100.47	108.80	8.33	PAVEMENT REHABILITATION	5,520	580	0	6,100
7	STP 24.15	0708029	RIVERTON TO SAND DRAW	BEAVER RIM SOUTH	708	24.15	34.59	10.44	PAVEMENT REHABILITATION	2,180	229	0	2,409
7	NHPP 2.00	N151028	LANDER TO FORT WASHAKIE	US 287	15	2.00	6.00	4.00	GRADING	1,220	128	0	1,348
7	NHPP 72.07	N302056	DUBOIS TO DIVERSION DAM	CROWHEART SECTION	30	72.07	85.03	12.96	PAVEMENT REHABILITATION	4,366	459	0	4,825
7	NHPP 75.00	N342047	WALTMAN TO SHOSHONI	WALTMAN-SHOSHONI	34	75.00	99.53	24.53	ADDITIONAL LANES	4,068	427	0	4,495

FY TOTAL: 60.26 17,354 1,823 0 19,177

**Aeronautics Projects** 

Fiscal Year 2022

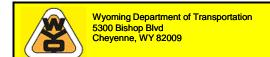
Aero Comm							Cost	\$1000	
Dist	Location				Character of Work	Federal	State	Other	Total
					CONDUCT PLANNING STUDY,				
3	RIVERTON				MASTER PLAN	400	16	11	427
					RELOCATE TAXIWAY A (RUNWAY				
3	LANDER				3 END), PH I	2,800	187	124	3,111
3	RIVERTON				ACQUIRE SRE	0	495	55	550
			 FY 1	OTAL:		3,200	698	190	4,088

**Transportation Projects** 

Fiscal Year 2023

Trans Comm						Begin	End				Cost	\$1000	
Dist	Project		General Location	Detail Location	LRS ID	RM	RM	Length	Character of Work	Federal	State	Other	Total
7	NHPP 74.21	N202073	MUDDY GAP TO LANDER	* LYONS VALLEY	20	74.21	79.10	4.89	PAVEMENT REHABILITATION	2,742	288	0	3,030
			JEFFREY CITY TO SWEETWATER										
7	NHPP 23.39	N202074	STATION JUNCTION	*	20	23.39	31.50	8.11	PAVEMENT REHABILITATION	3,847	404	0	4,251
7	NHPP 92.41	N303058	DUBOIS TO DIVERSION DAM	* BULL LAKE	30	92.41	96.94	4.53	PAVEMENT REHABILITATION	2,262	238	0	2,500
7	NHPP 109.00	N342048	SHOSHONI TO THERMOPOLIS	US 20/WY 789	34	109.00	112.00	3.00	ADDITIONAL LANES	3,418	359	0	3,777
FY TOTAL: 20.53									12,269	1,289	0	13,558	

Page 28 of 100



Fremont Fiscal Year 2018

### **Transportation Projects**

	Trans Comm						Begin	End				Cost	\$1000	
	Dist	Project		General Location	Detail Location	LRS ID	RM	RM	Length	Character of Work	Federal	State	Other	Total
Ī					MAIN STREET; PLANNING									
	7	CD 0.00	CD16516	LANDER	LPA - CITY OF LANDER	NA	0.00	0.00	0.00	COMMUNITY DEVELOPMENT	20	0	5	25
								O T A I						

FY TOTAL: 0.00 20 0 5 29



Goshen Fiscal Year 2018

**Transportation Projects** 

Trans Comm						Begin	End				Cost	\$1000	
Dist	Project		General Location	Detail Location	LRS ID	RM	RM	Length	Character of Work	Federal	State	Other	Total
			TORRINGTON TO SUGAR FACTORY										
1	SCP-TC 7.00	0805156	ROAD	WEST SECTION/WY 156	805	7.00	14.28	7.28	PAVEMENT REHABILITATION	0	4,840	0	4,840
				* WY 156/MAIN STREET									
1	RHC 14.74	0805157	GOSHEN COUNTY	089227S	805	14.74	14.74	0.00	RAILROAD	73	0	8	81
				TORRINGTON; INDUSTRIAL PARK									
1	STPU-TO 0.00	4954002	TORRINGTON	AVE PHASE II	4954	0.02	0.55	0.54	PAVEMENT RESURFACE	297	0	31	328

FY TOTAL: 7.82 370 4,840 39 5,249

**Transit Projects** 

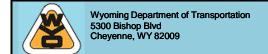
Trans Comm				Funding			Cost	\$1000	
Dist	Location	Eligible Provider		Source	Character of Work	Federal	State	Other	Total
1	TORRINGTON	GOSHEN COUNTY SENIOR FRIENDSHIP CENTE	R	5311	CAPITAL/OPERATING/ADMIN/PM	152	0	75	227
1	TORRINGTON	DIVERSIFIED SERVICES		STATE	CAPITAL/OPERATING/ADMIN/PM	0	31	15	46

FY TOTAL: 152 31 90 273

**Aeronautics Projects** 

Aero Comm							Cost	\$1000	
Dist	Location				Character of Work	Federal	State	Other	Total
					RELOCATE TAXIWAY A/B,				
1	TORRINGTON				DESIGN	0	150	17	167

FY TOTAL: 0 150 17 167



#### Goshen

**Transportation Projects** 

Fiscal Year 2019

<b>Trans Comm</b>						Begin	End				Cost	\$1000	
Dist	Project		General Location	Detail Location	LRS ID	RM	RM	Length	Character of Work	Federal	State	Other	Total
1	STP 7.00	0803140	VETERAN	VETERAN NORTH	803	7.00	14.10	7.10	PAVEMENT REHABILITATION	3,271	344	0	3,615
				HORSE CREEK STRUCTURE NO.									
1	STP-BROS 8.20	0C07086	GOSHEN COUNTY	EYB	9343	8.20	8.20	0.00	BRIDGE REPLACEMENT	673	0	71	744
1	RHC-P 82.23	N853094	GOSHEN COUNTY	* SILVER TIP 816334P	85	82.23	82.23	0.00	RAILROAD	226	0	25	251
1	RHC 82.23	N853095	GOSHEN COUNTY	* SILVER TIP 816334P	85	82.23	82.23	0.00	RAILROAD	51	0	51	102

FY TOTAL: 7.10 4,221 344 147 4,712

**Aeronautics Projects** 

Fiscal Year 2019

Aero Comm							Cost	\$1000	
Dist	Location				Character of Work	Federal	State	Other	Total
1	TORRINGTON				RELOCATE TAXIWAY A/B, PH I	1,950	130	87	2,167
			FY 1	OTAL:		1 950	130	87	2 167

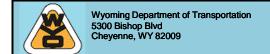
**Transportation Projects** 

Fiscal Year 2020

Trans Comm						Begin	End				Cost	\$1000	
Dist	Project		General Location	Detail Location	LRS ID	RM	RM	Length	Character of Work	Federal	State	Other	Total
1	NHPP 115.64	N853092	LINGLE TO LUSK	RAWHIDE SECTION	85	115.64	130.11	14.47	PAVEMENT REHABILITATION	5,593	588	0	6,181
•	•	-	•	•		EVI	OTAL .	11 17		5 502	500	0	6 101

**Transportation Projects** 

Trans Comm						Begin	End				Cost	\$1000	
Dist	Project		General Location	Detail Location	LRS ID	RM	RM	Length	Character of Work	Federal	State	Other	Total
1	STP 7.55	0807007	TORRINGTON	HUNT RD/EAST SECTION/WY 92	807	7.55	14.07	6.52	PAVEMENT REHABILITATION	2,034	214	0	2,248
•	•	•	•	•	•	FY T	OTAL:	6.52	•	2.034	214	0	2.248



#### Goshen

**Aeronautics Projects** 

Fiscal Year 2022

Aero Comm						Cost \$1000			
Dist	Location				Character of Work	Federal	State	Other	Total
1	TORRINGTON				RELOCATE TAXIWAY A/B, PH II	1,450	97	64	1,611
					SEAL COAT AND MARK				
1	TORRINGTON				PAVEMENTS	0	135	15	150

FY TOTAL: 1,450 232 79 1,761

**Transportation Projects** 

Fiscal Year 2023

Trans Comm						Begin	End				Cost	\$1000	
Dist	Project		General Location	Detail Location	LRS ID	RM	RM	Length	Character of Work	Federal	State	Other	Total
1	STP 14.10	0803141	VETERAN TO YODER	* VETERAN ROAD	803	14.10	23.12	9.02	PAVEMENT REHABILITATION	3,635	382	0	4,017
1	NHPP 48.63	N283012	TORRINGTON TO NEBRASKA	*	28	48.63	56.26	7.63	PAVEMENT REHABILITATION	2,895	304	0	3,199

FY TOTAL: 16.65 6,530 686 0 7,216



Fiscal Year 2018 **Hot Springs** 

#### **Transportation Projects**

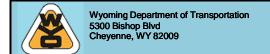
Trans Comm						Begin	End				Cost	\$1000	
Dist	Project		General Location	Detail Location	LRS ID	RM	RM	Length	Character of Work	Federal	State	Other	Total
				COUNTY ROAD 8, EAST RIVER RD									
5	HRRR 0.00	HR17504	HOT SPRINGS COUNTY	LPA - HOT SPRINGS COUNTY	6219	2.50	4.30	1.80	GUARDRAIL	100	0	11	111
5	NHPP 137.18	N343042	THERMOPOLIS TO WORLAND	US 20/789	34	137.18	137.62	0.44	SAFETY IMPROVEMENTS	597	63	0	660
						EV 1	OTAL.	2.24		607	63	44	774

FY TOTAL: 2.24

### **Transit Projects**

F	rans Comm					Funding			Cost	\$1000	
L	Dist	Location	Eligible Provider			Source	Character of Work	Federal	State	Other	Total
Ī	5	THERMOPOLIS	HOT SPRINGS SENIOR CENTER			STATE	CAPITAL/OPERATING/ADMIN/PM	0	40	20	60
_		-	•	•	->/-		•				

FY TOTAL:



### **Hot Springs**

**Transportation Projects** 

Fiscal Year 2019

<b>Trans Comm</b>						Begin	End				Cost	\$1000	
Dist	Project		General Location	Detail Location	LRS ID	RM	RM	Length	Character of Work	Federal	State	Other	Total
5	SCP-TC 139.80	N343032	THERMOPOLIS TO WORLAND	LUCERNE NORTH	34	139.80	146.60	6.80	PAVEMENT REHABILITATION	0	2,154	0	2,154
•	•		•	•		FY I	ΤΔΙ.	6.80	•	0	2 154	0	2 154

**Aeronautics Projects** 

Fiscal Year 2019

Aero Comm							Cost	\$1000	
Dist	Location				Character of Work	Federal	State	Other	Total
					SEAL COAT AND MARK AIRSIDE				
4	THERMOPOLIS				PAVMENTS	0	215	24	239
					SEAL COAT AND MARK				
4	THERMOPOLIS				LANDSIDE PAVEMENTS	0	40	4	44
-							055		200

FY TOTAL: 0 255 28 283

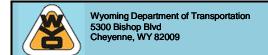
**Transportation Projects** 

Fiscal Year 2020

Trans Comm						Begin	End				Cost	\$1000	
Dist	Project		General Location	Detail Location	LRS ID	RM	RM	Length	Character of Work	Federal	State	Other	Total
5	NHPP-GM 113.00	N343038	SHOSHONI TO THERMOPOLIS	WIND RIVER CANYON	34	113.00	128.00	15.00	SLIDE REPAIR	3,059	322	0	3,381
5	NHPP 128.32	N343044	THERMOPOLIS	US 20/WY 789	34	128.32	133.40	5.08	PAVEMENT REHABILITATION	2,217	233	0	2,450
						FY 1	OTAL:	20.08		5.276	555	0	5.831

**Aeronautics Projects** 

Aero Comm							Cost	\$1000	
Dist	Location				Character of Work	Federal	State	Other	Total
4	THERMOPOLIS				ACQUIRE SRE	450	30	20	500
			FY 1	OTAL:		450	30	20	500



### **Hot Springs**

### **Aeronautics Projects**

### Fiscal Year 2022

Aero Comr	1						Cost	\$1000	
Dist	Location				Character of Work	Federal	State	Other	Total
					CONDUCT PLANNING STUDY,				
4	THERMOPOLIS				MASTER PLAN	300	20	13	333
4	THERMOPOLIS				ACQUIRE MOWING EQUIPMENT	0	173	19	192
			EVI	OTAL:		200	102	22	E2E

FY TOTAL: 193



Johnson Fiscal Year 2018

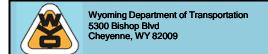
**Transportation Projects** 

Trans Comm						Begin	End				Cost	\$1000	
Dist	Project		General Location	Detail Location	LRS ID	RM	RM	Length	Character of Work	Federal	State	Other	Total
4	NHPPI 56.21	1902122	INTERSTATE 25 TO INTERSTATE 90	INTERCHANGE	90	56.21	59.17	2.96	PAVEMENT REHABILITATION	3,146	246	0	3,392
4	NHPPI 58.70	1902123	BUFFALO TO GILLETTE	BUFFALO-GILLETTE	90	58.70	69.80	11.10	PAVEMENT REHABILITATION	10,677	833	0	11,510
				VARIOUS COUNTY ROADS									
4	CM 0.00	CM17407	JOHNSON COUNTY	LPA - JOHNSON COUNTY	NA	0.00	0.00	0.00	ENVIRONMENTAL	200	0	50	250
4	STP-GM 109.00	1000018	KAYCEE TO BARNUM	WY 190	1000	109.00	109.00	0.00	DRAINAGE REPAIR	176	19	0	195
4	STP 7.42	1004009	BUFFALO TO UCROSS	US 16	1004	7.42	17.74	10.32	PAVEMENT REHABILITATION	2,045	215	0	2,260
4	IRP 0.00	CN16024	JOHNSON COUNTY	COUNTY ROAD 204; T W ROAD	6290	0.00	3.40	3.40	RECONSTRUCTION	0	2,040	3,533	5,573

FY TOTAL: 27.78 16,244 3,353 3,583 23,180

**Transit Projects** 

Trans Comm					Funding			Cost	\$1000	
Dist	Location	Eligible Provider			Source	Character of Work	Federal	State	Other	Total
4	BUFFALO	BUFFALO SENIOR CENTER			5311	CAPITAL/OPERATING/ADMIN/PM	74	21	48	143
				FY T	OTAL:		74	21	48	143



#### **Johnson**

**Transportation Projects** 

Fiscal Year 2019

Tr	ans Comm						Begin	End				Cost	\$1000	
	Dist	Project		General Location	Detail Location	LRS ID	RM	RM	Length	Character of Work	Federal	State	Other	Total
				JOHNSON COUNTY TO CAMPBELL										
	4	STP 114.85	P422008	COUNTY	DISTRICT BOUNDARY/WY 387	42	114.85	131.85	17.00	PAVEMENT REHABILITATION	7,153	752	0	7,905
						FY TOTAL: 17.00				7.153	752	0	7.905	

**Aeronautics Projects** 

Fiscal Year 2019

Aero Comm							Cost	\$1000	
Dist	Location				Character of Work	Federal	State	Other	Total
5	BUFFALO				ACQUIRE SRE 2019	300	20	13	333
			FY 7	TOTAL:		300	20	13	333

**Aeronautics Projects** 

Fiscal Year 2020

Aero Comm							Cost	\$1000	
Dist	Location				Character of Work	Federal	State	Other	Total
					SEAL COAT AND MARK AIRSIDE				
5	BUFFALO				PAVEMENTS	0	180	20	200
			FY 1	TOTAL:		0	180	20	200

**Transportation Projects** 

ſ	Trans Comm						Begin	End				Cost	\$1000	
	Dist	Project		General Location	Detail Location	LRS ID	RM	RM	Length	Character of Work	Federal	State	Other	Total
Ī					TTT SECTION/NORTH BOUND									
	4	NHPPI 244.00	0255095	CASPER TO KAYCEE	LANE STRUCTURE NO. AKA, AJV	25	244.00	253.07	9.07	PAVEMENT REHABILITATION	9,241	721	0	9,962
							EVI	COTAL:	9.07		0.241	721	0	0.062



#### Johnson

**Transportation Projects** 

Fiscal Year 2022

Trans Comm						Begin	End				Cost	\$1000	
Dist	Project		General Location	Detail Location	LRS ID	RM	RM	Length	Character of Work	Federal	State	Other	Total
4	NHF 254.00	1255112	KAYCEE TO BUFFALO	KAYCEE NORTH	25	254.00	257.00	3.00	ITS	1,533	120	0	1,653
•	•	•	•	•	•	FY 1	OTAL:	3.00	•	1,533	120	0	1,653

**Aeronautics Projects** 

Fiscal Year 2022

Aero Comm								Cost	\$1000	
Dist	Location					Character of Work	Federal	State	Other	Total
						CONSTRUCT R/W 13 TEACUP				
5	BUFFALO					AND GRADE SAFETY AREA	450	30	20	500
•	•	•		FY	OTAL:	•	450	30	20	500

**Transportation Projects** 

Fiscal Year 2023

Trans Comm						Begin	End				Cost	\$1000	
Dist	Project		General Location	Detail Location	LRS ID	RM	RM	Length	Character of Work	Federal	State	Other	Total
4	NHPPI 272.11	1255117	KAYCEE TO BUFFALO	DISTRICT BOUNDARY NORTH	25	272.11	279.79	7.68	PAVEMENT RESURFACE	4,475	349	0	4,824
				TTT SECTION SOUTHBOUND LANE									
4	NHPPI 244.00	1255118	CASPER TO KAYCEE	STRUCTURE NO. AJW, AKB	25	244.00	253.07	9.07	PAVEMENT REHABILITATION	9,994	780	0	10,774
•	•	•	•	•	-	FY 7	OTAL:	16.75		14,469	1,129	0	15,598

**Transportation Projects** 

Trans Comm						Begin	End				Cost	\$1000	
Dist	Project		General Location	Detail Location	LRS ID	RM	RM	Length	Character of Work	Federal	State	Other	Total
				CLEAR CREEK STRUCTURE									
4	STP-GM 299.17	1255109	KAYCEE TO BUFFALO	UNDER I-90	25	299.17	299.17	0.00	STRUCTURE REPAIR	543	57	0	600
·						FY 1	TOTAL:	0.00		543	57	0	600



Laramie Fiscal Year 2018

### **Transportation Projects**

<b>Trans Comm</b>						Begin	End				Cost	\$1000	
Dist	Project		General Location	Detail Location	LRS ID	RM	RM	Length	Character of Work	Federal	State	Other	Total
				BETWEEN EVANS AVENUE AND AIRPORT PARKWAY NORTH TO CHEYENNE REGIONAL AIRPORT TERMINAL									
1	CD 101.97	CD17102	CHEYENNE	LPA - CITY OF CHEYENNE	4026	101.97	101.97	0.00	COMMUNITY DEVELOPMENT	226	0	57	283
1	SSP-TO 18.98	1251169	INTERSTATE 25	NORTH CHEYENNE; CLOSURE GATE SIGNS/FLASHERS	25	18.98	18.98	0.00	SAFETY IMPROVEMENTS	0	196	0	196
1	STPU-CH 0.00	B171028	CHEYENNE	INTERSECTION PRAIRIE AVE AND FRONTIER MALL DRIVE LPA-CITY OF CHEYENNE	4059	101.52	101.52	0.00	MODIFY INTERSECTION	1,629	0	171	1,800
1	DR 8.84	DR15574	INTERSTATE 25 TO INTERSTATE 80	CHEYENNE/I-25 & I-80 INTERCHANGE STRUCTURE AAS & M-AYY-O OVERHEAD SIGN	25	8.84	8.84	0.00	TRAFFIC SYSTEMS	0	0	90	90
1	NHPPI 362.00	1806204	CHEYENNE TO PINE BLUFFS	CENTRAL AVENUE-ARCHER INTERCHANGE/WESTBOUND LANE	80	362.00	372.40	10.40	PAVEMENT REHABILITATION	6,369	497	0	6,866
1	CD 0.00	CD16103	CHEYENNE	PATH CHICAGO BURLINGTON & QUINCY RAIL TRAIL LPA - CITY OF CHEYENNE	20178	103.98	103.98	0.00	COMMUNITY DEVELOPMENT	200	0	50	250
1	STP-BR 0.94	6738001	CHEYENNE	PARSLEY BLVD/BRIDGE OVER I-80 STRUCTURE NO. AZD	6738	0.94	0.94	0.00	STRUCTURE REPAIR	154	16	0	170
1	DR 0.94	DR15281	CHEYENNE	PARSLEY BLVD/BRIDGE OVER I-80 STRUCTURE AZD	6738			0.00	STRUCTURE REPAIR	0	0	90	90

FY TOTAL: 10.40 8,578 709 458 9,745

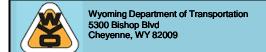


Laramie Fiscal Year 2018

## **Transit Projects**

<b>Trans Comm</b>			Funding			Cost	\$1000	
Dist	Location	Eligible Provider	Source	Character of Work	Federal	State	Other	Total
1	CHEYENNE	CHEYENNE CITY TRANSIT	STATE	OPERATING	0	112	86	199
1	CHEYENNE	CITY OF CHEYENNE	5305d	OPERATING/ADMIN	232	0	24	257
1	PINE BLUFFS	PINE BLUFFS SENIOR CENTER	STATE	CAPITAL/OPERATING/ADMIN/PM	0	13	8	21
1	CHEYENNE	WYOMING INDEPENDENT LIVING	5310	MOBILITY MANAGEMENT-URBAN	31	8	0	39
1	WYDOT	RTAP FUNDING	5311	RTAP FUNDING	34	0	0	34
1	WYDOT	STATE ADMINISTRATION	5311	ADMINISTRATION	360	0	0	360
1	WYDOT	STATEWIDE PLANNING	5305e	PLANNING PROJECTS	106	0	11	117
1	WYDOT	5310 STATEWIDE BALANCE-UNOBLIGATED	5310	VEHICLES/MOBILITY MGMT/OPER	136	0	34	170
1	WYDOT	5310 URBAN BALANCE-UNOBLIGATED	5310	VEHICLES/MOBILITY MGMT/OPER	178	0	44	222
1	WYDOT	5339 STATEWIDE BALANCE - UNOBLIGATED	5339	CAPITAL/BUS FACILITIES	2,199	0	524	2,723
1	WYDOT	5339 URBAN BALANCE-UNOBLIGATED	5339	CAPITAL/BUS FACILITIES	131	0	32	163
1	WYDOT	WYDOT STATE FUNDING	STATE	CAPITAL/OPERATING/ADMIN/PM	0	50	0	50

FY TOTAL: 3,406 183 764 4,353



#### Laramie

**Transportation Projects** 

Fiscal Year 2019

Trans Comm						Begin	End				Cost	\$1000	
Dist	Project		General Location	Detail Location	LRS ID	RM	RM	Length	Character of Work	Federal	State	Other	Total
1	STP 8.32	0211007		HORSE CREEK ROAD/SOUTH LODGEPOLE CREEK SECTION	211	8.32	17.03	8.71	PAVEMENT REHABILITATION	2,074	218	0	2,292
1	STP-BR 0.00	1104015		NORTH SECTION/WY 215 STRUCTURE NO. CRO & CRN	1104	0.00	0.00	0.00	BRIDGE REPLACEMENT	1,519	160	0	1,679
				DIVISION AVE BETWEEN COLLEGE AND WALLICK; WALLICK BETWEEN DIVISION									
1	STPU-CH 0.00	B191001	LARAMIE COUNTY	& US 85	13910	99.56	99.81	0.25	NEW CONSTRUCTION	3,829	0	402	4,231
1	SCP-TC 35.30	N852003	CHEYENNE TO TORRINGTON	GUN BARREL SOUTH	85	35.30	47.00	11.70	PAVEMENT REHABILITATION	0	4,470	0	4,470

FY TOTAL: 20.66 7,422 4,848 402 12,672


**Aeronautics Projects** 

Fiscal Year 2019

Aero Comm							Cost	\$1000	
Dist	Location				Character of Work	Federal	State	Other	Total
					RECONSTRUCT R/W 9/27,				
1	CHEYENNE				DESIGN	550	22	15	587
			FY 1	OTAL:		550	22	15	587

**Transportation Projects** 

Trans Comm						Begin	End				Cost	\$1000	
Dist	Project		General Location	Detail Location	LRS ID	RM	RM	Length	Character of Work	Federal	State	Other	Total
1	HSIP 0.00	1251170	CHEYENNE	* CHEYENNE MARGINAL	25	0.00	14.27	14.27	SAFETY IMPROVEMENTS	1,503	117	0	1,620
1	NHPPI 372.40	1806209	CHEYENNE TO PINE BLUFFS	HILLSDALE SECTION	80	372.40	382.30	9.90	PAVEMENT REHABILITATION	15,802	1,233	0	17,035
1	SCP-TC 47.00	N852004	CHEYENNE TO TORRINGTON	GUN BARREL NORTH	85	47.00	52.00	5.00	PAVEMENT REHABILITATION	0	2,386	0	2,386
1	SCP-TC 52.00	N852005	CHEYENNE TO TORRINGTON	MERIDEN	85	52.00	56.64	4.64	PAVEMENT REHABILITATION	0	2,234	0	2,234
						FY 1	OTAL:	33.81		17,305	5,970	0	23,275



#### Laramie

**Aeronautics Projects** 

Fiscal Year 2020

Aero Comm							Cost	\$1000	
Dist	Location				Character of Work	Federal	State	Other	Total
1	CHEYENNE				RECONSTRUCT R/W 9/27	15,000	600	400	16,000
			EV	TOTAL:		15 000	600	400	16 000

FY TOTAL:

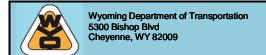
### **Transportation Projects**

Fiscal Year 2021

Trans Comm						Begin	End				Cost	\$1000	
Dist	Project		General Location	Detail Location	LRS ID	RM	RM	Length	Character of Work	Federal	State	Other	Total
1	NHPP 9.74	1180021		WARREN AVE/LINCOLNWAY-24TH STREET	180	9.74	10.27	0.53	PAVEMENT REHABILITATION	1,255	132	0	1,387
1	NHPPI-PM 11.50	1251168		RANDALL AVENUE-HORSE CREEK INTERCHANGE	25	11.50	17.00	5.50	PAVEMENT REHABILITATION	2,546	268	0	2,814
1	NHPPI 357.70	1806211		ROUNDTOP - CENTRAL AVENUE INTERCHANGE	80	357.70	362.00	4.30	PAVEMENT REHABILITATION	2,041	159	0	2,200
1	SCP-TC 0.00	W223004	CHEYENNE	TERRY RANCH RD/WY 223	223	0.00	5.69	5.69	PAVEMENT REHABILITATION	0	2,309	0	2,309
						FY 1	TOTAL:	16.02		5,842	2,868	0	8,710

**Aeronautics Projects** 

	,					-			
Aero Comm							Cost	\$1000	
Dist	Location				Character of Work	Federal	State	Other	Total
1	CHEYENNE				ACQUIRE SRE (BLOWER)	1,000	40	27	1,067
			FY T	OTAL:		1,000	40	27	1,067



#### Laramie

**Transportation Projects** 

Fiscal Year 2022

Trans Comm						Begin	End				Cost	\$1000	
Dist	Project		General Location	Detail Location	LRS ID	RM	RM	Length	Character of Work	Federal	State	Other	Total
				* CENTRAL AVENUE/PERSHING									
1	NHPP 10.10	1180024	CHEYENNE	BOULEVARD-22ND STREET	180	10.10	10.70	0.60	PAVEMENT REHABILITATION	442	47	0	489
				BURNS INTERCHANGE									
1	NHPPI 382.30	1806208	CHEYENNE TO PINE BLUFFS	STRUCTURE NO. BAA, AZZ	80	382.30	393.40	11.10	PAVEMENT REHABILITATION	8,799	687	0	9,486

FY TOTAL: 11.70 9,241 734 0 9,975

**Aeronautics Projects** 

Fiscal Year 2022

Aero Comm								Cost	\$1000	
Dist	Location					Character of Work	Federal	State	Other	Total
1	CHEYENNE					CONSTRUCT SRE BUILDING	1,000	40	27	1,067
						REHABILITATE WEST HANGAR				
1	PINE BLUFFS					APRON	600	40	27	667
						SEAL COAT AND MARK AIRSIDE				
1	PINE BLUFFS					PAVEMENTS	0	150	17	167
•	•	•	3.	FY 1	OTAL:	•	1,600	230	70	1,900

Transportation Projects

Fiscal Year 2023

Trans Comm						Begin	End				Cost	\$1000	
Dist	Project		General Location	Detail Location	LRS ID	RM	RM	Length	Character of Work	Federal	State	Other	Total
1	STP 0.00	1123001	ARCHER TO HILLSDALE	* I-80 SERVICE ROAD	1123	0.00	6.96	6.96	PAVEMENT RESURFACE	2,146	226	0	2,372
				* I-80 PARSLEY BOULEVARD									
1	STP 0.94	6738002	CHEYENNE	STRUCTURE NO. AZD	6738	0.94	0.94	0.00	BRIDGE REPLACEMENT	1,971	207	0	2,178
1	NHPPI 393.40	1806207	CHEYENNE TO PINE BLUFFS	PINE BLUFFS WEST	80	393.40	400.50	7.10	PAVEMENT REHABILITATION	6,559	512	0	7,071
				US 30/PERSHING									
1	NHPP 365.80	N561041	CHEYENNE	BOULEVARD/UPRR STRUCTURE	56	365.80	370.50	4.70	ADDITIONAL LANES	7,352	773	0	8,125

FY TOTAL: 18.76 18,028 1,718 0 19,746



Lincoln Fiscal Year 2018

### **Transportation Projects**

Trans Comm						Begin	End				Cost	\$1000	
Dist	Project		General Location	Detail Location	LRS ID	RM	RM	Length	Character of Work	Federal	State	Other	Total
3	CD 0.00	CD16311	THAYNE	THAYNE; WRIGHT STREET; VAN NOY PARKWAY□ LPA - TOWN OF THAYNE	14470	100.00	100.12	0.11	COMMUNITY DEVELOPMENT	115	0	29	144
3	CD 0.00	CD17304	AFTON	HWY 89, 3RD AVE, 5TH AVE, JEFERSON ST & 6TH AVE LPA - TOWN OF AFTON	10	84.60	84.68	0.08	COMMUNITY DEVELOPMENT	230	0	57	287
3	HRRR 0.00	HR17301	LINCOLN COUNTY	VARIOUS LOCATIONS; CLARK LANE, ALLRED, SWIFT CREEK LANE, PINE CREEK, COKEVILLE- UTAH LINE, MUDDY STRING, CEDAR CREEK, THAYNE BEDFORD, STRAWBERRY CREEK, SHUTE CREEK LPA - LINCOLN COUNTY	7450	0.00	2.03	2.03	SAFETY IMPROVEMENTS	100	0	10	110
	1111111 0.00	111(17001	ENGOLIV COCIVII	PATHWAY ALONG HWY 233	7430	0.00	2.00	2.00	OATETT IIVII TOVEIVIETOTO	100	0	10	110
3	CD 0.00	CD17306	LINCOLN COUNTY	LPA - LINCOLN COUNTY	1202	1.41	2.65	1.24	COMMUNITY DEVELOPMENT	186	0	47	233
3	SCP-TC 34.53	P112023	KEMMERER	KEMMERER STREETS/US 189	11	34.53	38.14	3.61	PAVEMENT REHABILITATION	0	1,632	0	1,632
				LABARGE/US 189									
3	STP-E 84.73	P113029	LA BARGE	TREES, SHRUBS & LIGHTING	11	84.73	85.93	1.20	COMMUNITY DEVELOPMENT	95	0	10	105
3	NHPP 108.13	N103103	THAYNE TO ALPINE	ETNA NORTH	10	108.13	117.38	9.25	ADDITIONAL LANES	13,335	1,401	0	14,736
3	NHPP 0.00	N103112	IDAHO TO AFTON	STATE LINE NORTH	10	55.00	57.00	2.00	FENCING	51	5	0	56

FY TOTAL: 19.52 14,112 3,038 153 17,303

### **Transit Projects**

Trans Comm				Funding			Cost	\$1000	
Dist	Location	Eligible Provider		Source	Character of Work	Federal	State	Other	Total
3	AFTON	STAR VALLEY SENIORS		STATE	CAPITAL/OPERATING/ADMIN/PM	0	15	8	23
3	THAYNE	THAYNE SENIOR CENTER		STATE	CAPITAL/OPERATING/ADMIN/PM	0	17	8	25
3	KEMMERER	KEMMERER SENIOR CENTER		STATE	CAPITAL/OPERATING/ADMIN/PM	0	15	7	22
3	KEMMERER	KEMMERER SENIOR CENTER		5310	VEHICLE PURCHASE-STATEWIDE	6	0	51	57

FY TOTAL: 6 47 73 126

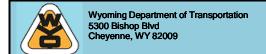


Fiscal Year 2018 Lincoln

### **Aeronautics Projects**

ſ	Aero Comm							Cost	\$1000	
	Dist	Location				Character of Work	Federal	State	Other	Total
Ī	2	KEMMERER				RELOCATE FUEL SYSTEM	450	30	20	500
				EV 1	OTAL.		450	20	20	FOO

FY TOTAL: 450



#### Lincoln

**Transportation Projects** 

Fiscal Year 2019

Trans Comm						Begin	End				Cost	\$1000	
Dist	Project		General Location	Detail Location	LRS ID	RM	RM	Length	Character of Work	Federal	State	Other	Total
3	SCP-TC 0.00	1206007	AUBURN TO AFTON	AUBURN NORTH	1206	0.00	3.38	3.38	PAVEMENT REHABILITATION	0	879	0	879
3	SCP-TC 3.38	1206008	AUBURN TO AFTON	WY 238	1206	3.38	12.08	8.70	PAVEMENT REHABILITATION	0	7,659	0	7,659
						FY T	OTAL:	12.08		0	8,538	0	8,538

**Aeronautics Projects** 

Fiscal Year 2019

Aero Comm							Cost	\$1000	
Dist	Location				Character of Work	Federal	State	Other	Total
					CONSTRUCT TAXILANE F &				
2	AFTON				EXTEND TAXILANE B	300	20	13	333
2	KEMMERER				ACQUIRE SRE	0	171	19	190
			E)/ -	- O T A I		200	404		

FY TOTAL:

0 191 32 523


**Transportation Projects** 

Fiscal Year 2020

Trans Comm						Begin	End				Cost	\$1000	
Dist	Project		General Location	Detail Location	LRS ID	RM	RM	Length	Character of Work	Federal	State	Other	Total
3	NHPP 100.28	N103102	THAYNE TO ALPINE	THAYNE NORTH	10	100.28	108.13	7.85	RECONSTRUCTION	20,467	2,151	0	22,618
3	SCP-TC 57.00	N121111	KEMMERER TO GRANGER	KEMMERER EAST	12	57.00	67.00	10.00	PAVEMENT REHABILITATION	0	5,913	0	5,913
3	STP 41.40	P113028	KEMMERER TO LA BARGE	OYSTER RIDGE	11	41.40	53.50	12.10	PAVEMENT REHABILITATION	5,023	528	0	5,551
						FV 1	ΌΤΔΙ ·	20 05		25 490	8 502	0	34 082

**Aeronautics Projects** 

Aero Comm							Cost	\$1000	
Dist	Location				Character of Work	Federal	State	Other	Total
2	KEMMERER				CONSTRUCT R/W 7/25, EA	150	10	7	167
			FY T	OTAL:		150	10	7	167



#### Lincoln

**Transportation Projects** 

Fiscal Year 2021

Trans Comm						Begin	End				Cost	\$1000	
Dist	Project		General Location	Detail Location	LRS ID	RM	RM	Length	Character of Work	Federal	State	Other	Total
3	NHPP 45.43	1217001	BORDER JUNCTION TO IDAHO	WY 89	1217	45.43	54.93	9.50	PAVEMENT REHABILITATION	4,177	439	0	4,616
3	SCP-TC 64.00	N103110	IDAHO TO SMOOT	SMOOT SOUTH	10	64.00	72.08	8.08	PAVEMENT REHABILITATION	0	3,157	0	3,157
			BORDER JUNCTION TO SAGE										
3	NHPP 9.76	N121113	JUNCTION	COKEVILLE SECTION	12	9.76	21.30	11.54	PAVEMENT REHABILITATION	8,255	868	0	9,123

FY TOTAL: 29.12 12,432 4,464 0 16,896

**Aeronautics Projects** 

Fiscal Year 2021

Aero Com	m						Cost	\$1000	
Dist	Location				Character of Work	Federal	State	Other	Total
					SEAL COAT AND MARK AIRSIDE				
2	AFTON				PAVEMENTS	150	10	7	167
			FY 1	OTAL:		150	10	7	167

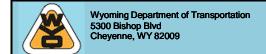
**Transportation Projects** 

Fiscal Year 2022

Trans Comm						Begin	End				Cost	\$1000	
Dist	Project		General Location	Detail Location	LRS ID	RM	RM	Length	Character of Work	Federal	State	Other	Total
3	NHPP 64.00 N	N121114	KEMMERER TO GRANGER	* OPAL WEST	12	64.00	71.00	7.00	PAVEMENT REHABILITATION	6,738	708	0	7,446
•	•		•	•		FY T	OTAL:	7 00	•	6 738	708	0	7 446

**Aeronautics Projects** 

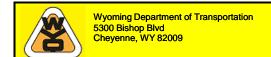
Aero Comm							Cost	\$1000	
Dist	Location				Character of Work	Federal	State	Other	Total
					REHABILITATE T/W A5 AND				
2	AFTON				RELOCATE CONNECTOR T/W	800	53	36	889
2	KEMMERER				CONSTRUCT R/W 7/25, DESIGN	300	20	13	333
			FY 7	TOTAL:		1,100	73	49	1,222



### Lincoln

**Transportation Projects** 

Trans Comm						Begin	End				Cost	\$1000	
Dist	Project		General Location	Detail Location	LRS ID	RM	RM	Length	Character of Work	Federal	State	Other	Total
3	NHPP-RF 0.00	N121112	IDAHO TO SAGE JUNCTION	US 30/WY 89	12	0.00	28.00	28.00	FENCING	1,487	156	0	1,643
•	•	<u> </u>	•	•		FY T	OTAL:	28.00	•	1.487	156	0	1.643



Lincoln Fiscal Year 2018

### **Transportation Projects**

	Trans Comm						Begin	End				Cost	\$1000	
	Dist	Project		General Location	Detail Location	LRS ID	RM	RM	Length	Character of Work	Federal	State	Other	Total
1					SCHOOL TRAVEL PLAN									
	3	CD 0.00	CD17307	STAR VALLEY RANCH	LPA - STAR VALLEY RANCH	NA	0.00	0.00	0.00	COMMUNITY DEVELOPMENT	20	0	5	25
							E)/ 7	- T A I						

FY TOTAL: 0.00 20 0 5 25



Natrona Fiscal Year 2018

**Transportation Projects** 

Trans Comm						Begin	End				Cost	\$1000	
Dist	Project		General Location	Detail Location	LRS ID	RM	RM	Length	Character of Work	Federal	State	Other	Total
7	STPU 193.38	1254156	BAR NUNN	WESTWINDS INTERCHANGE	25	193.38	194.70	1.32	NEW CONSTRUCTION	6,732	0	1,683	8,415
				SERVICE ROAD/SALT CREEK									
7	STP-PO 17.16	4123001	INTERSTATE 25	HIGHWAY HOWARD-MCMURRY	4123	17.16	18.86	1.70	PAVEMENT RESURFACE	718	75	0	793
7	NHPP 184.06	0505019	CASPER	HAT SIX ROAD	505	184.06	184.06	0.00	TRAFFIC SYSTEMS	221	23	0	244
7	SCP-TC 87.89	N212115	MUDDY GAP TO CASPER	ALCOVA SECTION	21	87.89	94.15	6.26	ADDITIONAL LANES	0	4,788	0	4,788
				MOUNTAIN ROAD/WY 251									
7	CD 3.03	CD17203	CASPER	LPA - CITY OF CASPER	1301	3.03	4.48	1.45	COMMUNITY DEVELOPMENT	375	0	94	469
7	NHPP 116.50	N212118	CASPER	POPLAR STREET/BNSF BRIDGE	21	116.50	116.82	0.32	STRUCTURE REPAIR	3,919	412	0	4,331

FY TOTAL: 11.05 11,965 5,298 1,777 19,040

**Transit Projects** 

Trans Comm			Funding			Cost	\$1000	
Dist	Location	Eligible Provider	Source	Character of Work	Federal	State	Other	Total
7	CASPER	CASPER AREA TRANSPORTATION COALITION-CATC	STATE	OPERATING	0	111	86	197
7	CASPER	TOWN OF MILLS & EVANSVILLE	STATE	OPERATING	0	110	84	194
7	CASPER	CITY OF CASPER	5339	VEHICLE PURCHASE-URBAN	132	0	33	165
7	CASPER	CITY OF CASPER	5339	MISC CAPITAL-URBAN	24	0	6	30
7	CASPER	CITY OF CASPER	5305d	OPERATING/ADMIN	198	0	21	219
7	CASPER	WYOMING INDEPENDENT LIVING	5310	OPERATING-VOUCHER PROGRAM-URBAN	87	87	0	174
7	CASPER	WYOMING INDEPENDENT LIVING	5311	ADMINISTRATION	159	0	0	159
7	CASPER	WYOMING INDEPENDENT LIVING	5310	MOBILITY MANAGEMENT - URBAN	27	7	0	34

FY TOTAL: 627 315 230 1,172

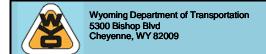


Natrona Fiscal Year 2018

### **Aeronautics Projects**

Aero Comm							Cost	\$1000	
Dist	Location				Character of Work	Federal	State	Other	Total
2	CASPER				CONDUCT ARFF TRAINING	0	54	6	60
2	CASPER				REHABILITATE TAXIWAY C	2,175	87	58	2,320

FY TOTAL: 2,175 141 64 2,380



#### Natrona

**Transportation Projects** 

Fiscal Year 2019

Trans Comm						Begin	End				Cost	\$1000	
Dist	Project		General Location	Detail Location	LRS ID	RM	RM	Length	Character of Work	Federal	State	Other	Total
7	STP-BROS 0.30	CN01064	NATRONA COUNTY	COUNTY ROAD 106	7611	0.30	0.30	0.00	BRIDGE REPLACEMENT	1,134	0	119	1,253
7	NHPPI 225.00	1254151	CASPER TO KAYCEE	DISTRICT BOUNDARY SOUTH	25	225.00	240.00	15.00	ITS	1,531	119	0	1,650
7	NHPPI 210.90	1254155	CASPER TO KAYCEE	HORSE RANCH CREEK NORTH	25	210.90	219.00	8.10	PAVEMENT REHABILITATION	7,892	616	0	8,508
7	HSIP 0.00	1254157	CASPER	CASPER MARGINAL	25	180.27	180.27	0.00	ITS	433	34	0	467
7	NHPPI 192.22	1254162	CASPER TO KAYCEE	ORMSBY SECTION	25	192.22	200.00	7.78	PAVEMENT REHABILITATION	7,682	600	0	8,282
				CY & ROBERTSON ROAD☐ POPLAR & COLLINS☐									
7	HSIP 110.95	N212120	CASPER	WYOMING BLVD & 13TH	21	110.95	110.95	0.00	TRAFFIC SYSTEMS	941	99	0	1,040

FY TOTAL: 30.88 19,613 1,468 119 21,200

**Aeronautics Projects** 

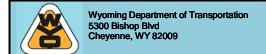
Fiscal Year 2019

	Aero Comm							Cost	\$1000	
	Dist	Location				Character of Work	Federal	State	Other	Total
Ī	2	CASPER				CONDUCT ARFF TRAINING	0	54	6	60
ſ						RECONSTRUCT/REHABILITATE				
L	2	CASPER				PARKING LOT, PH I	0	980	245	1,225
						REHABILITATE AND REPAIR				
	2	CASPER				APRON	9,375	375	250	10,000
						RECONSTRUCT/REHABILITATE				
Ĺ	2	CASPER				PARKING LOT, PH II	0	980	245	1,225
				E\/ 7	OTAL.		0.075	0 000	740	40 540

FY TOTAL: 9,375 2,389 746 12,510

**Transportation Projects** 

Trans Comm						Begin	End				Cost	\$1000	
Dist	Project		General Location	Detail Location	LRS ID	RM	RM	Length	Character of Work	Federal	State	Other	Total
7	NHPPI 185.35	1254160	CASPER	MARGINAL/WALSH DRIVE	25	185.35	186.45	1.10	BRIDGE REPLACEMENT	20,994	1,639	0	22,633
7	NHPP 72.14	N212112	MUDDY GAP TO CASPER	PATHFINDER HILL WEST	21	72.14	81.30	9.16	ADDITIONAL LANES	3,754	395	0	4,149
7	SCP-TC 21.24	N341112	CASPER TO SHOSHONI	NATRONA EAST	34	21.24	30.06	8.82	ADDITIONAL LANES	0	5,803	0	5,803
7	NHPP 50.69	N341113	WALTMAN TO SHOSHONI	US 20/26	34	50.69	75.00	24.31	ADDITIONAL LANES	3,911	411	0	4,322
						FY T	OTAL:	43.39		28,659	8,248	0	36,907



#### Natrona

**Aeronautics Projects** 

Fiscal Year 2020

Aero Comm							Cost	\$1000	
Dist	Location				Character of Work	Federal	State	Other	Total
2	CASPER				ACQUIRE SRE	500	20	13	533
2	CASPER				CONDUCT ARFF TRAINING	0	54	6	60
2	CASPER				SEAL COAT AND MARK AIRSIDE PAVEMENTS	0	1,089	121	1,210
2	CASPER				CONSTRUCT SRE BUILDING	338	14	9	360
2	CASPER				RECONSTRUCT/REHABILITATE PARKING LOT, PH III	0	800	200	1,000

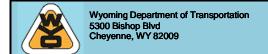
FY TOTAL: 838 1,976 349 3,163

### **Transportation Projects**

Fiscal Year 2021

Trans Comm						Begin	End				Cost	\$1000	
Dist	Project		General Location	Detail Location	LRS ID	RM	RM	Length	Character of Work	Federal	State	Other	Total
7	STP-BROS 10.70	CN01065	NATRONA COUNTY	COUNTY ROAD 402	5433	10.70	10.70	0.00	BRIDGE REPLACEMENT	591	0	62	653
7	NHPPI 200.00	1254159	CASPER TO KAYCEE	HORSE RANCH CREEK SOUTH BOTH LANES STRUCTURE NO. AJA, AIZ, DOI	25	200.00	210.41	10.41	PAVEMENT REHABILITATION	10,946	854	0	11,800
7	NHPP 108.06	N212111	CASPER	WEST BELT LOOP-ROBERTSON ROAD WY 220	21	108.06	110.90	2.84	PAVEMENT REHABILITATION	2,156	227	0	2,383
7	NHPP 116.07	N212121	CASPER	POPLAR-1ST STREET INTERCHANGE	21	116.07	116.57	0.50	MODIFY INTERSECTION	12,895	1,355	0	14,250
7	NHPP 3.87	N341116	CASPER TO MILLS	* WY 220 JUNCTION	34	3.87	10.37	6.50	PAVEMENT RESURFACE	1,582	166	0	1,748
7	NHPP 8.07	W258024	CASPER	* WYOMING BOULEVARD	258	8.07	9.90	1.83	PAVEMENT RESURFACE	352	37	0	389

FY TOTAL: 22.08 28,522 2,639 62 31,223



#### Natrona

**Aeronautics Projects** 

Fiscal Year 2021

Aero Comm							Cost	\$1000	
Dist	Location				Character of Work	Federal	State	Other	Total
2	CASPER				CONDUCT ARFF TRAINING	0	54	6	60
					CONSTRUCT GA HANGAR				
2	CASPER				APRON, PH I	0	600	400	1,000
2	CASPER				UPGRADE LIGHTING T/W B, C	1,175	47	31	1,253
					CONSTRUCT GA HANGAR				
2	CASPER				APRON, DESIGN	0	60	40	100

FY TOTAL: 1,175 761 477 2,413

**Transportation Projects** 

Fiscal Year 2022

Trans Comn	1					Begin	End				Cost	\$1000	
Dist	Project		General Location	Detail Location	LRS ID	RM	RM	Length	Character of Work	Federal	State	Other	Total
7	NHPPI 186.45	1254161	GLENROCK TO CASPER	CASPER MARGINAL	25	186.45	188.89	2.44	PAVEMENT REHABILITATION	7,319	571	0	7,890
7	NHPP 30.06	N341115	CASPER TO SHOSHONI	NATRONA WEST-POWDER RIVER	34	30.06	39.60	9.54	PAVEMENT REHABILITATION	6,100	641	0	6,741
						FY 1	OTAL:	11.98		13,419	1,212	0	14,631


**Aeronautics Projects** 

Fiscal Year 2022

Aero Comm							Cost	\$1000	
Dist	Location				Character of Work	Federal	State	Other	Total
2	CASPER				IMPROVE CARGO AREA	1,175	47	31	1,253
2	CASPER				CONDUCT ARFF TRAINING	0	54	6	60
2	CASPER				CONSTRUCT GA HANGAR APRON, PH II	0	345	230	575
2	CASPER				UPGRADE ARFF TRAINING FACILITY	0	101	25	126

FY TOTAL:

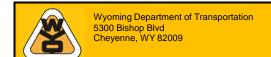
1,175 547 293 2,014



#### Natrona

**Transportation Projects** 

Trans Comm						Begin	End				Cost	\$1000	
Dist	Project		General Location	Detail Location	LRS ID	RM	RM	Length	Character of Work	Federal	State	Other	Total
7	NHPPI 227.12	1254164	CASPER TO JOHNSON COUNTY	* COUNTY LINE SOUTH	25	227.12	234.85	7.73	PAVEMENT RESURFACE	1,389	108	0	1,497
•	•	•	•	•	•	FY 1	OTAL:	7 73		1 389	108	0	1 497



Fiscal Year 2018 Niobrara

**Transportation Projects** 

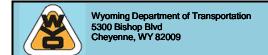
Trans Comm						Begin	End				Cost	\$1000	
Dist	Project		General Location	Detail Location	LRS ID	RM	RM	Length	Character of Work	Federal	State	Other	Total
6	SCP-TC 55.63	N403008	LUSK TO VAN TASSELL	EAST SECTION	39	55.63	63.23	7.60	RECONSTRUCTION	0	10,475	0	10,475
					EV TOTAL: 7.60				•	10 475	^	10 475	

**FY TOTAL: 7.60** 10,475

**Transit Projects** 

Trans Comm					Funding			Cost	\$1000	
Dist	Location	Eligible Provider			Source	Character of Work	Federal	State	Other	Total
6	LUSK	NIOBRARA SENIOR CITIZENS			STATE	CAPITAL/OPERATING/ADMIN/PM	0	27	16	43
•	*	•	•	FV T	OTAL ·	*	0	27	16	13

FY IOIAL:



### Niobrara

**Transportation Projects** 

Fiscal Year 2019

ſ	Trans Comm						Begin	End				Cost	\$1000	
	Dist         Project           6         SCP-TC 41.71         N40300			General Location	Detail Location	LRS ID	RM	RM	Length	Character of Work	Federal	State	Other	Total
Ī	6	SCP-TC 41.71	N403007	LUSK TO VAN TASSELL	WEST SECTION	39	41.71	55.69	13.98	PAVEMENT REHABILITATION	0	15,028	0	15,028
		•	-	•			EV TOTAL: 12 08							15 028

FY TOTAL: 13.98

**Aeronautics Projects** 

Fiscal Year 2020

Aero Comm							Cost	\$1000	
Dist	Location				Character of Work	Federal	State	Other	Total
3	LUSK				SEAL COAT & MARK AIRSIDE PAVEMENTS	0	126	14	140
3	LUSK				CONSTRUCT GA TERMINAL BUILDING	600	40	27	667

**FY TOTAL:** 600 807 166 41



Park Fiscal Year 2018

**Transportation Projects** 

Trans Comm						Begin	End				Cost	\$1000	
Dist	Project		General Location	Detail Location	LRS ID	RM	RM	Length	Character of Work	Federal	State	Other	Total
4	RHC-P 0.00	CN11072	PARK COUNTY	* COUNTY ROAD 2AB 095112L	7790	8.10	8.10	0.00	RAILROAD	226	0	25	251
5	STP 101.51	1502014	CODY TO MONTANA	CODY NORTH	1502	101.51	109.10	7.59	PAVEMENT REHABILITATION	3,303	347	0	3,650
5	NHPP 45.72	N311098	YELLOWSTONE NATIONAL PARK TO CODY	TUNNEL PULL OUT	31	45.72	45.72	0.00	PARKING	134	14	0	148
5	SSP-TO 27.80	N311099	YELLOWSTONE NATIONAL PARK TO CODY	US 14, 16, 20 WEST OF CODY	31	27.80	27.80	0.00	SAFETY IMPROVEMENTS	0	165	0	165
5	SSP-TO 52.95	N311100	CODY	17TH & STAMPEDE/SHERIDAN & 11TH SHERIDAN & 12TH, 13TH,14TH, 15TH & 16TH 8TH & BECK	31	52.95	52.95	0.00	SAFETY IMPROVEMENTS	0	77	0	77
•	5  SSF-10 32.93  NS11100			•		FY 1	OTAL:	7.59		3,663	603	25	4,291

**Transit Projects** 

Trans Comm				Funding			Cost	\$1000	
Dist	Location	Eligible Provider		Source	Character of Work	Federal	State	Other	Total
5	CODY	CODY COUNCIL ON AGING		STATE	CAPITAL/OPERATING/ADMIN/PM	0	71	45	116
5	POWELL	WYOMING SERVICES FOR INDEPENDENT LIVING		5310	OPERATING-VOUCHER-PROG- STATEWIDE	78	78	0	156
5	POWELL	WYOMING SERVICES FOR INDEPENDENT LIVING		5311	ADMINISTRATION	114	0	0	114
5	POWELL	WYOMING SERVICES FOR INDEPENDENT LIVING		5310	MOBILITY MANAGEMENT - STATEWIDE	60	15	0	75
5	MEETEETSE	MEETEETSE RECREATION DISTRICT		STATE	CAPITAL/OPERATING/ADMIN/PM	0	9	4	14
5	POWELL	POWELL SENIOR CENTER		STATE	CAPITAL/OPERATING/ADMIN/PM	0	65	45	109
			FY	TOTAL:		252	238	93	583

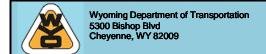


Park Fiscal Year 2018

### **Aeronautics Projects**

4 CODY  CONDUCT PLANNING STUDY, MASTER PLAN  400 0 27 42	Aero Comm							Cost	\$1000	
4 CODY  CONDUCT PLANNING STUDY, MASTER PLAN  400 0 27 42	Dist	Location				Character of Work	Federal	State	Other	Total
4 CODY MASTER PLAN 400 0 27 42	4	CODY				EXPAND COMMERCIAL APRON	1,370	55	37	1,461
4 POWELL RELOCATE ACCESS ROAD 150 0 17 16	4	CODY					400	0	27	427
	4	POWELL				RELOCATE ACCESS ROAD	150	0	17	167

FY TOTAL: 1,920 55 80 2,055



#### Park

**Transportation Projects** 

Fiscal Year 2019

Trans Comm						Begin	End				Cost	\$1000	
Dist	Project		General Location	Detail Location	LRS ID	RM	RM	Length	Character of Work	Federal	State	Other	Total
				MEETEETSE-PITCHFORK/WOOD									
5	STP 6.54	1500018	MEETEETSE	RIVER WEST SECTION	1500	9.17	11.39	2.22	PAVEMENT REHABILITATION	2,296	241	0	2,537
				* COUNTY ROAD 10/POWELL									
5	RHC 0.00	CN11073	PARK COUNTY	090686J	7312	6.98	6.98	0.00	RAILROAD	41	0	41	82
5	RHC 0.00	CN11074	PARK COUNTY	* LANE 17 099010G	8001	0.03	0.03	0.00	RAILROAD	43	0	43	86
5	SCP-TC 58.00	N332035	MEETEETSE TO CODY	MEETEETSE RIM SECTION	33	58.00	62.98	4.98	PAVEMENT REHABILITATION	0	2,876	0	2,876

FY TOTAL: 7.20

2,380 3,117 5,581

**Aeronautics Projects** 

Fiscal Year 2019

Aero Comm							Cost	\$1000	
Dist	Location				Character of Work	Federal	State	Other	Total
					SEAL COAT AND MARK AIRSIDE				
4	CODY				PAVEMENT	0	250	28	278
					EXTEND ACCESS ROAD AND				
4	CODY				EXPAND AUTO PARKING	1,000	40	27	1,067
					SEAL COAT AND MARK AIRSIDE				
4	POWELL				PAVEMENTS	0	209	23	232

**FY TOTAL:** 

1,000 499 78 1,576

**Transportation Projects** 

Fiscal Year 2020

<b>Trans Comm</b>						Begin	End				Cost	\$1000	
Dist	Project		General Location	Detail Location	LRS ID	RM	RM	Length	Character of Work	Federal	State	Other	Total
5	NHPP 51.78	N311097	CODY	US 14/16/20	31	51.78	52.96	1.18	PAVEMENT MAINTENANCE	1,898	199	0	2,097
5	NHPP 74.00	N332033	MEETEETSE TO CODY	CODY SOUTH	33	74.00	81.21	7.21	PAVEMENT REHABILITATION	5,641	593	0	6,234

FY TOTAL: 8.39

7,539 792 8,331

#### Park

**Aeronautics Projects** 

Fiscal Year 2020

Aero Comm							Cost	\$1000	
Dist	Location				Character of Work	Federal	State	Other	Total
					REHABILITATE WILDLIFE				·
4	CODY				FENCING	1,000	40	27	1,067
			FY T	TOTAL:		1.000	40	27	1.067

**Transportation Projects** 

Fiscal Year 2021

Trans Comm						Begin	End				Cost	\$1000	
Dist	Project		General Location	Detail Location	LRS ID	RM	RM	Length	Character of Work	Federal	State	Other	Total
5	STP 115.12	1502013	CODY TO MONTANA	PAT O'HARA CREEK SECTION	1502	115.12	118.47	3.35	RECONSTRUCTION	2,400	252	0	2,652
						FY 1	OTAL:	3.35		2,400	252	0	2,652

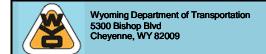
**Aeronautics Projects** 

Fiscal Year 2021

Aero Comm							Cost	\$1000	
Dist	Location				Character of Work	Federal	State	Other	Total
4	CODY				MARK AIRSIDE PAVEMENT	0	120	13	133
4	POWELL				EXTEND T/W A TO R/W 13	750	50	33	833
			FY 1	TOTAL:		750	170	47	967

**Transportation Projects** 

Trans Comm						Begin	End				Cost	\$1000	
Dist	Project	G	eneral Location	Detail Location	LRS ID	RM	RM	Length	Character of Work	Federal	State	Other	Total
5	NHPP 5.37 N291	66 CODY TO R	ALSTON	* SHOSHONE RIVER BRIDGE	29	5.37	7.48	2.11	PAVEMENT REHABILITATION	1,412	148	0	1,560
5	NHPP 51.80 N332	36 MEETEETS	E TO CODY	MEETEETSE NORTH	33	51.80	58.00	6.20	PAVEMENT REHABILITATION	2,180	229	0	2,409
EV TOT.							OTAL ·	Q 21	-	3 502	377		3 060



### Park

**Transportation Projects** 

Trans Comm						Begin	End				Cost	\$1000	
Dist	Project		General Location	Detail Location	LRS ID	RM	RM	Length	Character of Work	Federal	State	Other	Total
5	NHPP 60.90	N311101	CODY TO GREYBULL	* EAGLE PASS SECTION	31	60.90	75.72	14.82	PAVEMENT REHABILITATION	6,895	725	0	7,620
5	NHPP 36.41	N311102	YELLOWSTONE TO CODY	* BUFFALO BILL RESERVIOR	31	36.41	41.69	5.28	PAVEMENT REHABILITATION	2,353	247	0	2,600
						FY T	OTAL:	20.10		9,248	972	0	10,220



Platte Fiscal Year 2018

**Transportation Projects** 

Trans Comm						Begin	End				Cost	\$1000	
Dist	Project		General Location	Detail Location	LRS ID	RM	RM	Length	Character of Work	Federal	State	Other	Total
				CASSA INTERCHANGE									
1	NHPPI 97.49	1252158	DWYER JUNCTION TO GLENDO	SOUTHBOUND LANE	25	97.49	100.86	3.37	PAVEMENT REHABILITATION	6,184	483	0	6,667
				CASSA INTERCHANGE									
1	NHPPI 97.49	1252159	DWYER JUNCTION TO GLENDO	NORTHBOUND LANE	25	97.49	100.86	3.37	PAVEMENT REHABILITATION	7,517	587	0	8,104
1	NHPPI-GM 55.00	1252167	CHUGWATER	MARGINAL	25	55.00	57.00	2.00	SLIDE REPAIR	250	20	0	270
				PHASE 2 & 3 PATHWAY□									
1	CD 0.00	CD16202	WHEATLAND	LPA - TOWN OF WHEATLAND	NA	0.00	0.00	0.00	COMMUNITY DEVELOPMENT	500	0	125	625
1	RHC 0.00	CN08080	PLATTE COUNTY	* COUNTY ROAD 140 245508F	8082	2.05	2.05	0.00	RAILROAD	41	0	41	82
				* COUNTY ROAD 42									
1	RHC 0.00	CN08081	PLATTE COUNTY	COTTONWOOD 0245570R	8023	8.59	8.59	0.00	RAILROAD	41	0	41	82
1	RHC 0.00	CN08082	PLATTE COUNTY	*BORDEAUX 245483M	NA	0.00	0.00	0.00	RAILROAD	51	51	0	102

FY TOTAL: 8.74 14,584 1,141 207 15,932

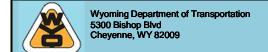
**Transit Projects** 

Trans Comm					Funding			Cost	\$1000	
Dist	Location	Eligible Provider			Source	Character of Work	Federal	State	Other	Total
1	WHEATLAND	SERVICES FOR SENIORS			STATE	CAPITAL/OPERATING/ADMIN/PM	0	61	32	92
				FY T	OTAL:		0	61	32	92

**Aeronautics Projects** 

Aero Comm							Cost	\$1000	
Dist	Location				Character of Work	Federal	State	Other	Total
1	WHEATLAND				RECONSTRUCT R/W, PH I	3,800	253	169	4,222
1	WHEATLAND				RECONSTRUCT R/W, PH II	0	1,620	180	1,800
1	WHEATLAND				ACQUIRE LAND FOR STANDARDS, PH II	0	117	13	130
1	WHEATLAND				SEAL COAT AND MARK PAVEMENTS	0	44	11	55

FY TOTAL: 3,800 2,034 373 6,207



#### **Platte**

**Transportation Projects** 

Fiscal Year 2019

Trans Comm						Begin	End				Cost	\$1000	
Dist	Project		General Location	Detail Location	LRS ID	RM	RM	Length	Character of Work	Federal	State	Other	Total
1	STP-BROS 44.00	CN08077	PLATTE COUNTY	COUNTY ROAD CN8-204	5083	44.00	44.00	0.00	BRIDGE REPLACEMENT	593	0	62	655
1	NHPPI 58.40	1252168	CHUGWATER TO WHEATLAND	CHUGWATER NORTH	25	58.40	68.97	10.57	PAVEMENT RESURFACE	1,623	127	0	1,750
					FY TOTAL: 10.57					2.216	127	62	2.405

**Aeronautics Projects** 

Fiscal Year 2019

Aero Comm							Cost	\$1000	
Dist	Location				Character of Work	Federal	State	Other	Total
1	GUERNSEY				REHABILITATE APRON AND T/W	0	174	43	217
·			FY 1	OTAL:		0	174	43	217

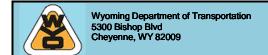
**Aeronautics Projects** 

Fiscal Year 2020

Aero Comm							Cost	\$1000	
Dist	Location				Character of Work	Federal	State	Other	Total
					CONDUCT PLANNING STUDY,				
1	WHEATLAND				MASTER PLAN	300	20	13	333
,			FY 7	TOTAL:		300	20	13	333

**Transportation Projects** 

<b>Trans Comm</b>						Begin	End				Cost	\$1000	
Dist	Project		General Location	Detail Location	LRS ID	RM	RM	Length	Character of Work	Federal	State	Other	Total
				GLENDO MARGINAL									
1	NHPPI 109.11	1252166	WHEATLAND TO DOUGLAS	SOUTHBOUND LANE	25	109.11	114.78	5.67	PAVEMENT REHABILITATION	5,595	437	0	6,032
1	SCP-TC 15.51	N271037	GUERNSEY TO FORT LARAMIE	US 26	27	15.51	18.50	2.99	PAVEMENT REHABILITATION	0	3,283	0	3,283
	•	•	•	•		FY 7	ΓΩΤΔΙ ·	8 66		5.595	3 720	0	9 315



### Platte

**Aeronautics Projects** 

Fiscal Year 2022

Aero Comm							Cost	\$1000	
Dist	Location				Character of Work	Federal	State	Other	Total
1	WHEATLAND				REHABILITATE APRON, PH I	300	20	13	333
					SEAL COAT AND MARK AIRSIDE				
1	WHEATLAND				PAVEMENTS	0	249	28	277
1	WHEATLAND		•		REHABILITATE APRON, PH II	0	240	60	300

FY TOTAL: 300 509 101 910

**Transportation Projects** 

Fiscal Year 2023

Trans Comm						Begin	End				Cost	\$1000	
Dist	Project		General Location	Detail Location	LRS ID	RM	RM	Length	Character of Work	Federal	State	Other	Total
1	STP 45.10	0109027	BOSLER TO WHEATLAND	* WY 312 JUNCTION	109	45.10	52.20	7.10	PAVEMENT REHABILITATION	2,694	283	0	2,977
1	NHPPI 109.11	1252169	GLENDO	* NORTHBOUND LANE	25	109.11	114.78	5.67	PAVEMENT REHABILITATION	6,051	472	0	6,523
·							- O T A I	40.77		0 7 4 5			0.500

FY TOTAL: 12.77 8,745 755 0 9,500



Sheridan Fiscal Year 2018

**Transportation Projects** 

Trans Comm						Begin	End				Cost	\$1000	
Dist	Project		General Location	Detail Location	LRS ID	RM	RM	Length	Character of Work	Federal	State	Other	Total
				CLEARMONT; MEADE AVE									1
4	RHQ-SL18 0.00	B184031	CLEARMONT	BIG HORN SUBDIVISION	16453	99.97	99.97	0.00	RAILROAD	0	385	0	385
				* COUNTY ROAD 173/TAYLOR									1
4	RHC-P 0.00	CN03044	SHERIDAN COUNTY	ROAD 098817M	8240	0.05	0.05	0.00	RAILROAD	226	0	25	251
4	RHC-P 0.00	CN03045	SHERIDAN COUNTY	* COUNTY ROAD 114 098818U	8224	1.19	1.19	0.00	RAILROAD	181	0	20	201
4	RHC-P 0.00	CN03046	SHERIDAN COUNTY	* COUNTY ROAD 1211 098824X	8270	13.15	13.15	0.00	RAILROAD	181	0	20	201
4	CD 0.00	CD17408	DAYTON	MAIN STREET & TONGUE RIVER ROAD LPA - TOWN OF DAYTON	37	82.79	83.45	0.66	COMMUNITY DEVELOPMENT	478	0	120	598
4	CD 0.00	CD16415	SHERIDAN	SHERIDAN - DOME LOOP TO WOODLAND PARK; SOUTH TO FLEMING BLVD LPA - CITY OF SHERIDAN	60	26.03	27.36	1.33	COMMUNITY DEVELOPMENT	225	0	56	281
	1	122.01.0	1				OTAL:			1 201	395	2/1	1 017

**FY TOTAL: 1.99** 1,917

### **Transit Projects**

Trans Comm				Funding			Cost	\$1000	
Dist	Location	Eligible Provider		Source	Character of Work	Federal	State	Other	Total
4	SHERIDAN	REHABILITATION ENTERPRISES OF NE WYOMING		STATE	CAPITAL/OPERATING/ADMIN/PM	0	72	33	105
4	SHERIDAN	SHERIDAN SR CENTER - GOOSE CREEK TRANSIT		5311	CAPITAL/OPERATING/ADMIN/PM	307	0	170	477
4	SHERIDAN	SHERIDAN SR CENTER - GOOSE CREEK TRANSIT		5310	VEHICLE PURCHASE-STATEWIDE	7	0	61	68
4	SHERIDAN	SHERIDAN SR CENTER - GOOSE CREEK TRANSIT		5305e	PLANNING PROJECT	45	0	5	50

FY TOTAL: 359 700

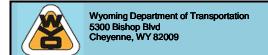


Sheridan Fiscal Year 2018

### **Aeronautics Projects**

Aero Comm							Cost	\$1000	
Dist	Location				Character of Work	Federal	State	Other	Total
5	SHERIDAN				REHABILITATE EDGE LIGHTING	700	28	19	747
5	SHERIDAN				REHABILITATE EDGE LIGHTING	0	255	28	283

FY TOTAL: 700 283 47 1,030



### Sheridan

**Transportation Projects** 

Fiscal Year 2019

Trans Comm						Begin	End				Cost	\$1000	
Dist	Project		General Location	Detail Location	LRS ID	RM	RM	Length	Character of Work	Federal	State	Other	Total
4	NHPPI 5.00	1901116	MONTANA TO RANCHESTER	RANCHESTER NORTH	90	5.00	10.47	5.47	PAVEMENT REHABILITATION	7,077	552	0	7,629
•	•	•	•	•		FY T	OTAL:	5.47	•	7.077	552	0	7.629

**Aeronautics Projects** 

Fiscal Year 2019

Aero Comm								Cost	\$1000	
Dist	Location					Character of Work	Federal	State	Other	Total
						COMMERCIAL TERMINAL				
5	SHERIDAN					BUILDING	1,500	60	40	1,600
						COMMERCIAL TERMINAL				
5	SHERIDAN					BUILDING	0	572	143	715
•		•	•							

FY TOTAL:

1,500 632 183 2,315

**Aeronautics Projects** 

Fiscal Year 2020

Aero Comm							Cost	\$1000	
Dist	Location				Character of Work	Federal	State	Other	Total
5	SHERIDAN				REPAIR R/W 15 SAFETY AREA	1,000	40	27	1,067
5	SHERIDAN				SEAL COAT AND MARK AIRSIDE PAVEMENTS	0	578	64	642
5	SHERIDAN				SEAL COAT AND MARK LANDSIDE PAVEMENT	0	45	5	50

**FY TOTAL:** 

1,000 96 1,759



### Sheridan

**Transportation Projects** 

Fiscal Year 2021

Trans Comm						Begin	End				Cost	\$1000	
Dist	Project		General Location	Detail Location	LRS ID	RM	RM	Length	Character of Work	Federal	State	Other	Total
				PRAIRIE DOG SECTION									
4	NHPPI 33.60	1901120	SHERIDAN TO BUFFALO	WESTBOUND LANE	90	33.60	45.10	11.50	PAVEMENT REHABILITATION	5,403	422	0	5,825
4	SCP-TC 89.07	N372041	RANCHESTER TO INTERSTATE 90	BNRR SEPARATION	37	89.07	89.96	0.89	BRIDGE REPLACEMENT	0	10,096	0	10,096

FY TOTAL: 12.39 5,403 10,518 0 15,921

**Aeronautics Projects** 

Fiscal Year 2021

Aero Comm							Cost	\$1000	
Dist	Location				Character of Work	Federal	State	Other	Total
5	SHERIDAN				REHABILITATE TAXIWAY (AB INTERSECTION)	169	7	5	180
5	SHERIDAN				REHABILITATE RUNWAY 6/24	0	1,574	393	1,967
5	SHERIDAN				REHABILITATE TAXIWAY	0	192	48	240

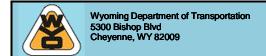
FY TOTAL: 169 1,772 446 2,387

**Transportation Projects** 

Fiscal Year 2022

<b>Trans Comm</b>	Project					Begin	End				Cost	\$1000	
Dist	Project		General Location	Detail Location	LRS ID	RM	RM	Length	Character of Work	Federal	State	Other	Total
4	NHPPU 25.94	1708012	SHERIDAN	COFFEEN AVENUE	60	25.94	29.31	3.37	RECONSTRUCTION	13,236	1,391	0	14,627
4	NHPPI 0.00	1901117	MONTANA TO RANCHESTER	MONTANTA LINE SOUTH	90	0.00	5.00	5.00	PAVEMENT REHABILITATION	4,781	373	0	5,154

FY TOTAL: 8.37 18,017 1,764 0 19,781



### Sheridan

**Aeronautics Projects** 

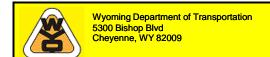
Fiscal Year 2022

Aero Comm							Cost	\$1000	
Dist	Location				Character of Work	Federal	State	Other	Total
5	SHERIDAN				CONSTRUCT T/W A, DESIGN & EA	250	0	17	267
					RECONSTRUCT TAXIWAYS A2				
5	SHERIDAN				AND A3	0	970	243	1,213
					MARK AIRSIDE PAVEMENTS -		•		
5	SHERIDAN				MATERIALS ONLY	0	47	5	52

FY TOTAL: 250 1,017 264 1,532

**Transportation Projects** 

Trans Comm	ist Project					Begin	End				Cost	\$1000	
Dist	Project		General Location	Detail Location	LRS ID	RM	RM	Length	Character of Work	Federal	State	Other	Total
4	NHPP 22.97	P601033	SHERIDAN	MAIN-DOW-BURKITT	60	22.97	23.51	0.54	PAVEMENT RESURFACE	8,374	880	0	9,254
						FY T	OTAL:	0.54		8,374	880	0	9,254



Sheridan Fiscal Year 2018

### **Transportation Projects**

DistProjectGeneral LocationDetail LocationLRS IDRMRMLengthCharacter of WorkFederalStateOtherTotal4NHPP 38.00N372045BURGESS JUNCTION TO BIG HORNOFF ROAD VEHICLE TRAIL WITHIN RIGHT OF WAY3738.0047.009.00ENVIRONMENTAL232025	Г	rans Comm						Begin	End				Cost	\$1000	
		Dist	Project		General Location	Detail Location	LRS ID	RM	RM	Length	Character of Work	Federal	State	Other	Total
4 NHPP 38.00 N372045 COUNTY RIGHT OF WAY 37 38.00 47.00 9.00 ENVIRONMENTAL 23 2 0 25	Γ				BURGESS JUNCTION TO BIG HORN	OFF ROAD VEHICLE TRAIL WITHIN									
		4	NHPP 38.00	N372045	COUNTY	RIGHT OF WAY	37	38.00	47.00	9.00	ENVIRONMENTAL	23	2	0	25

FY TOTAL: 9.00 23 2 0 25



Fiscal Year 2018 Sublette

**Transportation Projects** 

Trans Comm						Begin	End				Cost	\$1000	
Dist	Project		General Location	Detail Location	LRS ID	RM	RM	Length	Character of Work	Federal	State	Other	Total
				PINEDALE; VARIOUS LOCATIONS									
3	CD 0.00	CD16309	PINEDALE	LPA - CITY OF PINEDALE	25723	100.54	101.20	0.65	COMMUNITY DEVELOPMENT	188	0	47	235
3	CD 0.00	CD17305	BIG PINEY	BIG PINEY; WY 350/PINEY DRIVE	1800	0.45	1.08	0.63	COMMUNITY DEVELOPMENT	84	0	21	105
3	SCP-TC 119.50	P114037	BIG PINEY TO DANIEL	COTTONWOOD CREEK	11	119.50	127.40	7.90	PAVEMENT REHABILITATION	0	2,777	0	2,777

FY TOTAL: 9.18 272 2,777 68 3,117

**Transit Projects** 

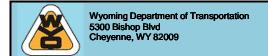
Trans Comm	i			Funding			Cost	\$1000	
Dist	Location	Eligible Provider		Source	Character of Work	Federal	State	Other	Total
3	PINEDALE	RENDEZVOUS POINTE		STATE	CAPITAL/OPERATING/ADMIN/PM	0	47	27	73
3	BIG PINEY	S.W. SUBLETTE COUNTY PIONEERS		STATE	CAPITAL/OPERATING/ADMIN/PM	0	16	8	24

FY TOTAL: 62 35 97

**Aeronautics Projects** 

Aero Comm							Cost	\$1000	
Dist	Location				Character of Work	Federal	State	Other	Total
					RECONSTRUCT N GA APRON,				
2	PINEDALE				DESIGN	300	20	13	333
					UPGRADE R/W 13/31				
2	BIG PINEY				ELECTRICAL SYSTEM	750	50	33	833
-				- O T A I		4.050			4 40=

**FY TOTAL:** 1,050 1,167



#### Sublette

**Transportation Projects** 

Fiscal Year 2019

Trans Comm						Begin	End				Cost	\$1000	
Dist	Project		General Location	Detail Location	LRS ID	RM	RM	Length	Character of Work	Federal	State	Other	Total
3	NHPP 120.18	N132106	DANIEL JUNCTION TO HOBACK	RIM SOUTH	13	120.18	128.90	8.72	PAVEMENT REHABILITATION	3,306	347	0	3,653
•	•	•	•	•	•	FY 1	OTAL:	8.72	•	3.306	347	0	3.653

**Aeronautics Projects** 

Fiscal Year 2019

Aero Comm							Cost	\$1000	
Dist	Location				Character of Work	Federal	State	Other	Total
2	PINEDALE				RECONSTRUCT N GA APRON	2,300	153	102	2,556
2	PINEDALE				CONSTRUCT SRE BUILDING	0	333	37	370
			FY 1	OTAL:		2,300	486	139	2,926

**Aeronautics Projects** 

**Transportation Projects** 

Fiscal Year 2020

Aero Comm							Cost	\$1000	
Dist	Location				Character of Work	Federal	State	Other	Total
2	BIG PINEY				INSTALL HELIPADS	150	0	17	167
2	PINEDALE				REHABILITATE R/W, DESIGN	150	10	7	167
			EV I	OTAL.		200	40	22	222

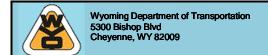
FY TOTAL:

Fiscal Year 2021

Trans Comm						Begin	End				Cost	\$1000	
Dist	Project		General Location	Detail Location	LRS ID	RM	RM	Length	Character of Work	Federal	State	Other	Total
3	SCP-TC 0.25	1800015	BIG PINEY	BIG PINEY WEST/WY 350	1800	0.25	5.06	4.81	PAVEMENT REHABILITATION	0	3,605	0	3,605
												_	

FY TOTAL: 4.81

0 3,605 0 3,605



#### Sublette

**Aeronautics Projects** 

Fiscal Year 2021

Aero Comm							Cost	\$1000	
Dist	Location				Character of Work	Federal	State	Other	Total
2	PINEDALE				REHABILITATE R/W	3,650	243	162	4,056
			EVI	COTAL:		2 650	242	162	4.056

FY TOTAL:

### **Transportation Projects**

Fiscal Year 2023

Trans Comm						Begin	End				Cost	\$1000	
Dist	Project		General Location	Detail Location	LRS ID	RM	RM	Length	Character of Work	Federal	State	Other	Total
3	NHPP 112.60	N132018	DANIEL JUNCTION TO BONDURANT	* MUDDY CREEK	13	112.60	119.50	6.90	PAVEMENT REHABILITATION	3,083	324	0	3,407
•	•	•	•			FY 1	OTAL:	6.90		3,083	324	0	3,407



Fiscal Year 2018 **Sweetwater** 

**Transportation Projects** 

Trans Comm						Begin	End				Cost	\$1000	
Dist	Project		General Location	Detail Location	LRS ID	RM	RM	Length	Character of Work	Federal	State	Other	Total
2	NHPPI 120.32	1802200	ROCK SPRINGS TO RAWLINS	POINT OF ROCKS WEST	80	120.32	130.00	9.68	PAVEMENT RESURFACE	19,104	2,008	0	21,112
2	NHPPI 186.62	1803146	CRESTON JUNCTION TO RAWLINS	COUNTY LINE WEST EASTBOUND LANE		186.62	199.05	12.43	PAVEMENT REHABILITATION	8,332	650	0	8,982
2	CD 0.00	CD16308		GREEN RIVER; E TETON BLVD & BRIDGER DR; W TETON BLVD & CROSS BOW DR & CUMORAH WAY LPA - CITY OF GREEN RIVER	17045	101.51	101.51	0.00	ADA IMPROVEMENTS	134	0	33	167
2	HSIP 0.00	B183016		ROCK SPRINGS STREETS GRANT/CENTER/DEWAR		104.54			TRAFFIC SYSTEMS	995	105	0	1,100

FY TOTAL: 22.11 28,565 2,763 33 31,361

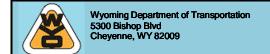
### **Transit Projects**

	,									
<b>Trans Comm</b>					Funding			Cost	\$1000	
Dist	Location	Eligible Provider			Source	Character of Work	Federal	State	Other	Total
		SWEETWATER COUNTY TRANSIT AUTHORITY -								
2	ROCK SPRINGS	STAR			5311	CAPITAL/OPERATING/ADMIN/PM	460	0	260	720
			_	FY 1	OTAL:		460	0	260	720

**FY TOTAL:** 

### **Aeronautics Projects**

Aero Comm							Cost	\$1000	
Dist	Location				Character of Work	Federal	State	Other	Total
2	ROCK SPRINGS				CONSTRUCT GA TERMINAL, PH III	0	110	73	183
			FY 1	TOTAL:		0	110	73	183



#### **Sweetwater**

**Transportation Projects** 

Fiscal Year 2019

Trans Comm						Begin	End				Cost	\$1000	
Dist	Project		General Location	Detail Location	LRS ID	RM	RM	Length	Character of Work	Federal	State	Other	Total
				LA BARGE INTERSECTION WEST;									
2	NHPPI 77.34	1802205	GRANGER TO GREEN RIVER	WESTBOUND LANE	80	77.34	83.00	5.66	PAVEMENT REHABILITATION	9,250	722	0	9,972
						FY I	OTAL:	5.66		9.250	722	0	9.972

**Aeronautics Projects** 

Fiscal Year 2019

Aero Comm							Cost	\$1000	
Dist	Location				Character of Work	Federal	State	Other	Total
2	ROCK SPRINGS				REHABILITATE T/W A & B AND UPGRADE LIGHTING	2,500	100	67	2,667
2	ROCK SPRINGS				ACQUIRE CONSTANT FRICTION MEASURING EQUIPMENT	0	4	0	5

FY TOTAL: 2,500 104 67 2,671

**Transportation Projects** 

<b>Trans Comm</b>						Begin	End				Cost	\$1000	
Dist	Project		General Location	Detail Location	LRS ID	RM	RM	Length	Character of Work	Federal	State	Other	Total
2	NHPPI 83.00	1802201	GRANGER TO GREEN RIVER	GREEN RIVER WEST	80	83.00	86.00	3.00	PAVEMENT MAINTENANCE	1,504	158	0	1,662
						FV T	ΌΤΔΙ ·	3 00		1 504	158	0	1 662



#### **Sweetwater**

**Aeronautics Projects** 

Fiscal Year 2020

									Cost	\$1000	
Location							Character of Work	Federal	State	Other	Total
GREEN RIVER								0	332	37	369
ROCK SPRINGS								675	27	18	720
ROCK SPRINGS							· ·	325	13	9	347
ROCK SPRINGS							,	0	192	48	240
	Location  GREEN RIVER  ROCK SPRINGS  ROCK SPRINGS	Location	Location	Location  GREEN RIVER  ROCK SPRINGS  ROCK SPRINGS	Location     Character of Work       GREEN RIVER     CONSTRUCT WILDLIFE FENCE AND GATE       ROCK SPRINGS     ACQUIRE SRE AND UPGRADE BEACON       ROCK SPRINGS     COMMERCIAL TERMINAL, DESIGN       CONSTRUCT FUEL SYSTEM, SITE	Location     Character of Work     Federal       GREEN RIVER     CONSTRUCT WILDLIFE FENCE AND GATE     0       ROCK SPRINGS     ACQUIRE SRE AND UPGRADE BEACON     675       ROCK SPRINGS     COMMERCIAL TERMINAL, DESIGN     325       CONSTRUCT FUEL SYSTEM, SITE     CONSTRUCT FUEL SYSTEM, SITE	Location     Character of Work     Federal     State       GREEN RIVER     CONSTRUCT WILDLIFE FENCE AND GATE     0     332       ROCK SPRINGS     ACQUIRE SRE AND UPGRADE BEACON     675     27       ROCK SPRINGS     COMMERCIAL TERMINAL, DESIGN     325     13       CONSTRUCT FUEL SYSTEM, SITE     CONSTRUCT FUEL SYSTEM, SITE     1	Location     Character of Work     Federal     State     Other       GREEN RIVER     CONSTRUCT WILDLIFE FENCE AND GATE     0     332     37       ROCK SPRINGS     ACQUIRE SRE AND UPGRADE BEACON     675     27     18       ROCK SPRINGS     COMMERCIAL TERMINAL, DESIGN     325     13     9       CONSTRUCT FUEL SYSTEM, SITE     CONSTRUCT FUEL SYSTEM, SITE     0     18			

FY TOTAL:

1,000 564 112 1,676

**Transportation Projects** 

Fiscal Year 2021

Trans Comm						Begin	End				Cost	\$1000	
Dist	Project		General Location	Detail Location	LRS ID	RM	RM	Length	Character of Work	Federal	State	Other	Total
2	NHPPI 107.65	1802204	ROCK SPRINGS TO RAWLINS	ROCK SPRINGS EAST	80	107.65	120.30	12.65	PAVEMENT REHABILITATION	23,947	1,869	0	25,816
•	•		•	•		FY T	OTAL:	12.65	•	23,947	1,869	0	25,816

**Aeronautics Projects** 

Aero Comm							Cost	\$1000	
Dist	Location				Character of Work	Federal	State	Other	Total
2	ROCK SPRINGS				REHABILITATE AND EXPAND COMMERCIAL TERMINAL, PH I	0	570	143	713
2	ROCK SPRINGS				REHABILITATE R/W 3/21 AND T/W LIGHTING	0	156	17	173
2	ROCK SPRINGS				REHABILITATE AND EXPAND COMMERCIAL TERMINAL, PH I	1,000	40	27	1,067
2	ROCK SPRINGS				SEAL COAT AND MARK PAVEMENTS	0	360	40	400
			FY T	OTAL:		1,000	1,126	226	2,352



#### **Sweetwater**

**Transportation Projects** 

Fiscal Year 2022

Trans Comm						Begin	End				Cost	\$1000	
Dist	Project		General Location	Detail Location	LRS ID	RM	RM	Length	Character of Work	Federal	State	Other	Total
2	NHPP 57.04	1802206	EVANSTON TO GREEN RIVER	* COUNTY LINE WEST	80	57.04	65.42	8.38	PAVEMENT REHABILITATION	16,670	1,301	0	17,971
2	NHPPI 138.00	1803147	ROCK SPRINGS TO RAWLINS	BITTER CREEK SECTION	80	138.00	143.00	5.00	PAVEMENT REHABILITATION	11,901	929	0	12,830
					FY TOTAL: 13.					28 571	2 230	0	30 801

**Aeronautics Projects** 

Fiscal Year 2022

Aero Comm										Cost	\$1000	
Dist	Location							Character of Work	Federal	State	Other	Total
								REHABILITATE AND EXPAND				
2	ROCK SPRINGS							COMMERCIAL TERMINAL, PH II	0	613	153	767
								REHABILITATE AND EXPAND				
2	ROCK SPRINGS							COMMERCIAL TERMINAL, PH II	1,000	40	27	1,067
	2 Roote times							1,000	653	180	1,833	

**Transportation Projects** 

Fiscal Year 2023

<b>Trans Comm</b>						Begin	End				Cost	\$1000	
Dist	Project		General Location	Detail Location	LRS ID	RM	RM	Length	Character of Work	Federal	State	Other	Total
2	NHPPI 148.00	1803148	ROCK SPRINGS TO RAWLINS	TABLE ROCK-WAMSUTTER	80	148.00	174.00	26.00	PAVEMENT RESURFACE	13,345	1,042	0	14,387
2	NHPP 21.50	N131056	ROCK SPRINGS TO FARSON	US 191	13	21.50	32.70	11.20	PAVEMENT REHABILITATION	3,902	410	0	4,312
						FY 1	OTAL:	37.20		17.247	1.452	0	18.699

**Transportation Projects** 

Fiscal Year 2024

<b>Trans Comm</b>						Begin	End				Cost	\$1000	
Dist	Project		General Location	Detail Location	LRS ID	RM	RM	Length	Character of Work	Federal	State	Other	Total
2	STPU-RO 0.00	B123014	ROCK SPRINGS	INTERCHANGE ROAD	NA	0.00	0.00	0.00	RECONSTRUCTION	18,389	0	1,933	20,322
2	NHPPI-PM 92.14	1802199	GREEN RIVER TO ROCK SPRINGS	GREEN RIVER EAST	80	92.14	99.37	7.23	PAVEMENT MAINTENANCE	1,155	90	0	1,245
2	NHPPI 101.16	1802220	ROCK SPRINGS	I-80 INTERCHANGE & INTERCHANGE RD STR NO. APR	80	101.16	101.16	0.00	RECONSTRUCTION	16,934	1,322	0	18,256
						FY T	OTAL:	7.23		36,478	1,412	1,933	39,823

Page 78 of 100



Teton Fiscal Year 2018

### **Transportation Projects**

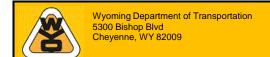
Trans Comm						Begin	End				Cost	\$1000	
Dist	Project		General Location	Detail Location	LRS ID	RM	RM	Length	Character of Work	Federal	State	Other	Total
3	CD 0.00	CD14007	JACKSON	JACKSON/US 26/89 LPA - TOWN OF JACKSON LOCAL OVERMATCH \$775,000	NA	0.00	0.00	0.00	COMMUNITY DEVELOPMENT	320	0	775	1,095
3	CD 0.00	CD16310	TETON VILLAGE	TETON VILLAGE ROAD MCCOLLISTER TO GRANITE LOOP ROAD AND VILLAGE DRIVE LPA - TETON VILLAGE ASSOCIATION	8651	0.03	0.29	0.26	COMMUNITY DEVELOPMENT	89	0	22	111
3	STP 0.00	2001018	WILSON TO TETON VILLAGE	TETON VILLAGE ROAD/WY 390	2001	0.00	7.71	7.71	PAVEMENT REHABILITATION	2,642	278	0	2,920
3	STP-BROS 5.92	0C22034	TETON COUNTY	CATTLEMEN'S BRIDGE GROS VENTRE/CR #22-4/STR NO. DEK	8649	5.92	6.08	0.16	BRIDGE REPLACEMENT	3,156	0	332	3,488
3	HRRR 0.00	HR17302	TETON COUNTY	ALTA SKI HILL ROAD LPA - TETON COUNTY	8659	0.00	8.00	8.00	ITS	81	0	9	90

FY TOTAL: 16.13 6,288 278 1,138 7,704

### **Transit Projects**

Trans Comm				Funding			Cost	\$1000	
Dist	Location	Eligible Provider		Source	Character of Work	Federal	State	Other	Total
3	JACKSON	SENIOR CENTER OF JACKSON HOLE		STATE	CAPITAL/OPERATING/ADMIN/PM	0	32	19	52
3	JACKSON	CHILDREN'S LEARNING CENTER		STATE	CAPITAL/OPERATING/ADMIN/PM	0	23	18	41
3	JACKSON	TOWN OF JACKSON - START		5311	CAPITAL/OPERATING/ADMIN/PM	1,747	0	913	2,660
3	JACKSON	TOWN OF JACKSON - START		5339	VEHICLE PURCHASE-STATEWIDE	360	0	90	450
3	JACKSON	TOWN OF JACKSON - START		5339	VEHICLE PURCHASE-STATEWIDE	60	0	15	75
3	JACKSON	ALLTRANS		5311f	INTERCITY BUS OPERATING	401	0	308	708
	•	•	•	 	•				

FY TOTAL: 2,568 56 1,362 3,986

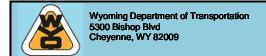


Teton Fiscal Year 2018

### **Aeronautics Projects**

A	ero Comm							Cost	\$1000	
	Dist	Location				Character of Work	Federal	State	Other	Total
						RECONSTRUCT COMMERCIAL				
	2	JACKSON				APRON, PH VI	3,000	120	80	3,200
						CONSTRUCT SRE/ARFF				
	2	JACKSON				BUILDING, PH III	3,200	128	85	3,413
				=>/-						

FY TOTAL: 6,200 248 165 6,613



#### Teton

**Transportation Projects** 

Fiscal Year 2019

Trans Com	n					Begin	End				Cost	\$1000	
Dist	Project		General Location	Detail Location	LRS ID	RM	RM	Length	Character of Work	Federal	State	Other	Total
	SIB-ACNHPP												
3	141.82	N104066	HOBACK TO JACKSON	SNAKE RIVER SOUTH SECTION	10	141.82	145.50	3.68	RECONSTRUCTION	28,209	2,965	0	31,174
3	NHPP-E 141.70	N104079	HOBACK TO JACKSON	SNAKE RIVER SOUTH SECTION	10	141.70	145.50	3.80	COMMUNITY DEVELOPMENT	244	0	26	270
·													

FY TOTAL: 7.48

28,453 2,965

31,444 26

**Aeronautics Projects** 

Fiscal Year 2019

Aero Comm							Cost	\$1000	
Dist	Location				Character of Work	Federal	State	Other	Total
2	JACKSON				REHABILITATE ACCESS ROAD AND IMPROVE LANDSIDE STORM DRAINAGE	1,600	64	43	1,707
2	JACKSON				REHABILITATE RUNWAY, DESIGN	600	0	40	640

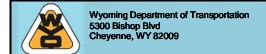
**FY TOTAL:** 

2,200 2,347 83

**Transportation Projects** 

Fiscal Year 2020

Trans Comm						Begin	End				Cost	\$1000	
Dist	Project		General Location	Detail Location	LRS ID	RM	RM	Length	Character of Work	Federal	State	Other	Total
3	NHPP 148.71	N104092	JACKSON TO HOBACK	JACKSON SOUTH	10	148.71	151.92	3.21	PAVEMENT REHABILITATION	2,345	246	0	2,591
				FY TOTAL: 3						2,345	246	0	2,591



#### Teton

**Aeronautics Projects** 

Fiscal Year 2020

Aero Comm									Cost	\$1000	
Dist	Location						Character of Work	Federal	State	Other	Total
							ACQUIRE SRE (TOW BEHIND				
2	JACKSON						BROOMS)	0	765	85	850
2	JACKSON						REHABILITATE RUNWAY	7,200	288	192	7,680
							CONDUCT PLANNING STUDY,				
2	JACKSON						MASTER PLAN	500	0	33	533
	•	·	•	•	EV 1	OTAL.	·	7 700	4 0E2	240	0.063

FY TOTAL:

7,700 1,053 9,063

**Aeronautics Projects** 

Fiscal Year 2021

Aero Comm								Cost	\$1000	
Dist	Location					Character of Work	Federal	State	Other	Total
						ACQUIRE SRE (TRACTOR AND				
2	JACKSON					BROOM)	0	765	85	850
2	JACKSON					MARK AIRSIDE PAVEMENTS	0	108	12	120
2	JACKSON					REHABILITATE TAXIWAY	4,200	168	112	4,480
2	JACKSON					REHABILITATE ACCESS ROAD AND IMPROVE LANDSIDE STORM DRAINAGE	0	397	397	794
	•	•	•	EV.	OTAL.		4 000	4 420	coc	C 244

FY TOTAL:

4,200 1,438 606 6,244


**Aeronautics Projects** 

Fiscal Year 2022

	Aero Comm							Cost	\$1000	
	Dist	Location				Character of Work	Federal	State	Other	Total
Ī	2	JACKSON				RECONSTRUCT GA APRON	2,200	88	59	2,347
				E)/ -	T A I		0.000			0.04=

FY TOTAL:

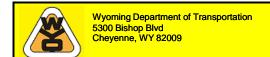
2,200 59 2,347



#### Teton

**Transportation Projects** 

Trans Comm						Begin	End				Cost	\$1000	
Dist	Project		General Location	Detail Location	LRS ID	RM	RM	Length	Character of Work	Federal	State	Other	Total
3	STP 3.76	2000058	JACKSON TO WILSON	WY 22	2000	3.76	4.06	0.30	RECONSTRUCTION	17,277	1,816	0	19,093
9 1911 911 1		•	•		FY T	OTAL:	0.30	•	17.277	1.816	0	19.093	



Teton Fiscal Year 2018

### **Transportation Projects**

Trans Comm					Begin	End				Cost	\$1000	
Dist	Project	General Location	Detail Location	LRS ID	RM	RM	Length	Character of Work	Federal	State	Other	Total
3	SCP 5.50 2000056	WILSON TO IDAHO	LOWER VEHICLE ARRESTOR	2000	5.50	7.00	1.50	SAFETY IMPROVEMENTS	0	200	0	200
	FY TOTAL: 1.50							0	200	0	200	



Uinta Fiscal Year 2018

**Transportation Projects** 

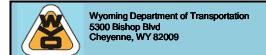
Trans C	Comm							Begin	End				Cost	\$1000	
Dis	st	Project	t	General Location		Detail Location	LRS ID	RM	RM	Length	Character of Work	Federal	State	Other	Total
3		SCP-TC 0.00	2104001	MOUNTAIN VIEW TO MILLBURNE	WY 411		2104	0.00	4.04	4.04	PAVEMENT REHABILITATION	0	2,378	0	2,378
5   56. 16 6.00   2.0.001						FY T	OTAL:	4 04		0	2 378	0	2 378		

**Transit Projects** 

Trans Comm						Funding			Cost	\$1000	
Dist	Location	Eligible Provider				Source	Character of Work	Federal	State	Other	Total
3	EVANSTON	UINTA SENIOR CITIZENS				STATE	CAPITAL/OPERATING/ADMIN/PM	0	37	21	57
3	EVANSTON	WYTRANS				5311	RTAP FUNDING	66	0	0	66
FY TOTAL:							66	37	21	123	

**Aeronautics Projects** 

Aero Comm							Cost	\$1000	
Dist	Location				Character of Work	Federal	State	Other	Total
2	FORT BRIDGER				RECONSTRUCT APRON, PH I	726	48	32	807
			FY 1	OTAL:		726	48	32	807



#### Uinta

**Transportation Projects** 

Fiscal Year 2019

Trans Comr	n					Begin	End				Cost	\$1000	
Dist	Project		General Location	Detail Location	LRS ID	RM	RM	Length	Character of Work	Federal	State	Other	Total
3	NHPPI 49.06	1801182	LYMAN TO GRANGER	COUNTY LINE WEST	80	49.06	57.04	7.98	PAVEMENT REHABILITATION	14,670	1,145	0	15,815
			LAZEART JUNCTION TO										
3	SCP-TC 10.23	P111013	KEMMERER	MUDDY CREEK	11	10.23	18.42	8.19	PAVEMENT REHABILITATION	0	2,390	0	2,390

FY TOTAL: 16.17 14,670 3,535 0 18,205

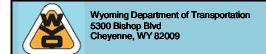
**Aeronautics Projects** 

Fiscal Year 2019

Aero Comm							Cost	\$1000	
Dist	Location				Character of Work	Federal	State	Other	Total
2	EVANSTON				RECONSTRUCT GA APRON, PH IV	450	30	20	500
2	EVANSTON				RECONSTRUCT GA APRON	0	380	20	400
	•		FY 7	TOTAL:		450	410	40	900

**Transportation Projects** 

Trans Comm						Begin	End				Cost	\$1000	
Dist	Project		General Location	Detail Location	LRS ID	RM	RM	Length	Character of Work	Federal	State	Other	Total
3	STP 2.46	2100023	EVANSTON TO UTAH	HILLIARD FLAT	2100	2.46	12.84	10.38	PAVEMENT REHABILITATION	3,754	395	0	4,149
				BRIDGE OVER SUPLHUR CREEK, COUNTY ROAD 19-159; STR NO.									
3	STP-BROS 1.00	CN19036	UINTA COUNTY	FKL	8702	1.00	1.00	0.00	BRIDGE REPLACEMENT	318	0	33	351
	•	•		·	-	FY T	OTAL:	10.38	•	4,072	395	33	4,500



#### Uinta

**Aeronautics Projects** 

Fiscal Year 2021

Aero Comm									Cost	\$1000	
Dist	Location						Character of Work	Federal	State	Other	Total
							SEAL COAT AND MARK AIRSIDE				
2	EVANSTON						PAVEMENT	0	349	39	388
2	EVANSTON						REHABILITATE RUNWAY, DESIGN	150	10	7	167
•	•	•	•	-	FY T	OTAL:	•	150	359	45	555

**Transportation Projects** 

Fiscal Year 2022

F	Trans Comm						Begin	End				Cost	\$1000	
	Dist	Project		General Location	Detail Location	LRS ID	RM	RM	Length	Character of Work	Federal	State	Other	Total
Ī	3	STP 110.63	P161026	MOUNTAIN VIEW TO LONE TREE	WY 414	16	110.63	120.00	9.37	PAVEMENT REHABILITATION	2,344	246	0	2,590
							FY 1	OTAL:	9.37		2 344	246	0	2 590

**Aeronautics Projects** 

Aero Comm							Cost	\$1000	
Dist	Location				Character of Work	Federal	State	Other	Total
2	FORT BRIDGER				EXPAND APRON	600	0	67	667
2	EVANSTON				REHABILITATE RUNWAY	4,150	277	184	4,611



Washakie Fiscal Year 2018

**Transit Projects** 

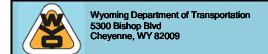
Trans Comm				Funding			Cost	\$1000	
Dist	Location	Eligible Provider		Source	Character of Work	Federal	State	Other	Total
5	TENSLEEP	TENSLEEP SENIOR CENTER		STATE	CAPITAL/OPERATING/ADMIN/PM	0	22	10	31
5	WORLAND	WASHAKIE COUNTY SENIOR CENTER		STATE	CAPITAL/OPERATING/ADMIN/PM	0	49	25	74
5	WORLAND	WASHAKIE COUNTY SENIOR CENTER		5339	BUS GARAGE PROJECT	192	0	48	240

FY TOTAL: 192 71 345 83

**Aeronautics Projects** 

Aero	Comm							Cost	\$1000	
	Dist	Location				Character of Work	Federal	State	Other	Total
	4	WOD! AND				RECONSTRUCT WILDLIFE FENCE	200	20	13	222
	4	WORLAND				RECONSTRUCT WIEDELFE FENCE	300	20	13	333

**FY TOTAL:** 333 300 20 13



#### Washakie

**Transportation Projects** 

Fiscal Year 2019

	Trans Comm						Begin	End				Cost	\$1000	
	Dist	Project		General Location	Detail Location	LRS ID	RM	RM	Length	Character of Work	Federal	State	Other	Total
Ì	5	STP 0.50	2203017	TEN SLEEP	BIG TRAILS SECTION	2203	0.50	15.00	14.50	PAVEMENT MAINTENANCE	724	76	0	800
	5	NHPP 18.53	N361062	WORLAND TO TEN SLEEP	LITTLE COTTONWOOD CREEK SECTION	36	18.53	23.74	5.21	PAVEMENT REHABILITATION	2,924	307	0	3,231
							EV T	OTAL :	10.71		2 6 4 0	202	0	4 024

FY TOTAL: 19.71 3,648 383 0 4,031

**Aeronautics Projects** 

Fiscal Year 2019

Aero Comm							Cost	\$1000	
Dist	Location				Character of Work	Federal	State	Other	Total
4	WORLAND				MARK AIRSIDE PAVEMENT	0	226	25	251
			FY 1	OTAL:		0	226	25	251

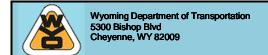
**Transportation Projects** 

Fiscal Year 2020

Trans Comm						Begin	End				Cost	\$1000	
Dist	Project		General Location	Detail Location	LRS ID	RM	RM	Length	Character of Work	Federal	State	Other	Total
5	NHPP 26.76	N361068	WORLAND TO BUFFALO	TEN SLEEP EAST	36	26.76	34.08	7.32	PAVEMENT REHABILITATION	2,908	306	0	3,214
						FY T	OTAL:	7.32		2.908	306	0	3.214

**Aeronautics Projects** 

Aero Comm							Cost	\$1000	
Dist	Location				Character of Work	Federal	State	Other	Total
4	WORLAND				ACQUIRE MOWING EQUIPMENT	0	139	15	154
			FY 1	OTAL:		0	139	15	154



#### Washakie

**Transportation Projects** 

Fiscal Year 2021

Trans Comm						Begin	End				Cost	\$1000	
Dist	Project		General Location	Detail Location	LRS ID	RM	RM	Length	Character of Work	Federal	State	Other	Total
				WEST RIVER ROAD SECTION									
5	STP 4.14	2202021	WORLAND TO MANDERSON	3 STRUCTURES	2202	4.14	5.50	1.36	BRIDGE REPLACEMENT	2,262	238	0	2,500
						FY T	OTAL:	1.36		2.262	238	0	2.500

**Aeronautics Projects** 

Fiscal Year 2022

Aero Comm							Cost	\$1000	
Dist	Location				Character of Work	Federal	State	Other	Total
4	WORLAND				WIDEN TAXILANE C	600	40	27	667
<u> </u>			FY 1	ΤΟΤΔΙ ·		600	40	27	667

**Transportation Projects** 

F	rans Comm						Begin	End				Cost	\$1000	
	Dist	Project		General Location	Detail Location	LRS ID	RM	RM	Length	Character of Work	Federal	State	Other	Total
Γ	5	STP 0.00 2200019		GOOSEBERRY CREEK ROAD	* WY 431	2200	0.00	5.00	5.00	PAVEMENT RESURFACE	1,357	143	0	1,500
		*		•	*		FY T	ΉΔΙ.	5.00		1 357	143	0	1 500



Weston Fiscal Year 2018

**Transportation Projects** 

Trans Comm						Begin	End				Cost	\$1000	
Dist	Project		General Location	Detail Location	LRS ID	RM	RM	Length	Character of Work	Federal	State	Other	Total
				GRIEVES ROAD									
6	CM 0.00	CM17409	WESTON COUNTY	LPA - WESTON COUNTY	8912	0.00	15.00	15.00	ENVIRONMENTAL	190	0	48	238
6	STP 0.00	2303017	FOUR CORNERS TO SUNDANCE	WY 585	2303	0.00	9.75	9.75	PAVEMENT REHABILITATION	2,742	288	0	3,030
				US 16 WEST ALONG NEWCASTLE COUNTRY CLUB TO SADDLE SUBDIVISION□									
6	CD 0.00	CD16414	NEWCASTLE	LPA - CITY OF NEWCASTLE	44	247.45	247.67	0.22	COMMUNITY DEVELOPMENT	225	0	56	281
6	SCP-TC 246.59	N442077	NEWCASTLE	NEWCASTLE MARGINAL	44	246.59	250.82	4.23	PAVEMENT REHABILITATION	0	6,010	0	6,010
6	RHC 1.079	N491006	NEWCASTLE	* US 16/MAIN STREET 064920E	49	1.08	1.08	0.00	RAILROAD	51	0	51	102
						FY 1	OTAL:	29.20		3,208	6,298	155	9,661

**Transit Projects** 

Trans Comm					Funding			Cost	\$1000	
Dist	Location	Eligible Provider			Source	Character of Work	Federal	State	Other	Total
6	NEWCASTLE	WESTON COUNTY SENIOR CENTER			STATE	CAPITAL/OPERATING/ADMIN/PM	0	79	45	124
			FY TOTAL:							

#### Weston

**Transportation Projects** 

Fiscal Year 2019

Trans Comm						Begin	End				Cost	\$1000	
Dist	Project		General Location	Detail Location	LRS ID	RM	RM	Length	Character of Work	Federal	State	Other	Total
6	NHPP 229.30	N855047	NEWCASTLE TO FOUR CORNERS	NEWCASTLE NORTH	85 229.30 237.04 7.				PAVEMENT REHABILITATION	3,246	341	0	3,587
•	•	•	*	•	•	FY 1	OTAL:	7.74	•	3.246	341	0	3.587

**Aeronautics Projects** 

Fiscal Year 2019

Aero Comm								Cost	\$1000	
Dist	Location					Character of Work	Federal	State	Other	Total
						EXPAND HANGAR APRON AND				
5	NEWCASTLE					TAXILANE	450	0	50	500
·	•	•	•	FY	OTAL:	•	450	0	50	500

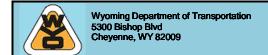
**Aeronautics Projects** 

Fiscal Year 2020

Aero Comm								Cost	\$1000	
Dist	Location					Character of Work	Federal	State	Other	Total
5	NEWCASTLE					MARK AIRSIDE PAVEMENTS	0	90	10	100
•	•	•	·	FY 1	OTAL:	•	0	90	10	100

**Transportation Projects** 

Trans Comm							Begin	End				Cost	\$1000	
Dist	Project		General Location		Detail Location	LRS ID	RM	RM	Length	Character of Work	Federal	State	Other	Total
6	NHPP 202.56	N855049	LUSK TO NEWCASTLE	US 85						PAVEMENT REHABILITATION	6,242	656	0	6,898
·-							FY T	OTAL:	12.94		6,242	656	0	6,898



### Weston

### **Aeronautics Projects**

Aero Comm							Cost	\$1000	
Dist	Location				Character of Work	Federal	State	Other	Total
5	NEWCASTLE				EXTEND WILDLIFE FENCE	450	30	20	500
·			FY 1	OTAL:		450	30	20	500



Various Fiscal Year 2018

### **Transportation Projects**

Trans Comm						Begin	End				Cost	\$1000	
Dist	Project		General Location	Detail Location	LRS ID	RM	RM	Length	Character of Work	Federal	State	Other	Total
M	STP-PM 0.00	B181010	TRANSPORTATION DISTRICT 1	VARIOUS LOCATIONS	80	357.00	362.00	5.00	PAVEMENT MAINTENANCE	1,493	157	0	1,650
M	STP-PM 0.00	B182025	TRANSPORTATION DISTRICT 2	VARIOUS LOCATIONS	25	174.00	174.27	0.27	PAVEMENT MAINTENANCE	1,357	143	0	1,500
				STR NO. ANA, ANB, AMI, ANF, ANE,									
M	STP-BR 0.00	B183012	TRANSPORTATION DISTRICT 3	ANG, AMG	80	18.29	18.29	0.00	STRUCTURE REPAIR	1,694	178	0	1,872
				I-80 VARIOUS LOCATIONS									
M	HSIP 0.00	B183032	TRANSPORTATION DISTRICT 3	EPOXY STRIPING	13	2.30	2.30	0.00	SAFETY IMPROVEMENTS	707	55	0	762
M	STP-BR 0.00	B184020	TRANSPORTATION DISTRICT 4	VARIOUS LOCATIONS	90	169.43	169.53	0.10	STRUCTURE REPAIR	724	76	0	800
M	NHPPI 0.00	B184036	TRANSPORTATION DISTRICT 4	VARIOUS LOCATIONS I-90	90	0.00	16.34	16.34	ITS	2,033	159	0	2,192
M	NHPPI-GM 220.00	1254163	CASPER TO KAYCEE	I-25	25	220.00	260.00	40.00	DRAINAGE REPAIR	135	10	0	145
M	CMP-PM 0.00	B181035	TRANSPORTATION DISTRICT 1	VARIOUS LOCATIONS	417	0.00	1.47	1.47	PAVEMENT RESURFACE	0	92	0	92
M	CMP-PM 0.00	B182038	TRANSPORTATION DISTRICT 2	* VARIOUS LOCATIONS	253	0.00	10.90	10.90	PAVEMENT MAINTENANCE	0	200	0	200
				* MISCELLANEOUS RAILROAD									
M	GCP 0.00	B189137	STATEWIDE	WORK	25	12.70	12.70	0.00	RAILROAD	0	100	0	100
M	CD 0.00	CD16901	STATEWIDE	NON-INFRASTRUCTURE PROJECT	25	12.70	12.70	0.00	COMMUNITY DEVELOPMENT	40	0	0	40
М	STP 0.00	FS18001	STATEWIDE	* FOREST SERVICE OFFICER	25	12.70	12.70	0.00	STUDIES	140	15	0	155
				* BRIDGE INSPECTION ON-									
M	STP-BR 0.00	IS18001	STATEWIDE	SYSTEM	25	12.70	12.70	0.00	STUDIES	1,517	159	0	1,676
				* INTELLIGENT TRANSPORTATION									
M	CM 0.00	IT18001	STATEWIDE	SYSTEM	25	12.70	12.70	0.00	STUDIES	5,899	620	0	6,519
М	STP-BR 0.00	MS18001	STATEWIDE	* BRIDGE MANAGEMENT SYSTEM	25	12.70	12.70	0.00	STUDIES	270	28	0	298
				* NATIONAL RECREATIONAL									
				TRAILS LPA-WYO STATE PARKS &									
М	NRT 0.00	NRT1801	STATEWIDE	CULTURAL RESOURCES	25	12.70	12.70	0.00	COMMUNITY DEVELOPMENT	84	0	21	105
				* NATIONAL RECREATIONAL									
				TRAILS LPA-WYO STATE PARKS &									
М	NRT 0.00	NRT1802	STATEWIDE	CULTURAL RESOURCES	25	12.70	12.70	0.00	COMMUNITY DEVELOPMENT	54	0	14	68
				* NATIONAL RECREATIONS									
				TRAILS LPA-WYO STATE PARKS &									
М	NRT 0.00	NRT1803	STATEWIDE	CULTURAL RESOURCES	25	12.70	12.70	0.00	COMMUNITY DEVELOPMENT	1,031	0	258	1,289
M	STP 0.00	PM18001	STATEWIDE	* PAVEMENT MANAGEMENT	25	12.70	12.70	0.00	STUDIES	559	59	0	618
M	STP-PM 0.00	B181007	TRANSPORTATION DISTRICT 1	VARIOUS LOCATIONS	1123	7.88	16.03	8.15	PAVEMENT RESURFACE	1,135	119	0	1,254
М	STP-PM 0.00	B181009	TRANSPORTATION DISTRICT 1	VARIOUS LOCATIONS	26	18.16	22.16	4.00	PAVEMENT MAINTENANCE	679	71	0	750
М	STP-PM 0.00	B182024	TRANSPORTATION DISTRICT 2	VARIOUS LOCATIONS	21	97.30	102.93	5.63	PAVEMENT MAINTENANCE	1,176	124	0	1,300



Various Fiscal Year 2018

### **Transportation Projects**

M	Trans Comm						Begin	End					\$1000	
M	Dist	Projec	ct	General Location	Detail Location	LRS ID	RM	RM	Length	Character of Work	Federal	State	Other	Total
M										_			0	3,813
M   STP 0.00   B184021   TRANSPORTATION DISTRICT 4   VARIOUS LOCATIONS   SE 230.00   230.00   0.00   SAFETY IMPROVEMENTS   181   19   0   200	M	STP-PM 0.00	B184018	TRANSPORTATION DISTRICT 4	VARIOUS LOCATIONS	600	5.60	11.35	5.75	PAVEMENT RESURFACE	1,810	190	0	2,000
M   STP-SF 0.00   B185003   TRANSPORTATION DISTRICT 5   US 20 kW 72   SWY 135   US 20 kW 32   US 2	M	STP-PM 0.00	B184019	TRANSPORTATION DISTRICT 4	VARIOUS LOCATIONS	90	177.00	185.00	8.00	PAVEMENT MAINTENANCE	1,357	143	0	1,500
M   STP-SF 0.00   B185003   TRANSPORTATION DISTRICT 5   WY 290, WY 789/US 287   14   37.50   37.50   0.00   FENCING   550   58   0   608	M	STP 0.00	B184021	TRANSPORTATION DISTRICT 4	VARIOUS LOCATIONS	85	230.00	230.00	0.00	SAFETY IMPROVEMENTS	181	19	0	200
M   STP-GM 0.00   B185034   TRANSPORTATION DISTRICT 5   A   SHPHON VALVE   34   168.60   168.60   0.00   DRAINAGE REPAIR   471   49   0   520														
M   STP-GR   0.00   B189027   STATEWIDE   VARIOUS LOCATIONS   20   0.00   DRAINAGE REPAIR   471   49   0   520	M	STP-SF 0.00	B185003	TRANSPORTATION DISTRICT 5	WY 296, WY 789/US 287	14	37.50	37.50	0.00	FENCING	550	58	0	608
M														
M														
M													_	
M	M	HSIP 0.00	B189027	STATEWIDE		20	0.00	41.14	41.14	SAFETY IMPROVEMENTS	860	90	0	950
M														
M	M	HSIP 0.00	B189028	STATEWIDE	DISTRICTS 1 AND 4	26	3.45	42.04	38.59	SAFETY IMPROVEMENTS	633	67	0	700
M   PEG   0.00   PEG   1831   TRANSPORTATION DISTRICT 3   VARIOUS LOCATIONS   13   2.30   2.30   0.00   GENERAL MAINTENANCE   0   1,500   0   1,500														
M   PEG 0.00   PEG1851   TRANSPORTATION DISTRICT 5   "VARIOUS LOCATIONS   34   196.42   96.42   0.00   GENERAL MAINTENANCE   0   650   0   650				_	-						1,493			1,650
M   STP-PM 0.00   B181008   TRANSPORTATION DISTRICT 1   VARIOUS LOCATIONS   212   3.47   5.36   1.89   PAVEMENT MAINTENANCE   2,715   285   0   3,000	M		PEG1831	TRANSPORTATION DISTRICT 3		13					0	,	0	1,500
1 SCP-TC 0.00 B182023 TRANSPORTATION DISTRICT 2 VARIOUS LOCATIONS 1604 0.09 11.91 11.82 PAVEMENT RESURFACE 0 878 0 878	M	PEG 0.00	PEG1851						0.00	GENERAL MAINTENANCE	0		0	650
180 RM 34.90/US 89 RM 82.98   80   34.89   34.89   0.00   SAFETY IMPROVEMENTS   0   240   240   24	M										2,715		0	3,000
3   SSP-TO 0.00   B183033   TRANSPORTATION DISTRICT 3   ROAD CLOSURE & LUMINAIRES   80   34.89   34.89   0.00   SAFETY IMPROVEMENTS   0   240   240	1	SCP-TC 0.00	B182023	TRANSPORTATION DISTRICT 2	VARIOUS LOCATIONS	1604	0.09	11.91	11.82	PAVEMENT RESURFACE	0	878	0	878
M														
M STP-BR 0.00 B182022 TRANSPORTATION DISTRICT 2 CZP 25 88.54 88.54 0.00 STRUCTURE REPAIR 905 95 0 1,000  M HSIP 0.00 B189026 STATEWIDE DIST 1 AND 4; VARIOUS LOCATIONS ON 1-25 & 1- 90 AND ASSOCIATED VARIOUS LOCATIONS ON 1-25 & 1- 90 A	3	SSP-TO 0.00	B183033	TRANSPORTATION DISTRICT 3	ROAD CLOSURE & LUMINAIRES	80	34.89	34.89	0.00	SAFETY IMPROVEMENTS	0	240	0	240
M														
M	M	STP-BR 0.00	B182022	TRANSPORTATION DISTRICT 2		25	88.54	88.54	0.00	STRUCTURE REPAIR	905	95	0	1,000
M					DIST 1 AND 4; VARIOUS									
M	M	HSIP 0.00	B189026	STATEWIDE	LOCATIONS EPOXY STRIPING	25	12.70	12.70	0.00	SAFETY IMPROVEMENTS	704	74	0	778
M         SCP 0.00         TRFSN18         INTERSTATE 25 TO INTERSTATE 90         INTERCHANGES         25         3.70         0.00         GENERAL MAINTENANCE         0         135         0         135           M         HSIP 0.00         B179108         STATEWIDE         SIGNAL CONTROLLERS         NA         0.00         0.00         SAFETY IMPROVEMENTS         1,674         176         0         1,850           M         HSIP 0.00         B189004         VARIOUS LOCATIONS         STREETS         10         151.92         151.92         0.00         SAFETY IMPROVEMENTS         538         57         0         595           M         STIC 0.00         B189039         STATEWIDE         MANAGEMENT SYSTEM         25         12.70         12.70         0.00         STUDIES         100         25         0         1.786           M         STP 0.00         B179105         STATEWIDE         DYNAMIC MESSAGE SIGNS         NA         0.00         0.00         0.00         SAFETY IMPROVEMENTS         15,926         1,674         0         17,800           M         STP 0.00         B179106         STATEWIDE         DYNAMIC MESSAGE SIGNS         NA         0.00         0.00         0.00         SAFETY IMPROVEMENTS         15					VARIOUS LOCATIONS ON I-25 & I-									
M					90 AND ASSOCIATED									
M         HSIP 0.00         B179108         STATEWIDE         SIGNAL CONTROLLERS         NA         0.00         0.00         SAFETY IMPROVEMENTS         1,674         176         0         1,850           M         HSIP 0.00         B189004         VARIOUS LOCATIONS         STREETS         10         151.92         151.92         0.00         SAFETY IMPROVEMENTS         538         57         0         595           M         STIC 0.00         B189039         STATEWIDE         MANAGEMENT SYSTEM         25         12.70         12.70         0.00         STUDIES         100         25         0         125           M         STP 0.00         B179105         STATEWIDE         DYNAMIC MESSAGE SIGNS         NA         0.00         0.00         ITS         1,616         170         0         1,786           M         STP 0.00         B179106         STATEWIDE         WYOLINK TOWERS         NA         0.00         0.00         SAFETY IMPROVEMENTS         15,926         1,674         0         17,600           W         STP 0.00         B179106         STATEWIDE         WYOLINK TOWERS         NA         0.00         0.00         SAFETY IMPROVEMENTS         15,926         1,674         0         17,600 </td <td>M</td> <td>SCP 0.00</td> <td>TRFSN18</td> <td>INTERSTATE 25 TO INTERSTATE 90</td> <td>INTERCHANGES</td> <td>25</td> <td>3.70</td> <td>3.70</td> <td>0.00</td> <td>GENERAL MAINTENANCE</td> <td>0</td> <td>135</td> <td>0</td> <td>135</td>	M	SCP 0.00	TRFSN18	INTERSTATE 25 TO INTERSTATE 90	INTERCHANGES	25	3.70	3.70	0.00	GENERAL MAINTENANCE	0	135	0	135
M					VARIOUS LOCATIONS									
M         HSIP 0.00         B189004         VARIOUS LOCATIONS         STREETS         10         151.92         151.92         0.00         SAFETY IMPROVEMENTS         538         57         0         595           M         STIC 0.00         B189039         STATEWIDE         MANAGEMENT SYSTEM         25         12.70         12.70         0.00         STUDIES         100         25         0         125           M         STP 0.00         B179105         STATEWIDE         DYNAMIC MESSAGE SIGNS         NA         0.00         0.00         ITS         1,616         170         0         1,786           M         STP 0.00         B179106         STATEWIDE         WYOLINK TOWERS         NA         0.00         0.00         SAFETY IMPROVEMENTS         15,926         1,674         0         17,600           * HIGH RISK RURAL ROAD LPA UW TECHNOLOGY TRANFSER         * HIGH RISK RURAL ROAD LPA UW TECHNOLOGY TRANFSER         * HIGH RISK RURAL ROAD LPA UW TECHNOLOGY TRANFSER         * HIGH RISK RURAL ROAD LPA UW TECHNOLOGY TRANFSER         * HIGH RISK RURAL ROAD LPA UW TECHNOLOGY TRANFSER         * HIGH RISK RURAL ROAD LPA UW TECHNOLOGY TRANFSER         * HIGH RISK RURAL ROAD LPA UW TECHNOLOGY TRANFSER         * HIGH RISK RURAL ROAD LPA UW TECHNOLOGY TRANFSER         * HIGH RISK RURAL ROAD LPA UW TECHNOLOGY TRANFSER         * HIGH RISK RURAL ROAD LPA UW TECHNOLOGY TRANFSER </td <td>M</td> <td>HSIP 0.00</td> <td>B179108</td> <td>STATEWIDE</td> <td>SIGNAL CONTROLLERS</td> <td>NA</td> <td>0.00</td> <td>0.00</td> <td>0.00</td> <td>SAFETY IMPROVEMENTS</td> <td>1,674</td> <td>176</td> <td>0</td> <td>1,850</td>	M	HSIP 0.00	B179108	STATEWIDE	SIGNAL CONTROLLERS	NA	0.00	0.00	0.00	SAFETY IMPROVEMENTS	1,674	176	0	1,850
M					GILLETTE AND JACKSON									
M         STIC 0.00         B189039         STATEWIDE         MANAGEMENT SYSTEM         25         12.70         12.70         0.00         STUDIES         100         25         0         125           M         STP 0.00         B179105         STATEWIDE         DYNAMIC MESSAGE SIGNS         NA         0.00         0.00         ITS         1,616         170         0         1,786           M         STP 0.00         B179106         STATEWIDE         WYOLINK TOWERS         NA         0.00         0.00         SAFETY IMPROVEMENTS         15,926         1,674         0         17,600           * HIGH RISK RURAL ROAD LPA UW TECHNOLOGY TRANFSER         * HIGH RISK RURAL ROAD LPA UW TECHNOLOGY TRANFSER         * WYOLINK TOWERS         NA         0.00         0.00         SAFETY IMPROVEMENTS         15,926         1,674         0         17,600	M	HSIP 0.00	B189004	VARIOUS LOCATIONS	STREETS	10	151.92	151.92	0.00	SAFETY IMPROVEMENTS	538	57	0	595
M         STP 0.00         B179105         STATEWIDE         DYNAMIC MESSAGE SIGNS         NA 0.00         0.00 ITS         1,616         170 0         1,786           M         STP 0.00         B179106         STATEWIDE         WYOLINK TOWERS         NA 0.00 0.00 0.00 SAFETY IMPROVEMENTS         15,926 1,674 0 17,600           * HIGH RISK RURAL ROAD LPA UW TECHNOLOGY TRANFSER         * HIGH RISK RURAL ROAD LPA UW TE					PAPERLESS CONSTRUCTION									
M STP 0.00 B179106 STATEWIDE WYOLINK TOWERS NA 0.00 0.00 SAFETY IMPROVEMENTS 15,926 1,674 0 17,600  * HIGH RISK RURAL ROAD LPA UW TECHNOLOGY TRANFSER	M		B189039	STATEWIDE	MANAGEMENT SYSTEM			12.70			100		0	125
* HIGH RISK RURAL ROAD LPA UW TECHNOLOGY TRANFSER	M		B179105	STATEWIDE		NA	0.00	0.00	0.00	ITS	1,616	170	0	1,786
TECHNOLOGY TRANFSER	M	STP 0.00	B179106	STATEWIDE	WYOLINK TOWERS	NA	0.00	0.00	0.00	SAFETY IMPROVEMENTS	15,926	1,674	0	17,600
					* HIGH RISK RURAL ROAD LPA UW									
M   HRRR 0.00   HRRR018   STATEWIDE   CENTER   NA   0.00   0.00   SAFETY IMPROVEMENTS   181   19   0   200														
	M	HRRR 0.00	HRRR018	STATEWIDE	CENTER	NA	0.00	0.00	0.00	SAFETY IMPROVEMENTS	181	19	0	200

FY TOTAL: 201.38 55,891 9,479 293 65,663



Various Fiscal Year 2018

### **Transit Projects**

Trans Comm				Funding			Cost \$1000			
Dist	Location	Eligible Provider		Source	Character of Work	Federal	State	Other	Total	
	VARIOUS	SECTION 5311 TRANSIT PROGRAM		5311	CAPITAL/OPERATING/ADMIN/PM	4,745	0	2,824	7,569	
	VARIOUS	CARRYOVER FY17		5311	CAPITAL/OPERATING/ADMIN/PM	325	0	0	325	
	VARIOUS	WYOMING PUBLIC TRANSIT		STATE	CAPITAL/OPERATING/ADMIN/PM	0	1,306	860	2,166	
	VARIOUS	CARRYOVER FY17		STATE	CAPITAL/OPERATING/ADMIN/PM	0	200	0	200	
	VARIOUS	SECTION 5310 PROGRAM - STATEWIDE		5310	VEHICLES/MOBILITY MGMT/OPER	210	93	198	501	
	VARIOUS	CARRYOVER		5310	VEHICLES/MOBILITY MGMT/OPER	82	0	0	82	
	VARIOUS	SECTION 5310 PROGRAM - URBAN		5310	VEHICLES/MOBILITY MGMT/OPER	217	102	44	363	
	VARIOUS	SECTION 5310 PROGRAM - URBAN CARRYOVER		5310	VEHICLES/MOBILITY MGMT/OPER	107	0	0	107	
	VARIOUS	STATE ADMINISTRATION		5311	ADMINISTRATION	633	0	0	633	
	VARIOUS	RTAP PROGRAM		5311	STATEWIDE TRAINING	99	0	0	99	
	VARIOUS	INTERCITY BUS PROGRAM		5311f	CONTRACT-SERVICE & MRKTG	949	0	810	1,759	
	VARIOUS	FY17		5311f	CONTRACT-SERVICE & MRKTG	106	0	0	106	
	VARIOUS	SECTION 5305d - METROPOLITAN PLANNING		5305d	OPERATING/ADMIN	430	0	45	476	
	VARIOUS	SECTION 5305e - STATEWIDE PLANNING		5305e	PLANNING	287	0	30	317	
	VARIOUS	STATEWIDE		5339	CAPITAL/BUS FACILITIES	3,175	0	794	3,969	
	VARIOUS	SECTION 5339 CAPITAL PROGRAM - URBAN		5339	CAPITAL/BUS FACILITIES	287	0	72	358	

FY TOTAL: 11,650 1,701 5,678 19,028



### **Various**

Transportation Projects

Fiscal Year 2019

Trans Comm						Begin	End				Cost	\$1000	
Dist	Project		General Location	Detail Location	LRS ID	RM	RM	Length	Character of Work	Federal	State	Other	Total
				VARIOUS LOCATIONS									
5	STP-RF 0.00	B195010	TRANSPORTATION DISTRICT 5	RIGHT OF WAY FENCING	31	56.50	62.50	6.00	FENCING	1,086	114	0	1,200
M	STP-PM 0.00	B183013	TRANSPORTATION DISTRICT 3	VARIOUS LOCATIONS	10	97.08	97.25	0.17	PAVEMENT RESURFACE	2,262	238	0	2,500
M	STP-PM 0.00	B183015	TRANSPORTATION DISTRICT 3	VARIOUS LOCATIONS	80	0.00	28.00	28.00	PAVEMENT MAINTENANCE	1,313	138	0	1,451
				STRUCTURE NO. EAI, EAJ, BUY,									
M	NHPP-BR 0.00	B191004	TRANSPORTATION DISTRICT 1	ABE, ABF	180	9.37	9.37	0.00	STRUCTURE REPAIR	3,167	333	0	3,500
M	STP-PM 0.00	B191011	TRANSPORTATION DISTRICT 1	VARIOUS LOCATIONS	23	401.96	401.96	0.00	PAVEMENT RESURFACE	1,357	143	0	1,500
M	STP-PM 0.00	B191012	TRANSPORTATION DISTRICT 1	VARIOUS LOCATIONS	23.	401.96	401.96	0.00	PAVEMENT MAINTENANCE	452	48	0	500
M	STP-PM 0.00	B191013	TRANSPORTATION DISTRICT 1	VARIOUS LOCATIONS	23			0.00	PAVEMENT MAINTENANCE	633	67	0	700
M	STP-PM 0.00	B191014	TRANSPORTATION DISTRICT 1	VARIOUS LOCATIONS	23	401.96	401.96	0.00	PAVEMENT MAINTENANCE	1,810	190	0	2,000
				STRUCTURE NO. DEZ, DDA, DCR,									
M	STP-BR 0.00	B192017	TRANSPORTATION DISTRICT 2	DCP, ACE, CZK, CZI, CZJ, AFM	254				STRUCTURE REPAIR	1,131	119	0	1,250
	STP-PM 0.00	B193018	TRANSPORTATION DISTRICT 3	VARIOUS LOCATIONS	13		2.30		PAVEMENT MAINTENANCE	3,077	323	0	3,400
M	STP-PM 0.00	B193019	TRANSPORTATION DISTRICT 3	VARIOUS LOCATIONS	13	2.30	2.30	0.00	PAVEMENT MAINTENANCE	1,810	190	0	2,000
				VARIOUS LOCATIONS VARIABLE									
				SPEED LIMIT/WEB CAM FLASHING									
M		B193020	TRANSPORTATION DISTRICT 3	SIGNS/ROAD WEATHER INFO	352			0.50		905	95	0	1,000
		B194021	TRANSPORTATION DISTRICT 4	VARIOUS LOCATIONS	334		0.00		PAVEMENT RESURFACE	905	95	0	1,000
M		B194022	TRANSPORTATION DISTRICT 4	VARIOUS LOCATIONS	334		0.00		PAVEMENT MAINTENANCE	679	71	0	750
		B194023	TRANSPORTATION DISTRICT 4	VARIOUS LOCATIONS	334		0.00		SAFETY IMPROVEMENTS	271	29	0	300
M	STP-BR 0.00	B195008	TRANSPORTATION DISTRICT 5	VARIOUS LOCATIONS	34	196.42	196.42	0.00	STRUCTURE REPAIR	1,810	190	0	2,000
M	STP-GM 0.00	B195009	TRANSPORTATION DISTRICT 5	VARIOUS LOCATIONS; DMS SIGNS	34			0.00		1,335	140	0	1,475
		B195016	TRANSPORTATION DISTRICT 5	VARIOUS LOCATIONS	34				PAVEMENT MAINTENANCE	452	48	0	500
M	HSIP 0.00	B199002	STATEWIDE	VARIOUS LOCATIONS	25	12.70	12.70	0.00	SAFETY IMPROVEMENTS	1,380	145	0	1,525
				VARIOUS LOCATIONS IN DISTRICT									
M	HSIP 0.00	B199003	STATEWIDE	2 AND 4	85				SAFETY IMPROVEMENTS	1,403	147	0	1,550
M	HSIP 0.00	B199005	STATEWIDE	VARIOUS LOCATIONS	14	24.41	68.15		SAFETY IMPROVEMENTS	860	90	0	950
M		B199006	STATEWIDE	VARIOUS LOCATIONS	101	0.00	9.12		SAFETY IMPROVEMENTS	633	67	0	700
M		B199007	STATEWIDE	VARIOUS LOCATIONS	25		12.70		SAFETY IMPROVEMENTS	611	64	0	675
M	PEG 0.00	PEG1931	TRANSPORTATION DISTRICT 3	* VARIOUS LOCATIONS	13		2.30		GENERAL MAINTENANCE	0	1,500	0	1,500
M	PEG 0.00	PEG1951	TRANSPORTATION DISTRICT 5	* VARIOUS LOCATIONS	34	196.42	196.42	0.00	GENERAL MAINTENANCE	0	1,000	0	1,000

FY TOTAL: 87.53 29,342 5,584 0 34,926

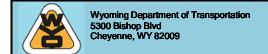


#### **Various**

Transportation Projects Fiscal Year 2020

Trans Comm						Begin	End				Cost	\$1000	
Dist	Project		General Location	Detail Location	LRS ID	RM	RM	Length	Character of Work	Federal	State	Other	Total
5	STP-PM 0.00	B205013	TRANSPORTATION DISTRICT 5	* VARIOUS LOCATIONS	34	196.42	196.42	0.00	PAVEMENT MAINTENANCE	452	48	0	500
М	STP-PM 0.00	B201001	TRANSPORTATION DISTRICT 1	* VARIOUS LOCATIONS	23	401.96	401.96	0.00	PAVEMENT RESURFACE	1,357	143	0	1,500
M	STP-PM 0.00	B201002	TRANSPORTATION DISTRICT 1	* VARIOUS LOCATIONS	23	401.96	401.96	0.00	PAVEMENT MAINTENANCE	452	48	0	500
M	STP-PM 0.00	B201003	TRANSPORTATION DISTRICT 1	* VARIOUS LOCATIONS	23	401.96	401.96	0.00	PAVEMENT MAINTENANCE	1,918	202	0	2,120
M		B201004	TRANSPORTATION DISTRICT 1	* VARIOUS LOCATIONS	23	401.96	401.96	0.00	PAVEMENT MAINTENANCE	633	67	0	700
		B201005	TRANSPORTATION DISTRICT 1	* VARIOUS LOCATIONS	23			0.00	STRUCTURE REPAIR	1,556	164	0	1,720
M	STP-BR 0.00	B201006	TRANSPORTATION DISTRICT 1	* VARIOUS LOCATIONS	23	401.96	401.96	0.00	STRUCTURE REPAIR	1,357	143	0	1,500
M	HSIP 0.00	B201007	TRANSPORTATION DISTRICT 1	*	23	401.96	401.96	0.00	SAFETY IMPROVEMENTS	244	26	0	270
M		B202008	TRANSPORTATION DISTRICT 2	* VARIOUS LOCATIONS	25				PAVEMENT RESURFACE	1,085	114	0	1,199
M	STP-PM 0.00	B202009	TRANSPORTATION DISTRICT 2	* VARIOUS LOCATIONS	25	186.79	186.79	0.00	PAVEMENT MAINTENANCE	905	95	0	1,000
				* STRUCTURE NO. CZT, ACI, ACO,									
М	STP-BR 0.00	B202010	TRANSPORTATION DISTRICT 2	DCO, DCQ, CZJ, CZP, CEY, DZQ	25	39.24	39.24	0.00	STRUCTURE REPAIR	4,796	504	0	5,300
М	STP-PM 0.00	B202011	TRANSPORTATION DISTRICT 2	* VARIOUS LOCATIONS	25	186.79	186.79	0.00	PAVEMENT MAINTENANCE	1,357	143	0	1,500
М	HSIP 0.00	B202012	TRANSPORTATION DISTRICT 2	*	25	186.79	186.79	0.00	SAFETY IMPROVEMENTS	244	26	0	270
М	STP-PM 0.00	B203016	TRANSPORTATION DISTRICT 3	* VARIOUS LOCATIONS	13	2.30	2.30	0.00	PAVEMENT MAINTENANCE	2,389	251	0	2,640
M	STP-PM 0.00	B203017	TRANSPORTATION DISTRICT 3	* VARIOUS LOCATIONS	13	2.30	2.30	0.00	PAVEMENT MAINTENANCE	1,658	174	0	1,832
М	STP-PM 0.00	B203018	TRANSPORTATION DISTRICT 3	* VARIOUS LOCATIONS	13	2.30	2.30	0.00	PAVEMENT RESURFACE	3,011	316	0	3,327
				* STRUCTURE NO. BOP, BSH, CVI,									
3	STP-BR 0.00	B203019	TRANSPORTATION DISTRICT 3	BRK, BQT, BQU, CRV, FCJ	10	153.98	153.98	0.00	STRUCTURE REPAIR	1,015	107	0	1,122
				* STRUCTURE NO. APQ, APP, ARF,									
2	STP-BR 0.00	B203020	TRANSPORTATION DISTRICT 3	ARE, CWL, CVL, CXU, BKC	1900	0.54	0.54	0.00	STRUCTURE REPAIR	3,036	319	0	3,355
M	HSIP 0.00	B203021	TRANSPORTATION DISTRICT 3	* VARIOUS LOCATIONS	13	2.30	2.30	0.00	SAFETY IMPROVEMENTS	244	26	0	270
		B204022	TRANSPORTATION DISTRICT 4	* VARIOUS LOCATIONS	334	0.00	0.00	0.00	PAVEMENT RESURFACE	905	95	0	1,000
		B204023	TRANSPORTATION DISTRICT 4	* VARIOUS LOCATIONS	334	0.00	0.00		PAVEMENT MAINTENANCE	452	48	0	500
M	STP-GM 0.00	B204024	TRANSPORTATION DISTRICT 4	* VARIOUS LOCATIONS	334	0.00	0.00	0.00	SAFETY IMPROVEMENTS	136	14	0	150
				* STRUCTURE NO. BBU, BCM,									
				BCO, BCQ BFC, BFG, BCN, BCP,									
M		B204025	TRANSPORTATION DISTRICT 4	BDZ, BFF, DHR, FQA	90				STRUCTURE REPAIR	3,154	331	0	3,485
		B204026	TRANSPORTATION DISTRICT 4	* VARIOUS LOCATIONS	334		0.00		DRAINAGE REPAIR	2,262	238	0	2,500
M	HSIP 0.00	B204027	TRANSPORTATION DISTRICT 4	* VARIOUS LOCATIONS	334	0.00	0.00	0.00	SAFETY IMPROVEMENTS	244	26	0	270
				* STRUCTURE NO. DIY, CYU, CCB,									
M	STP-BR 0.00	B205014	TRANSPORTATION DISTRICT 5	BRM, CJI, CXC	34	196.42	196.42	0.00	STRUCTURE REPAIR	2,968	312	0	3,280
				* VARIOUS LOCATIONS									
M	HSIP 0.00	B205015	TRANSPORTATION DISTRICT 5	THERMOPLASTIC MARKINGS	34	196.42	196.42	0.00	SAFETY IMPROVEMENTS	244	26	0	270
				* VARIOUS LOCATIONS									
M		B209028	STATEWIDE	EPOXY STRIPING	25				SAFETY IMPROVEMENTS	1,098	115	0	1,213
M		B209029	STATEWIDE	* VARIOUS LOCATIONS	25	12.70			SAFETY IMPROVEMENTS	814	86	0	900
M	HSIP 0.00	B209030	STATEWIDE	* VARIOUS LOCATIONS	25	12.70	12.70	0.00	SAFETY IMPROVEMENTS	407	43	0	450

FY TOTAL: 0.00 40,393 4,250 0 44,643



#### **Various**

Fiscal Year 2021 **Transportation Projects** 

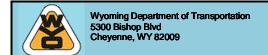
Trans Comm	m Project					Begin End				Cost \$1000			
Dist			General Location	Detail Location	LRS ID	RM	RM	Length	Character of Work	Federal	State	Other	Total
2	STP 0.00	P181007	CRESTON JUNCTION TO BAGGS	I-80 JUNCTION SOUTH	18	0.00	10.00	10.00	PAVEMENT REHABILITATION	3,947	415	0	4,362
5	STP-RF 0.00	B215001	TRANSPORTATION DISTRICT 5	* VARIOUS LOCATIONS; SOUTH END OF DISTRICT; FENCING	20	90.40	95.29	4.89	FENCING	452	48	0	500
M	STP-BR 0.00	B212002	TRANSPORTATION DISTRICT 2	* STRUCTURE NO. AFJ, AFU, AFT, AGB, AGY, BMA, AHM, CWZ, ADQ, ACQ, CUE	25	137.41	137.41	0.00	STRUCTURE REPAIR	5,488	577	0	6,065
М	STP-BR 0.00	B214003	TRANSPORTATION DISTRICT 4	* STRUCTURE NO. BMS, BFS, CFW, DHZ, CRA, CFG, BJH, BJL, DHU, DHY, DHN, CDR, BGE, BJP	60	22.89	22.89	0.00	STRUCTURE REPAIR	4,954	521	0	5,475
М	STP-BR 0.00	B215004	TRANSPORTATION DISTRICT 5	* STRUCTURE NO. EWJ, CCE, FDF, CBW, EWN	30		79.61		STRUCTURE REPAIR	1,882	198	0	_,
FY TOTAL: 14.89							16,723	1,759	0	18,482			

**Transportation Projects** 

Fiscal Year 2022

Trans Comm	m					Begin End					Cost \$1000		
Dist	Project		General Location	Detail Location	LRS ID	RM	RM	Length	Character of Work	Federal	State	Other	Total
				* STRUCTURE NO. AEE, CZX, CZW,									
M	STP-BR 0.00	B222001	TRANSPORTATION DISTRICT 2	ADA, DCE, AJG	25	126.13	126.13	0.00	STRUCTURE REPAIR	4,018	422	0	4,440
				* STRUCTURE NO. EOP, BFE, DAL,									
				DAU, BIT, BBT, BFR, DAK, BIS, FPA,									
M	STP-BR 0.00	B224002	TRANSPORTATION DISTRICT 4	DGD, CUO, DBD	90	1.79	1.79	0.00	STRUCTURE REPAIR	4,389	461	0	4,850
				* STRUCTURE NO. CPX, CXK, CXL,									
M	STP-BR 0.00	B225003	TRANSPORTATION DISTRICT 5	CXM, DDC, FJC, CAH	15	16.13	16.13	0.00	STRUCTURE REPAIR	2,434	256	0	2,690
						EVI	OTAL :	0.00		10 0/1	1 120	0	11 000

FY TOTAL: 0.00 0 11,980



### **Various**

Transportation Projects Fiscal Year 2023

Trans Comm	mm					Begin	End			Cost \$1000			
Dist	Project		General Location	Detail Location	LRS ID	RM	RM	Length	Character of Work	Federal	State	Other	Total
5	NHPP 142.00	N343045	THERMOPOLIS TO WORLAND	* SLOPE FLATTENING	34	142.00	148.00	6.00	GRADING	1,810	190	0	2,000
M	STP-BR 0.00	B232001	TRANSPORTATION DISTRICT 2	* STRUCTURE NO. DCS, DCU, ADG, ADI, ADL, BUC, BUD, ACF, DCN, DCT, DCY, AKH, AKI, DFE, DFL, FDC, CNW	21	57.62	57.62	0.00	STRUCTURE REPAIR	7,619	801	0	8,420
				* STRUCTURE NO. EWU, DBJ, DAI,									
M	STP-BR 0.00	B234002	TRANSPORTATION DISTRICT 4	BGO, LIM, DIJ, CHL	36	47.00	47.00	0.00	STRUCTURE REPAIR	5,660	595	0	6,255
М	STP-BR 0.00	B235003	TRANSPORTATION DISTRICT 5	* STRUCTURE NO. FUV	1502	100.53	100.53	0.00	STRUCTURE REPAIR	2,090	220	0	2,310

FY TOTAL: 6.00 17,179 1,806 0 18,985