# DRAFT

2019

State

Transportation
Improvement
Program

#### **Albany County**

**Transportation Projects** 

Fiscal	Year: 2019

Trans Comm	Proie	ot	General Location	Detail Location	LRS ID	Begin	End	Length	Character of Work		Cost	\$1000	
Dist	Proje	Ci	General Location	Detail Location	בונס וט	RM	RM	Lengin	Character of Work	Federal	State	Other	Total
2	NHPPI 330.24	1805172	II ABAMIE IO CHEVENNE	COUNTY LINE WEST STRUCTURE NO. AXZ, AYA	80	330.24	336.60	6.36	PAVEMENT REHABILITATION	5,603	437	0	6,040
2	NHPPI 291.46	1805174	RAWLINS TO LARAMIE	HERRICK LANE TO QUEALY DOME EAST STRUCTURE NO. AWQ, AWR	80	291.46	299.50	8.04	PAVEMENT REHABILITATION	9,534	744	0	10,278
2	SCP-TC 22.16	P261030		HARMONY-MOUNTAIN HOME/WY 230 STRUCTURE NO. CIH	26	22.16	33.04	10.88	PAVEMENT REHABILITATION	0	4,422	0	4,422
2	STP 328.52	P551021	LARAMIE	GRAND AVENUE/3RD STREET TO 15TH STREET	55	328.52	329.32	0.81	PAVEMENT REHABILITATION	2,344	246	0	2,590

FY TOTAL: 26.09 \$17,481 \$5,849 \$0 \$23,330

**Transit Projects** 

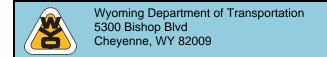
Fiscal Year: 2019

								Cost	\$1000	
Trans Comm Dist	Proje	ect	General Location	Eligible Provider	Funding Source	Character of Work	Federal	State	Other	Total
2				EPPSON CENTER FOR SENIORS, INC.	STATE	OPERATING/ADMIN/MAINT	0	68	36	104
1	FTA	FT19002	LARAMIE	UNIVERSITY OF WYOMING	5311	OPERATING/ADMIN/MAINT	1,500	0	928	2,428
2	FTA	FT19066	LARAMIE	UNIVERSITY OF WYOMING		PURCHASE FOUR HEAVY-DUTY BUSES	608	0	152	760
<u> </u>	•				FY TOTAL:		\$2,108	\$68	\$1,116	\$3,292

Aeronautics Projects
Fiscal Year: 2019

Aero Comm	Proje	-4	General Location		Character of Work		Cost	\$1000	
Dist	Proje	ect	General Location		Character of Work	Federal	State	Other	Total
1	AERO	ALAR27D	LARAMIE		BUILDINGS	0	2,250	1,500	3,750
1	AERO	ALAR27E	LARAMIE		BUILDINGS	1,000	40	27	1,067

FY TOTAL: \$1,000 \$2,290 \$1,527 \$4,817



#### **Albany County**

**Transportation Projects** 

Ficcol	Year:	2020
FISCA	i rear:	/U/U

Trans Comm						Begin	End				Cost \$	1000	
Dist	Proj	ect	General Location	Detail Location	LRS ID	RM	RM	Length	Character of Work	Federal	State	Other	Total
')	SCP-TC 0.10	0104064	LARAMIE	HERRICK LANE/WY 12	104	0.10	12.18	12.08	PAVEMENT REHABILITATION	0	3,418	0	3,418
')	NHPPI 319.00	I805178	LARAMIE TO CHEYENNE	TELEPHONE CANYON STRUCTURE NO. BLJ	80	319.00	324.00	5.00	STRUCTURE REPAIR	3,562	278	0	3,840
2	HSIP 280.90	1805181	TRANSPORTATION DISTRICT 1	I-80/SIGN UPGRADE	80	280.90	336.60	55.70	SAFETY IMPROVEMENTS	835	65	0	900
	SCP-TC 11.50	P261029	LARAMIE TO WOODS LANDING	HARMONY/WY 230	26	11.50	22.16	10.66	PAVEMENT REHABILITATION	0	4,811	0	4,811
	•		•			FY T	OTAL:	83.44		\$4.397	\$8.572	\$0	\$12.969

**Aeronautics Projects** 

Fiscal Year: 2020

Aero Comm							Cost \$	1000	
Dist	Dist Project		ject General Location		Character of Work	Federal	State	Other	Total
1	AERO	ALAR27F	LARAMIE		BUILDINGS	1,000	40	27	1,067
				FY TOTAL:		\$1,000	\$40	\$27	\$1.067

**Transportation Projects** 

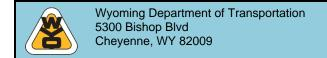
Fiscal Year: 2021

Trans Comm		Project General Location		Detail Location LE		Begin	End				Cost \$	1000	
Dist	Proje	ect	General Location	Detail Location	LRS ID	RM	RM	Length	Character of Work	Federal	State	Other	Total
2	NHPPI 282.65	I805177		QUEALY DOME WEST STRUCTURE NO. AWE, AWF, AWH, AWI	80	282.65	291.46	8.81	PAVEMENT REHABILITATION	10,890	850	0	11,740
2	STP 327.37	N232067		3RD STREET/CURTIS STREET- BOSWELL DRIVE	23	327.37	400.80	73.43	PAVEMENT REHABILITATION	4,355	458	0	4,813
						FY T	OTAL:	82.24		\$15,245	\$1,308	\$0	\$16,553

**Aeronautics Projects** 

Fiscal Year: 2021

						_				
	ero Comm							Cost \$	1000	
Ĺ	Dist	Proj	ect	General Location		Character of Work	Federal	State	Other	Total
	1	AERO	ALA002A	LARAMIE		AIRPORT EQUIPMENT	0	630	70	700
	1	AERO	ALA003A	LARAMIE		PLANNING STUDY	600	24	16	640



#### **Albany County**

Aeronautics Projects Fiscal Year: 2021

Aero Comm						Cost \$	1000	
Dist	Project	General Location		Character of Work	Federal	State	Other	Total
	•		FY TOTAL:		\$600	\$654	\$86	\$1,340

Transportation Projects

Fiscal Year: 2022

Trans Comm						Begin	End				Cost \$	1000	
Dist	Proj	ect	General Location	Detail Location	LRS ID	RM	RM	Length	Character of Work	Federal	State	Other	Total
2	STP 0.00	0105014	MCFADDEN TO ROCK RIVER	ALBANY COUNTY SECTION/WY 13 STRUCTURE NO. CIV	105	0.00	8.04	8.04	PAVEMENT REHABILITATION	3,740	393	0	4,133
	SCP-TC 0.00	0109026	BOSLER TO WHEATLAND	WY 34	109	0.00	9.70	9.70	PAVEMENT REHABILITATION	0	4,103	0	4,103
	STPU-LA 0.00	4206001	LARAMIE	BILL NYE/BOULDER AVENUE TO 15TH CORTHELL AVENUE/WHITMAN TO BILL NYE AVENUE	4206	0.00	0.00	0.00	NEW CONSTRUCTION	581	0	61	642
	NHPPI 310.00	I805175	LARAMIE	CURTIS STREET-THIRD STREET STRUCTURE NO. AXD, AXE, AXJ, AXK, LBL, LBM	80	310.00	313.80	3.80	PAVEMENT REHABILITATION	3,502	273	0	3,775
2	NHPPI 324.01	l805179	LARAMIE TO CHEYENNE	VEDAUWOO WEST STRUCTURE NO. AXU, AXV, AXW, AXX	80	324.01	330.24	6.23	PAVEMENT REHABILITATION	6,435	502	0	6,937
1						FY T	OTAL:	27.77		\$14,258	\$5,271	\$61	\$19,590

Aeronautics Projects

Fiscal Year: 2022

Aero Comm		Project General Location		Project General Location						
Dist	Proj	ect	General Location			Character of Work	Federal	State	Other	Total
1	AERO	ALA005A	LARAMIE			AIRPORT EQUIPMENT	0	270	30	300
1	AERO	ALA006A	LARAMIE			PAVEMENT MAINTENANCE	0	700	78	778
1	AERO	ALA007A	LARAMIE			PAVEMENT	200	8	5	213
	•		•		FY TOTAL:		\$200	\$978	\$113	\$1,291

#### **Albany County**

Transportation Projects

Fiscal Year: 2023

Trans Comm						Begin	End				Cost \$	1000	
Dist	Proje	ect	General Location	Detail Location	LRS ID	RM	RM	Length	Character of Work	Federal	State	Other	Total
2	STP-BR 0.00	B231005	TRANSPORTATION DISTRICT 1	* STRUCTURE NO. BUY, DJM	103	26.76	26.76	0.00	STRUCTURE REPAIR	905	95	0	1,000
2	NHPPI-BR 310.45	l805171		CURTIS STREET INTERCHANGE/I-80 STRUCTURE NO. CXZ	80	310.45	310.45	0.00	BRIDGE REPLACEMENT	6,775	529	0	7,304
2	SCP-TC 3.45	P261034	LARAMIE TO WOODS LANDING	LAKE HATTIE SECTION/WY 230	26	3.45	11.50	8.05	PAVEMENT REHABILITATION	0	4,114	0	4,114

FY TOTAL: 8.05 \$7,680 \$4,738 \$0 \$12,418

**Aeronautics Projects** 

Fiscal Year: 2023

Aero Comm								Cost \$	1000	
Dist	Project		General Location			Character of Work	Federal	State	Other	Total
1	AERO	ALA007B	LARAMIE			PAVEMENT	2,200	88	59	2,347
	FY TOTAL:					\$2,200	\$88	\$59	\$2,347	

Transportation Projects Fiscal Year: 2024

Trans Comm						Begin	End				Cost \$	1000	
Dist	Project	ect	General Location	Detail Location	LRS ID	RM	RM	Length	Character of Work	Federal	State	Other	Total
2	STP 317.99	P232068	LARAMIE TO BOSLER	* LARAMIE NORTH/US 30	23	317.99	327.35	9.36	PAVEMENT REHABILITATION	1,860	196	0	2,056
						EV T	OTAL .	0.36		\$1.860	\$106	40	\$2.056

#### **Albany County**

Transportation Projects

Trans Comm				<b>5</b>		Begin	End				Cost \$	1000	
Dist	Project		General Location	Detail Location	LRS ID	RM	RM	Length	Character of Work	Federal	State	Other	Total
	NHPPI 323.00	I805182		SUMMIT INTERCHANGE TO I-25 CHEYENNE	80	323.00	359.60	36.60	ADDITIONAL LANES	1,391	109	0	1,500
						FY :	TOTAL:	36.60		\$1,391	\$109	\$0	\$1,500

5 of 101 WYCN009

Fiscal Year: 2019

### **Big Horn County**

Transportation	on Projects										F	iscal Ye	ar: 2019
Trans Comm Dist	Proje	ct	General Location	Detail Location	LRS ID	Begin RM	End RM	Length	Character of Work	Federal	Cost State	\$1000 Other	Total
5	STP 19.20	0201018	MANDERSON TO HYATTVILLE	ALKALI CREEK SECTION	201	19.20		2.89	PAVEMENT REHABILITATION	1,052	111	0 Other	1,163
5	SCP 0.00	0201019	MANDERSON TO HYATTVILLE	MANDERSON-HYATTVILLE/WY 31 STRUCTURE EAST OF MANDERSON	201	5.49	5.49	0.00	DRAINAGE REPAIR	0	105	0	105
5	NHPP-GM 187.75	B145005	MANDERSON TO BASIN	US 16 & 20 BETWEEN MANDERSON AND BASIN	34	187.75	188.04	0.29	GRADING	1,044	110	0	1,154
5	CMP-RF 0.37	B195025	TRANSPORTATION DISTRICT 5	WY 36	207	0.37	3.13	2.76	FENCING	0	96	0	96
5	NHPP 24.34	DR52090	SHELL TO BURGESS JUNCTION	US 14	37	24.34	24.40	0.06	SLIDE REPAIR	230	24	0	254
5	NHPP 230.00	N345108	GREYBULL TO LOVELL	LOVELL SOUTH	34	230.00	235.80	5.80	PAVEMENT REHABILITATION	1,593	167	0	1,760
5	SCP-TC 15.08	N371037	SHELL TO BURGESS JUNCTION	SHELL EAST	37	15.08	19.63	4.55	PAVEMENT REHABILITATION	0	2,245	0	2,245
				•		FY	TOTAL:	16.35		\$3,919	\$2,858	\$0	\$6,777

Communicat	tions Project	S									F	iscal Ye	ar: 2019
Trans Comm	I Project I General Location I Detail Location I LRS ID I I Length I Character of Work										Cost	\$1000	
Dist	110,6		General Eccation	Detail Location	LINGID	RM	RM	Lengin	Character of Work	Federal	State	Other	Total
5	STP 0.00	WLNK003	BIG HORN COUNTY	* NORTHERN REGION OF BIG HORN COUNTY ALONG US 14A	NA	0.00	0.00	0.00	SAFETY IMPROVEMENTS	293	31	0	324
5	STP 0.00	WLNK004	GREYBULL	* EAST OF GREYBULL ALONG US 14	NA	0.00	0.00	0.00	SAFETY IMPROVEMENTS	293	31	0	324
						FY T	ΓΩΤΔΙ ·	0.00		\$586	\$62	\$0	\$648

Transit Proje	cts							F	iscal Ye	ar: 2019
T				F11.71.1.	<b>-</b>			Cost	\$1000	
Trans Comm Dist	Dist Project	ect	General Location	Eligible Provider	Funding Source	Character of Work	Federal	State	Other	Total
5	FTA	FT19003		NORTH BIG HORN SENIOR CENTER, INC.	STATE	OPERATING/ADMIN/MAINT	0	51	28	79
5	FTA	FT19004		SOUTH BIG HORN SENIOR CENTER, INC.	STATE	OPERATING/ADMIN/MAINT	0	60	36	96
					FY TOTAL:		\$0	\$111	\$64	\$175

<b>Aeronautics</b>	Projects						F	iscal Ye	ar: 2019
Aero Comm	Proje	Character of Work		Cost	\$1000				
Dist		;Cl	General Location		Character of Work	Federal	State	Other	Total
4	AERO	AGE001A	GREYBULL		PAVEMENT MAINTENANCE	0	410	46	456

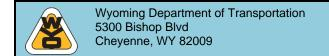
6 of 101

### **Big Horn County**

Aeronautics Projects Fiscal Year: 2019

Aero Comm	Drais		General Location			Character of Work		Cost	\$1000	
Dist	Proje	CT	General Location			Character of Work	Federal	State	Other	Total
4	AERO	AU6001A	COWLEY			PAVEMENT MAINTENANCE	0	167	19	186
			•	•	EV TOTAL:		¢n	\$57 <b>7</b>	\$65	\$642

FY TOTAL: \$0 \$577 \$65 \$642



#### **Big Horn County**

Aeronautics Projects Fiscal Year: 2020

Aero Comm							Cost \$	1000	
Dist	Project		General Location		Character of Work	Federal	State	Other	Total
4	AERO	AU6002A	COWLEY		FENCING	750	50	33	833
				FY TOTAL:		\$750	\$50	\$33	\$833

Transportation Projects Fiscal Year: 2021

Trans Comm						Begin	End				Cost \$	1000	
Dist	Proje	ect	General Location	Detail Location	LRS ID	RM	RM	Length	Character of Work	Federal	State	Other	Total
5	NHPP 83.33	N312014	CODY TO GREYBULL	EMBLEM SECTION	31	83.33	93.35	10.02	PAVEMENT REHABILITATION	3,235	340	0	3,575
5	NHPP 242.94	N345110	COWLEY TO DEAVER	WEST COWLEY	34	242.94	249.42	6.48	PAVEMENT REHABILITATION	2,986	314	0	3,300
•	•		•	•		FY T	OTAL:	16.50	•	\$6,221	\$654	\$0	\$6,875

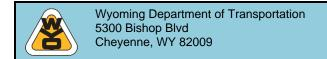
Aeronautics Projects Fiscal Year: 2021

Aero Comm								Cost \$	1000	
Dist	I Project		General Location			Character of Work	Federal	State	Other	Total
4	AERO	AGE002A	GREYBULL			PAVEMENT	525	35	23	583
4	AERO	AGE003A	GREYBULL			PAVEMENT	0	96	24	120
•	•		•	•	FY TOTAL:	•	\$525	\$131	\$47	\$703

Transportation Projects Fiscal Year: 2022

Trans Comm Dist Project General Location Detail Location	LRS ID	Begin RM	End RM	Length	Character of Work	Federal	State		
							State	Other	Total
5 NHPP 93.35 N312015 EMBLEM TO GREYBULL DRY CREEK	31	93.35	100.75	7.40	PAVEMENT REHABILITATION	4,216	443	0	4,659
5 STP 38.00 P292003 BYRON EAST MAIN STREET	29	38.00	39.40	1.40	PAVEMENT REHABILITATION	1,945	204	0	2,149
5 STP-E 38.00 P292004 BYRON NORTH CLOUD PEAK STREET	29	38.00	39.40	1.40	COMMUNITY DEVELOPMENT	400	0	99	499
5 STP 70.72 P351030 LOVELL TO BURGESS MEDICINE WHEEL JUNCTION	35	70.72	80.45	9.73	PAVEMENT REHABILITATION	3,603	379	0	3,982

FY TOTAL: 19.93 \$10,164 \$1,026 \$99 \$11,289



#### **Big Horn County**

**Aeronautics Projects** 

Fiscal Year: 2022

Aero Comm							Cost \$	1000	
Dist	Proj	ect	General Location		Character of Work	Federal	State	Other	Total
4	AERO	AGE003B	GREYBULL		PAVEMENT	0	1,061	265	1,326
				FY TOTAL:		\$0	\$1,061	\$265	\$1,326

**Transportation Projects** 

Fiscal Year: 2023

Trans Comm						Begin	End				Cost \$	1000	
Dist	Proje	ect	General Location	Detail Location	LRS ID	RM	RM	Length	Character of Work	Federal	State	Other	Total
5	NHPP 230.00	N345107	GREYBULL TO LOVELL	US 310/WY 789	34	230.00	233.00	3.00	GRADING	1,058	111	0	1,169
5	NHPP 249.42	N345109	DEAVER TO MONTANA	MONTANA STATE LINE/FRANNIE	34	249.42	257.03	7.61	PAVEMENT REHABILITATION	3,620	380	0	4,000
5	STP 34.28	P292005	GARLAND TO BYRON	SIDON CANAL	29	34.28	38.28	4.00	PAVEMENT REHABILITATION	2,262	238	0	2,500
				EV T	OTAL ·	14 61		\$6 940	\$729	\$0	\$7,669		

**Aeronautics Projects** 

Fiscal Year: 2023

Aero Comm		Project General Location				Cost \$	1000		
Dist	Proj	ect	General Location		Character of Work	Federal	State	Other	Total
4	AERO	AGE004A	GREYBULL		PAVEMENT MAINTENANCE	0	519	58	577
4	AERO	AU6003A	COWLEY		PAVEMENT MAINTENANCE	0	173	19	192
		•	•	FY TOTAL:	•	\$0	\$692	\$77	\$769

**Transportation Projects** 

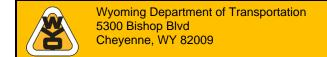
Fiscal Year: 2024

Trans Comm		roject General Location	on Detail Location LPS L		Begin	End				Cost \$	1000		
Dist	Proj	ect	General Location	Detail Location	LRS ID	RM	RM	Length	Character of Work	Federal	State	Other	Total
5	STP 10.92	2202023	WORLAND TO MANDERSON	* WEST RIVER	2202	10.92	18.81	7.89	PAVEMENT RESURFACE	2,986	314	0	3,300
5	STP 46.71	P351032	LOVELL TO BURGESS JUNCTION	* LOVELL EAST	35	46.71	55.42	8.71	PAVEMENT RESURFACE	4,344	456	0	4,800
			•	•		FY T	OTAL:	16.60		\$7,330	\$770	\$0	\$8,100

#### **Big Horn County**

Transportation Projects Fiscal Year: 2019

Trans Comm				<b>5</b>		Begin	End				Cost	\$1000	
Dist	Project		General Location	Detail Location	LRS ID	RM	RM	Length	Character of Work	Federal	State	Other	Total
5	STP 80.00	N312016	CODY TO GREYBULL	PIT INVESTIGATION	31	80.00	80.00	0.00	STUDIES	27	3	0	30
						FY :	TOTAL:	0.00		\$27	\$3	\$0	\$30



#### **Campbell County**

**Transportation Projects** 

Fiscal Year: 2019

Trans Comm	Projec	n4	General Location	Detail Location	LRS ID	Begin	End	Length	Character of Work		Cost	\$1000	
Dist	Projec	CI	General Location	Detail Location	LK3 ID	RM	RM	Length	Character of Work	Federal	State	Other	Total
4	STP 3.01	0300039	GILLETTE	LAKEWAY ROAD SOUTH SECTION	300	3.01	5.08	2.07	RECONSTRUCTION	9,424	990	0	10,414
4	ARSCT 3.01	0300A03	GILLETTE	WY 50-LAKEWAY SOUTH SECTION CAMPBELL COUNTY ARS	300	3.01	3.97	0.96	COMMUNITY DEVELOPMENT	0	0	319	319
4	STP 0.00	5349002	GILLETTE TO MONTANA	GILLETTE-MONTANA STATE LINE; COUNTY ROAD 38N SOUTHERN EXTENSION; PHASE II	4622	0.00	5.50	5.50	RECONSTRUCTION	9,681	0	2,817	12,498
4	STPU-GI 2.85	5349003	GILLETTE	INTERSECTION GARNER LAKE ROAD AND BOXELDER	5349	2.85	2.85	0.00	TRAFFIC SYSTEMS	580	0	61	641
4	STP-BR 4.13	B194024	TRANSPORTATION DISTRICT 4	STRUCTURE NO. FIT	5349	4.13	4.13	0.00	STRUCTURE REPAIR	905	95	0	1,000
4	CD 111.28		GILLETTE	GILLETTE; S DALBEY PARK PATHWAY; WY 59 LPA - CITY OF GILLETTE	43	111.28	111.28	0.00	COMMUNITY DEVELOPMENT	275	0	69	344
4	CD 0.00	CD18408	GILLETTE	HIGHWAY 59/DONKEY CREEK/COLLEGE PARK COURT LPA- CITY OF GILLETTE	43	111.28	111.28	0.00	COMMUNITY DEVELOPMENT	480	0	120	600
4	CM 0.00	CM18404	CAMPBELL COUNTY	COSNER, TURNERCREST, PINE TREE, CLARKELEN, TODD, VANBUGGENUM, CHRISTENSEN LPA-CAMPBELL COUNTY	5335	0.00	9.70	9.70	ENVIRONMENTAL	366	0	92	458
4	HSIP 0.00	N433044	GILLETTE	INTERSECTIONS OF WARLOW DRIVE AND US 14/16, US 14/16 AND NORTH 4TH; 2ND AND BROOKS	43	115.28	115.28	0.00	TRAFFIC SYSTEMS	1,270	133	0	1,403
4	STP 155.20	P433041	GILLETTE TO MONTANA	WHITETAIL CREEK SECTION	46	155.20	163.50	8.30	RECONSTRUCTION	10,538	1,108	0	11,646
			•	•	u L	FY.	TOTAL:	26.53		\$33.519	\$2,326	\$3 478	\$39,323

**Communications Projects** 

Trans Comm	Drois	Project	General Location	Detail Location	LRS ID	Begin	End	Lanath	Character of Work		Cost	\$1000	
Dist	Dist Project		General Location Detail Location		LK9 ID	RM	RM	Length	Character of Work	Federal	State	Other	Total
4	STP 0.00	WLNK005	WRIGHT	* EAST OF WRIGHT, ALONG WY 59	NA	0.00	0.00	0.00	SAFETY IMPROVEMENTS	1,198	126	0	1,324
						FY 7	OTAL:	0.00		\$1,198	\$126	\$0	\$1,324

**Transit Projects** 

Fiscal Year: 2019

Fiscal Year: 2019

							Cost \$1000				
Trans Comm Dist	Project General Location Eligible Provider		Eligible Provider	Funding Source	Character of Work	Federal	State	Other	Total		
4	FTA FT19005			CAMPBELL COUNTY SENIOR CITIZENS ASSOCIATION, INC.	5311	OPERATING/ADMIN/MAINT	201	0	124	325	
4	FTA	FT19052	1(-11   F   1 F	CAMPBELL COUNTY SENIOR CITIZENS ASSOCIATION, INC.	5339	PURCHASE ONE MINI-VAN	33	0	8	41	
					FY TOTAL:		\$234	\$0	\$132	\$366	

11 of 101

#### **Campbell County**

<b>Aeronautics</b>	Projects							F	iscal Ye	ar: 2019	
Aero Comm Project General Location Character of Work Cost \$1000											
Dist	FTOJE	:Cl	General Location			Character of Work	Federal	State	Other	Total	
5	AERO	AGCC69B	GILLETTE			PAVEMENT	5,000	200	133	5,333	
					EV TOTAL.		¢E 000	ተረሰሰ	6422	¢E 222	

FY TOTAL: \$5,000 \$133

#### **Campbell County**

**Transportation Projects** 

Fiscal	Voor-	2020
FISCAL	i eai -	/U/U

Trans Comm						Begin	End				Cost \$	1000	
Dist	Proje	ect	General Location	Detail Location	LRS ID	RM	RM	Length	Character of Work	Federal	State	Other	Total
	STP-BR 88.02	0302089		WILDCAT CREEK, STRUCTURE NO. CLF	302	88.02	88.02	0.00	BRIDGE REPLACEMENT	1,336	140	0	1,476
	STP-BR 96.14	0302090		RAWHIDE CREEK, STRUCTURE NO. CLH	302	96.14	96.14	0.00	BRIDGE REPLACEMENT	1,659	174	0	1,833
4	NHPP 70.99	N432055	DOUGLAS TO GILLETTE	WRIGHT SECTION	43	70.99	77.08	6.09	ADDITIONAL LANES	14,666	1,541	0	16,207
4	NHPP-RF 77.08	N432056	WRIGHT TO GILLETTE	WY 59	43	77.08	85.65	8.57	FENCING	289	30	0	319
						FY T	OTAL:	14.66		\$17.950	\$1.885	\$0	\$19.835

**Aeronautics Projects** 

Fiscal Year: 2020

Aero Comm							Cost \$	1000	
Dist	Proj	ect	General Location		Character of Work	Federal	State	Other	Total
5	AERO	AGC001A	GILLETTE		PAVEMENT MAINTENANCE	0	144	16	160
5	AERO	AGC002A	GILLETTE		AIRPORT EQUIPMENT	1,000	40	27	1,067
	•		•	FY TOTAL:	•	\$1,000	\$184	\$43	\$1,227

**Transportation Projects** 

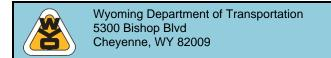
Fiscal Year: 2021

Trans Comm						Begin	End				Cost \$	1000	
Dist	Proj	ect	General Location	Detail Location	LRS ID	RM	RM	Length	Character of Work	Federal	State	Other	Total
4	NHPP 77.97	N432053	RENO JUNCTION TO GILLETTE	GILLETTE SOUTH	43	77.97	101.38	23.41	ADDITIONAL LANES	4,289	451	0	4,740
			•			FY T	OTAL:	23.41		\$4,289	\$451	\$0	\$4,740

**Aeronautics Projects** 

Fiscal Year: 2021

Aero Comm							Cost \$	1000	
Dist			General Location		Character of Work	Federal	State	Other	Total
5	AERO	AGC003A	GILLETTE		BUILDINGS	1,000	40	27	1,067
				FY TOTAL:		\$1,000	\$40	\$27	\$1.067



#### **Campbell County**

**Transportation Projects** 

Fiscal Year: 2022

Trans Comm						Begin	End				Cost \$	1000	
Dist	Proj	ect	General Location	Detail Location	LRS ID	RM	RM	Length	Character of Work	Federal	State	Other	Total
	NHPPI 135.43	1903102		ROZET SECTION EAST AND WEST WESTBOUND LANE	90	135.43	145.20	9.77	PAVEMENT REHABILITATION	9,934	775	0	10,709
						FY T	OTAI ·	9 77		\$9 934	\$775	\$0	\$10 709

**Aeronautics Projects** 

Fiscal Year: 2022

Ī	Aero Comm							Cost \$	1000	
	Dist Project		ect	General Location		Character of Work	Federal	State	Other	Total
	5	AERO	AGC004A	GILLETTE		LAND/EASEMENT	500	0	33	533
					FY TOTAL:		\$500	\$0	\$33	\$533

**Transportation Projects** 

Fiscal Year: 2023

Trans Comm						Begin	End				Cost \$	1000	
Dist	Proj	ect	General Location	Detail Location	LRS ID	RM	RM	Length	Character of Work	Federal	State	Other	Total
4	STP 36.00	0300048	GILLETTE TO PINE TREE JUNCTION		300	36.00	52.67	16.67	ADDITIONAL LANES	6,523	685	0	7,208
4	NHPPI 135.43	1903100	GILLETTE TO MOORCROFT	ROZET EAST AND WEST/EASTBOUND LANE	90	135.43	145.20	9.77	PAVEMENT REHABILITATION	9,447	737	0	10,184
4	NHPPI 112.50	l903101	BUFFALO TO GILLETTE	WILDHORSE CREEK SECTION	90	112.50	118.30	5.80	PAVEMENT REHABILITATION	5,894	460	0	6,354
						FY T	OTAL:	32.24		\$21,864	\$1,882	\$0	\$23,74

**Aeronautics Projects** 

Fiscal Year: 2023

Aero Comm						_	Cost \$	1000	
Dist	Proj	ect	General Location		Character of Work	Federal	State	Other	Total
5	AERO	AGC005A	GILLETTE		PAVEMENT	3,000	120	80	3,200
				FY TOTAL:		\$3,000	\$120	\$80	\$3,200

**Transportation Projects** 

Fiscal Year: 2024

Transportation 1 To jour										<del>, , , , , , , , , , , , , , , , , , , </del>				
	Trans Comm						Begin	End				Cost \$	1000	
	Dist Project	General Location	Detail Location	LRS ID	RM	RM	Length	Character of Work	Federal	State	Other	Total		
•	4	STP 163.50	P461001	GILLETTE TO MONTANA	* OLMSTEAD SECTION	46	163.50	170.10	6.60	PAVEMENT REHABILITATION	8,521	896	0	9,417
							FY T	OTAL:	6.60		\$8,521	\$896	\$0	\$9,417

FY TOTAL:

14.50

\$18,128 \$1,905

\$20,033

#### **Campbell County**

	Transportat	ion Projec	ts								Fi	scal Yea	ar: Futu	re Year
	Trans Comm						Begin	End				Cost \$	1000	
Dist	Proj	ect	General Location	Detail Location	LRS ID	RM	RM	Length	Character of Work	Federal	State	Other	Total	
	4	NHPP 87.00	N432057	WRIGHT TO GILLETTE	WY 59	43	87.00	101.50	14.50	ADDITIONAL LANES	18,128	1,905	0	20,033

#### **Carbon County**

Transportation	on Projects										F	iscal Ye	ar: 2019
Trans Comm	Proie	nt .	General Location	Detail Location	LRS ID	Begin	End	Length	Character of Work		Cost	\$1000	
Dist	Froje	GL .	General Location	Detail Location	LK3 ID	RM	RM	Lengui	Character of Work	Federal	State	Other	Total
2	STP-GM 17.90	B181006	TRANSPORTATION DISTRICT 1	VARIOUS LOCATIONS	401	17.90	17.90	0.00	FENCING	437	46	0	483
2	STP-BROS 0.40	CN06066		COUNTY ROAD/SAVERY CREEK ROAD; STRUCTURE FRR CN6-561S	5498	0.40	0.40	0.00	BRIDGE REPLACEMENT	524	0	55	579
2	SCP-TC 20.59	P182031		MUDDY CREEK SOUTH/WY 789 STRUCTURE NO. CLO, CLM	18	20.59	30.41	9.82	PAVEMENT REHABILITATION	0	3,850	0	3,850
						FY	TOTAL:	9.82		\$961	\$3,896	\$55	\$4,912

**Transit Projects** Fiscal Year: 2019

ı									Cost	\$1000	
	Trans Comm Dist	Proje	ect	General Location	Eligible Provider	Funding Source	Character of Work	Federal	State	Other	Total
	2	FTA	FT19006	IDAWI INC	CARBON COUNTY SENIOR SERVICES, INC.	STATE	OPERATING/ADMIN/MAINT	0	42	21	63
	2	FTA	FT19054	BAGGS	ASSISTED CARE FACILITY	STATE	OPERATING/ADMIN/MAINT	0	8	4	12
•						FY TOTAL:		\$0	\$50	\$25	\$75

<b>Aeronautics</b>	Projects						F	iscal Ye	ar: 2019
Aero Comm	Proje	act	General Location		Character of Work		Cost	\$1000	
Dist	Поје	;C1	General Location		Character of Work	Federal	State	Other	Total
2	AERO	ADW001A	DIXON		PLANNING STUDY	300	0	33	333
2	AERO	ASA006X	SARATOGA		AIRPORT EQUIPMENT	300	20	13	333
				EX TOTAL ·		\$600	\$20	\$46	\$666

WYCN001 16 of 101

#### **Carbon County**

Transportat	tion Projec	ts									Fis	cal Yea	r: 2020
Trans Comm				5		Begin	End				Cost \$	1000	
Dist	Proj	ect	General Location	Detail Location	LRS ID	RM		Length	Character of Work	Federal	State	Other	Total
2	STP 6.00	0401037	DIXON TO ENCAMPMENT	SAVERY/WY 70 WEST SECTION	401	6.00	10.98	4.98	PAVEMENT REHABILITATION	2,441	257	0	2,698
2	SCP-TC 10.00	P182032	CRESTON JUNCTION TO BAGGS	MUDDY CREEK NORTH/WY 789	18	10.00	20.59	10.59	PAVEMENT REHABILITATION	0	4,122	0	4,122
•		•	•			FY T	OTAL:	15.57		\$2,441	\$4,379	\$0	\$6,820

**Aeronautics Projects** 

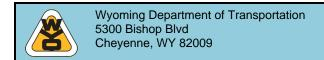
 - Ci Oliautic	s Frojecis						1 13	cai i cai	1. 2020
Aero Comm							Cost \$	1000	
Dist	Proj	ect	General Location		Character of Work	Federal	State	Other	Total
2	AERO	ASA002A	SARATOGA		PAVEMENT	1,100	73	49	1,222
				FY TOTAL:		\$1,100	\$73	\$49	\$1,222

**Transportation Projects** Fiscal Year: 2021

Trans Comm						Begin	End				Cost \$	1000	
Dist	Proj	ect	General Location	Detail Location	LRS ID	RM	RM	Length	Character of Work	Federal	State	Other	Total
2	STP 10.98	0401038		SAVERY/WY 70 EAST SECTION STRUCTURE NO. BLY, JCP	401	10.98	16.90	5.92	PAVEMENT REHABILITATION	2,392	251	0	2,643
2	NHPPI 252.50	1804266		ELK MOUNTAIN SECTION; EASTBOUND LANE	80	252.50	258.90	6.40	PAVEMENT REHABILITATION	3,791	296	0	4,087
2	NHPPI 221.20	1804267		EASTBOUND LANE STRUCTURE NO. DAB	80	221.20	227.50	6.30	PAVEMENT REHABILITATION	3,456	270	0	3,726
2	NHPPI 221.20	1804268	SINCLAIR TO WALCOTT JUNCTION	WESTBOUND LANE	80	221.20	227.50	6.30	PAVEMENT REHABILITATION	3,174	248	0	3,422
2	NHPPI 252.50	1804269		ELK MOUNTAIN SECTION; WESTBOUND LANE	80	252.50	258.90	6.40	PAVEMENT REHABILITATION	3,791	296	0	4,087
	•	•				FY T	OTAL:	31.32		\$16,604	\$1,361	\$0	\$17,965

17 of 101

Fiscal Vear: 2020



#### **Carbon County**

**Aeronautics Projects** 

Fiscal Year: 2021

Aero Comm							Cost \$	1000	
Dist	Proj	ect	General Location		Character of Work	Federal	State	Other	Total
2	AERO	ADW002A	DIXON		FENCING	450	30	20	500
				FY TOTAL:		\$450	\$30	\$20	\$500

**Transportation Projects** 


**Aeronautics Projects** 

Fiscal Year: 2022

Trans Comm						Begin	End				Cost \$	1000	
Dist	Proj	ect	General Location	Detail Location	LRS ID	RM	RM	Length	Character of Work	Federal	State	Other	Total
2	STP 12.37	0404014	HANNA TO ELK MOUNTAIN	WY 72 SOUTH	404	12.37	15.98	3.61	PAVEMENT REHABILITATION	2,479	261	0	2,740
2	STP 0.00	0412008	HANNA	ELMO/WY 72 NORTH	412	0.00	3.02	3.02	PAVEMENT REHABILITATION	1,137	119	0	1,256
	STP-BR 0.00	B221005	TRANSPORTATION DISTRICT 1	* STRUCTURE NO. DIX, AUV, AUU	80	238.16	238.16	0.00	STRUCTURE REPAIR	995	105	0	1,100
	NHPPI 267.00	1804264	RAWLINS TO LARAMIE	ARLINGTON SECTION STRUCTURE NO. AVU, AVV, AVN, AVM, AVR, AVQ, AVP, AVO, AVS, AVT	80	267.00	275.60	8.60	PAVEMENT REHABILITATION	7,490	585	0	8,075
2	NHPPI 245.90	1804265	RAWLINS TO LARAMIE	HALLECK RIDGE WEST EASTBOUND LANE STRUCTURE NO. AUY, AVA	80	245.90	252.50	6.60	PAVEMENT REHABILITATION	4,061	317	0	4,378
	NHPPI 245.90	1804270	RAWLINS TO LARAMIE	* HALLECK RIDGE WEST WBL STRUCTURE NO. AUZ, AVB	80	245.90	252.50	6.60	PAVEMENT REHABILITATION	4,061	317	0	4,378
2	STP 50.30	P182033	COLORADO TO BAGGS	LITTLE SNAKE RIVER NORTH STRUCTURE NO. DJF, FSD	18	50.30	53.20	2.90	PAVEMENT REHABILITATION	2,131	224	0	2,355
	1		1	ı	ı	FY T	OTAL:	31.33	1	\$22,354	\$1,928	\$0	\$24,282

Fiscal Year: 2022

Aero Comm							Cost \$	1000	
Dist	Proje	ect	General Location		Character of Work	Federal	State	Other	Total
2	AERO	ADW003A	DIXON		PAVEMENT MAINTENANCE	0	222	25	247
2	AERO	ADW004A	DIXON		LAND/EASEMENT	150	0	17	167
2	AERO	ARW002A	RAWLINS		BUILDINGS	750	50	33	833



#### **Carbon County**

**Aeronautics Projects** Fiscal Year: 2022

Aero Comm							Cost \$	1000	
Dist	Proj	ect	General Location		Character of Work	Federal	State	Other	Total
2	AERO	ARW003A	RAWLINS		PAVEMENT MAINTENANCE	0	279	31	310
2	AERO	ASA001A	SARATOGA		LAND/EASEMENT	0	9	6	15
2	AERO	ASA001B	SARATOGA		LAND/EASEMENT	150	10	7	167
2	AERO	ASA003A	SARATOGA		PAVEMENT MAINTENANCE	0	299	33	332

FY TOTAL: \$1,050 \$869 \$152 \$2,071

Transportat	tion Projec	ts									Fis	scal Yea	r: 2023
Trans Comm				5		Begin	End				Cost \$	1000	
Dist	Dist Project	ect	General Location	Detail Location	LRS ID	RM	RM	Length	Character of Work	Federal	State	Other	Total
2	STP 8.04	0105015	MCFADDEN TO ROCK RIVER	CARBON COUNTY SECTION/WY 13	105	8.04	17.30	9.26	PAVEMENT REHABILITATION	2,834	298	0	3,132
2	STP 100.00	P221051	RIVERSIDE TO COLORADO	BEAVER CREEK SECTION	22	100.00	110.13	10.13	PAVEMENT REHABILITATION	4,325	454	0	4,779
<u>,                                      </u>	FY TOTAL: 19.39										\$752	\$0	\$7,911

**Aeronautics Projects** Fiscal Year: 2023

Aero Comm							Cost \$	1000	
Dist	Proj	ject	General Location		Character of Work	Federal	State	Other	Total
2	AERO	ASA004A	SARATOGA		PAVEMENT	0	200	133	333
2	AERO	ASA005A	SARATOGA		BUILDINGS	90	0	10	100
				FY TOTAL:		\$90	\$200	\$143	\$433

**Transportation Projects** Fiscal Year: 2024

Trans Comm						Begin	End				Cost \$	1000	
Dist	Proje	ect	General Location	Detail Location	LRS ID	RM	RM	Length	Character of Work	Federal	State	Other	Total
2	NHPPI 258.90	1804263	RAWLINS TO LARAMIE	WAGONHOUND WEST	80	258.90	267.00	8.10	PAVEMENT REHABILITATION	7,782	607	0	8,389
2	STP 110.13	P221052	SARATOGA TO COLORADO	SKYLINE SECTION	22	110.13	116.90	6.77	PAVEMENT REHABILITATION	3,841	404	0	4,245
						FY T	OTAL:	14.87		\$11,623	\$1,011	\$0	\$12,634

19 of 101

#### **Carbon County**

Transportation Projects

Trans Comm				<b>5</b>		Begin	End				Cost	\$1000	
Dist	Proje	ect	General Location	Detail Location	LRS ID	RM	RM	Length	Character of Work	Federal	State	Other	Total
2	STPU-RW 0.00	B221008		HIGLEY BOULEVARD, MURRAY STREET, AIRPORT ROAD	19	1.93	1.93	0.00	RECONSTRUCTION	20	0	2	22
•						FY :	TOTAL:	0.00		\$20	\$0	\$2	\$22

Fiscal Year: 2022

#### **Converse County**

Trans Comm

Fiscal Year: 2019

Trans Comm	Draia	-4	Concrettee	Deteil Leastion	LRS ID	Begin	End	Lammah	Character of Work		Cost	\$1000	
Dist	Proje	Ct	General Location	Detail Location	LK3 ID	RM	RM	Length	Character of Work	Federal	State	Other	Total
7	RHC-P 8.72	0502021	CONVERSE COUNTY	WY 93; OPAL BNSF 089301U	502	8.72	8.72	0.00	RAILROAD	226	0	25	251
7	CD 0.00	CD18203	DOUGLAS	ROBIN LANE TO RICHARDS STREET LPA-CITY OF DOUGLAS	18791	99.09	99.09	0.00	COMMUNITY DEVELOPMENT	156	0	39	195
7	RHC 0.00	CN13075	CONVERSE COUNTY	* CR 63 BILL HAUL ROAD BNSF 094739U	5594	7.63	7.63	0.00	RAILROAD	173	0	173	346
7	SCP-TC 0.10	N401017	ORIN TO LOST SPRINGS	US 18/20	40	0.10	5.25	5.15	PAVEMENT REHABILITATION	0	4,539	0	4,539
7	SCP-TC 8.00	W091008	DOUGLAS	COLD SPRINGS ROAD	91	8.00	13.20	5.20	PAVEMENT REHABILITATION	0	1,389	0	1,389
						FY 1	OTAL:	10.35		\$555	\$5,928	\$237	\$6,720

**Communications Projects** 

Fiscal Year: 2019

Trans Comm	Project	Canaral Lagation	Detail Location	LRS ID	Begin	End	Lammila	Character of Work		Cost	\$1000		
Dist	Proje	ect	General Location	Detail Location	LK2 ID	RM	RM	Length	Character of Work	Federal	State	Other	Total
7	STP 0.00	WLNK006		* ORIN JUNCTION REST AREA ALONG I-25	NA	0.00	0.00	0.00	SAFETY IMPROVEMENTS	905	95	0	1,000
						FY 1	OTAL:	0.00		\$905	\$95	\$0	\$1,000

**Transit Projects** 

Fiscal Year: 2019

a	7010								<u></u>	<u>u u . u</u>
								Cost	\$1000	
Trans Comm Dist	Proje	ect	General Location	Eligible Provider	Funding Source	Character of Work	Federal	State	Other	Total
7	FTA	FT19007		CONVERSE COUNTY AGING SERVICES	STATE	OPERATING/ADMIN/MAINT	0	73	39	112
					FY TOTAL:		\$0	\$73	\$39	\$112

**Aeronautics Projects** 

Fiscal Year: 2019

Aero Comm	Dreis	ct General Location			Character of Mork		Cost	\$1000	
Dist	Proje	ct	General Location		Character of Work	Federal	State	Other	Total
3	AERO	ADG001A	DOUGLAS		PAVEMENT	600	0	67	667
				FY TOTAL:		\$600	\$0	\$67	\$667

21 of 101

#### **Converse County**

**Transportation Projects** 

Fiscal Year: 2020

Trans Comm						Begin	End				Cost \$	1000	
Dist	Proje	ect	General Location	Detail Location	LRS ID	RM	RM	Length	Character of Work	Federal	State	Other	Total
7	STPU 0.00	B152040	CONVERSE COUNTY	BROWNFIELD ROAD/ROBIN LANE	5592	0.77	1.34	0.57	RECONSTRUCTION	1,657	0	174	1,831
7	STP 0.00	B202032	DOUGLAS TO GILLETTE	WY 59 CONNECTOR; WY 59 SERVICE ROAD	4827	0.02	0.45	0.43	PAVEMENT RESURFACE	772	81	0	853
7	RHC-P 0.00	CN13073	CONVERSE COUNTY	COUNTY ROAD 1/IRVINE ROAD BNSF 089281K	5531	13.09	13.09	0.00	RAILROAD	244	0	27	271
7	RHC-P 0.00	CN13076	CONVERSE COUNTY	* DOUGLAS; BROWNFIELD ROAD, ROBIN LN BNSF 089291R	11709	100.28	100.28	0.00	RAILROAD	244	0	27	271
7	RHC 0.00	CN13077	CONVERSE COUNTY	* DOUGLAS; BROWNFIELD ROAD ROBIN LN BNSF 089291R	11709	100.28	100.28	0.00	RAILROAD	36	0	36	72
7	NHPP 0.00	N431035	DOUGLAS TO GILLETTE	DOUGLAS NORTH/WY 59 BYPASS STRUCTURE NO. FDB, CFS	43	0.00	2.79	2.79	ADDITIONAL LANES	10,327	1,085	0	11,412
,			•	•	•	FY TOTAL: 3.79			\$13,280	\$1,166	\$264	\$14,710	

Transportation Projects Fiscal Year: 2021

Trans Comm						Begin	End				Cost \$	1000	
Dist	Proj	ect	General Location	Detail Location	LRS ID	RM	RM	Length	Character of Work	Federal	State	Other	Total
7	NHPPI 126.70	l253117	GLENDO TO DOUGLAS	DOUGLAS SOUTH NORTHBOUND LANE	25	126.70	134.90	8.20	PAVEMENT REHABILITATION	3,502	273	0	3,775
FY TOTAL:				8.20		\$3,502	\$273	\$0	\$3,775				

**Transportation Projects** 

г	IS	cai	T	ea	r:	20	123	

Trans Comm						Begin	End				Cost \$	1000	
Dist	Proj	ect	General Location	Detail Location	LRS ID	RM	RM	Length	Character of Work	Federal	State	Other	Total
	NHPPI 160.01	l253116	CASPER TO DOUGLAS	GLENROCK MARGINAL & GLENROCK NORTH; NORTHBOUND LANE STRUCTURE NO. AHH	25	160.01	175.10	15.09	PAVEMENT REHABILITATION	6,971	544	0	7,515

#### **Converse County**

**Transportation Projects** 

Fi	lens	Yea	r.	20	123
- FIS	scai	ı ea		<b>Z</b> U	2.3

Trans Comm						Begin	End				Cost \$	1000	
Dist	Proj	ect	General Location	Detail Location	LRS ID	RM	RM	Length	Character of Work	Federal	State	Other	Total
7	NHPPI 150.00	I253118	DOUGLAS TO GLENROCK	GLENROCK SOUTH	25	150.00	160.00	10.00	PAVEMENT RESURFACE	1,796	140	0	1,936
7	NHPP 5.25	N401018	ORIN TO LOST SPRINGS	US 18/20 RM 5.25	40	5.25	17.40	12.15	PAVEMENT REHABILITATION	4,374	460	0	4,834
7	SCP-TC 13.30	W091006	l · · - · · -	COLD SPRINGS ROAD/SOUTH SECTION	91	13.30	23.10	9.80	PAVEMENT REHABILITATION	0	4,033	0	4,033

FY TOTAL: 47.04 \$13,141 \$5,177 \$0 \$18,318

**Aeronautics Projects** 

Fiscal Year: 2023

Aero Comm	Aero Comm						Cost \$	1000	
Dist	Proje	ect	General Location		Character of Work	Federal	State	Other	Total
3	AERO	ADG002A	DOUGLAS		AIRPORT LIGHTING OR SIGNAGE	600	40	27	667
				EV TOTAL.		¢coo	£40	¢27	¢cc7

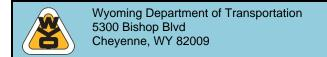
FY TOTAL: \$600 \$40 \$27 \$667

#### **Crook County**

Transportati	on Projects										F	iscal Ye	ear: 2019
Trans Comm	Proje	ct	General Location	Detail Location	LRS ID	Begin	End	Length	Character of Work		Cost	\$1000	
Dist	110,0	οι 	General Eccation		LIKOID	RM	RM	Longin	Ondiacter of Work	Federal	State	Other	Total
6	CM 0.00	CM18405	CROOK COUNTY	BANKS, CLARK, SAND CREEK, HOMESTAKE, SHIPWHEEL, CABIN CREEK, D, MILLER CREEK, BERTHA, GOVERNMENT VALLEY ROADS LPA-CROOK COUNTY	5620	0.00	3.77	3.77	ENVIRONMENTAL	160	0	40	200
6	STP-BROS 4.20	CN18057	CROOK COUNTY	COUNTY ROAD 18-179 SOUTHEAST OF MOORCROFT	5668	4.20	4.20	0.00	BRIDGE REPLACEMENT	625	66	0	691
6	IRP 0.00	CN18061	CROOK COUNTY	COUNTY ROAD 68/D ROAD	5625	0.00	19.17	19.17	PAVEMENT REHABILITATION	0	1,173	1,173	2,346
6	NHPPI 155.77	1904138	MOORCROFT TO SUNDANCE	MOORCROFT EAST	90	155.77	160.31	4.54	PAVEMENT REHABILITATION	5,635	440	0	6,075
FY TOTAL: 27.48								\$6,420	\$1,679	\$1,213	\$9,312		

Transit Proje	ects							F	iscal Ye	ear: 2019
								Cost	\$1000	
Trans Comm Dist	Proje	ect	General Location	Eligible Provider	Funding Source	Character of Work	Federal	State	Other	Total
6	FTA	FT19009		CROOK COUNTY SENIOR SERVICES, INC.	STATE	OPERATING/ADMIN/MAINT	0	43	20	63
FY TOTAL:							\$0	\$43	\$20	\$63

WYCN001 24 of 101



#### **Crook County**

**Transportation Projects** 

Fiscal Year: 2020

Ŀ	Trans Comm						Begin	End				Cost \$	1000	
	Dist	Proj	ect	General Location	Detail Location	LRS ID	RM	RM	Length	Character of Work	Federal	State	Other	Total
	6	STP-BROS 0.60	CN18058		COUNTY ROAD 18-33A; NORTHEAST OF HULETT	9229	0.60	0.60	0.00	BRIDGE REPLACEMENT	771	0	81	852
							FY T	OTAL:	0.00		\$771	\$0	\$81	\$852

**Aeronautics Projects** 

Fiscal Year: 2020

Aero Con	Project Project						Cost \$	1000		
		Proje	ect	General Location		Character of Work	Federal	State	Other	Total
5	AERO	)	AW4001A	HULETT		PAVEMENT MAINTENANCE	300	20	13	333
	-				FY TOTAL:		\$300	\$20	\$13	\$333

**Transportation Projects** 

Fiscal Year: 2021

ſ	Trans Comm						Begin	End				Cost \$	1000	
l	Dist	Proje	ect	General Location	Detail Location	LRS ID	RM	RM	Length	Character of Work	Federal	State	Other	Total
	6	SCP-TC 186.10	0607036	DEVILS TOWER TO SUNDANCE	US 14	607	186.10	196.96	10.86	PAVEMENT REHABILITATION	0	2,703	0	2,703
	6	NHPPI 160.31	1904140	MOORCROFT TO SUNDANCE	WIND CREEK SECTION WESTBOUND LANE STRUCTURE NO. BHI, BHK, BHM, BHQ, BHS, BHU	90	160.31	168.50	8.19	PAVEMENT REHABILITATION	3,548	277	0	3,825
-							EV T	OTAL:	10.05		\$3.5/18	\$2 080	n2	\$6.528

**Transportation Projects** 

Fiscal Year: 2022

Trans Comm						Begin	End				Cost \$	1000	
Dist	Proj	ect	General Location	Detail Location	LRS ID	RM	RM	Length	Character of Work	Federal	State	Other	Total
	NHPPI 160.30	l904141	MOORCROFT TO SUNDANCE	WIND CREEK SECTION/EASTBOUND LANE	90	160.30	168.50	8.20	PAVEMENT REHABILITATION	3,953	309	0	4,262
1 1						FY T	OTAL:	8.20		\$3,953	\$309	\$0	\$4,262

**Transportation Projects** 

Fiscal Year: 2024

Trans Comm						Begin	End				Cost \$	1000	
Dist	Proj	ect	General Location	Detail Location	LRS ID	RM	RM	Length	Character of Work	Federal	State	Other	Total
6	STP 0.00	0600018	SUNDANCE TO UPTON	CUNDY CREEK SECTION	600	0.00	5.63	5.63	RECONSTRUCTION	2,083	219	0	2,302

#### **Crook County**

Transportation Projects

Trans Comm						Begin	End				Cost \$	1000	
Dist	Proje	ect	General Location	Detail Location	LRS ID	RM	RM	Length	Character of Work	Federal	State	Other	Total
6	NHPPI 168.50	I904142	MOORCROFT TO SUNDANCE	* INYAN KARA EASTBOUND LANE	90	168.50	177.00	8.50	PAVEMENT REHABILITATION	10,571	825	0	11,396

FY TOTAL: 14.13 \$12,654 \$1,044 \$0 \$13,698

Fiscal Year: 2024

#### **Fremont County**

**Transportation Projects** 

Fiscal Year: 2019

Trans Comm	D!-	-4	Comprel Legation	Detail Leastion	LRS ID	Begin	End	Lameth	Character of West		Cost	\$1000	
Dist	Proje	Ct	General Location	Detail Location	LRS ID	RM	RM	Length	Character of Work	Federal	State	Other	Total
7	STP 17.25	0708028	RIVERTON TO SAND DRAW	BEAVER RIM	708	17.25	24.15	6.90	PAVEMENT REHABILITATION	2,267	238	0	2,505
7	HRRR 0.00	CN10107	WIND RIVER INDIAN RESERVATION	LPA - EASTERN SHOSHONE TRIBE & NORTHERN ARAPAHO TRIBE OF THE WIND RIVER INDIAN RESERVATION IRR 5, 8, 12, 16, 19, 21, 25, 27, 33, 38, 40, 46, 49, 4004, 8005, 9003	NA	0.00	0.00	0.00	SAFETY IMPROVEMENTS	100	0	11	111
7	HRRR 0.00	CN10108	WIND RIVER INDIAN RESERVATION	LPA - EASTERN SHOSHONE TRIBE & NORTHERN ARAPAHO TRIBE OF THE WIND RIVER INDIAN RESERVATION IRR 0046	NA	0.00	0.00	0.00	GUARDRAIL	13	0	1	14
7	IRP 0.00	CN10109	MONETA TO LYSITE	MONETA AT US 20/26 TO LYSITE	5754	0.00	8.51	8.51	RECONSTRUCTION	0	901	901	1,802
7	RHC 0.00	CN10111	FREMONT COUNTY	* STATE PARK BNSF 090454U	26169	100.86	100.86	0.00	RAILROAD	33	0	33	66
7	STP 62.18	DR51739	FARSON TO LANDER	SOUTH OF LANDER; JOHNNY LEE CORNER US 14; RM 62.18	14	62.18	62.18	0.00	SLIDE REPAIR	392	41	0	433
7	NHPP 102.00	DR51892	DIVERSION DAM TO RIVERTON	DIVERSION DAM AREA	30	102.00	104.50	2.50	DRAINAGE REPAIR	1,601	168	0	1,769
7	NHPP 79.11	N202069	MUDDY GAP TO LANDER	LANDER SOUTH	20	79.11	80.16	1.05	SAFETY IMPROVEMENTS	1,073	113	0	1,186
7	NHPP 90.60	N203069	HUDSON TO RIVERTON	HUDSON NORTH STRUCTURE NO. DAX	20	90.60	97.26	6.66	ADDITIONAL LANES	7,186	755	0	7,941
7	STP-GM 41.00	P142051	FARSON TO LANDER	US 287/WY 789, WY 28	14	41.00	41.00	0.00	ITS	679	71	0	750

FY TOTAL: 25.62 \$13,344 \$2,287 \$946 \$16,577

**Transit Projects** 

Fiscal Year: 2019

								Cost	\$1000	
Trans Comm Dist	Proje	ct	General Location	Eligible Provider	Funding Source	Character of Work	Federal	State	Other	Total
7	FTA	FT19010	LANDER	CHILD DEVELOPMENT SERVICES OF FREMONT COUNTY, INC.	STATE	OPERATING/ADMIN/MAINT	0	65	32	97
7	FTA	FT19011	DUBOIS	HIGH COUNTRY SENIOR CITIZENS	STATE	OPERATING/ADMIN/MAINT	0	25	13	38
7	FTA	FT19012	LANDER	LANDER SENIOR CITIZENS CENTER, INC.	5311	OPERATING/ADMIN/MAINT	115	0	62	177
7	FTA	FT19013	RIVERTON	RIVERTON SENIOR CITIZENS CENTER, INC.	STATE	OPERATING/ADMIN/MAINT	0	90	50	140
7	FTA	FT19014	SHOSHONI	SHOSHONI SENIOR CITIZENS CENTER	STATE	OPERATING/ADMIN/MAINT	0	4	2	6
7	FTA	FT19015	RIVERTON	FREMONT COUNTY ASSOCIATION OF GOVERNMENTS DBA WIND RIVER TRANSIT AUTHORITY	5311	OPERATING/ADMIN/MAINT	620	0	323	943

#### **Fremont County**

Transit Proje	ects			_		_	_	F	iscal Ye	ear: 2019
				F11.71.	F P			Cost	\$1000	
Trans Comm Dist	Dist Project	General Location	Eligible Provider	Funding Source	Character of Work	Federal	State	Other	Total	
7	FTA	FT19057		FREMONT COUNTY ASSOCIATION OF GOVERNMENTS DBA WIND RIVER TRANSIT AUTHORITY	5339	PURCHASE ONE HEAVY-DUTY BUS	158	0	39	197
7	FTA	FT19061	LANDER	LANDER SENIOR CITIZENS CENTER, INC.	5339	PURCHASE TWO MINI VANS	35	0	9	44
7	FTA	FT19072	RIVERTON	RIVERTON SENIOR CITIZENS CENTER, INC.	5339	PURCHASE ONE LIGHT-DUTY BUS	52	0	13	65

FY TOTAL: \$980 \$543 \$1,707 \$184

<b>Aeronautics</b>	Projects						F	iscal Ye	ear: 2019
Aero Comm	Proje	act	General Location		Character of Work		Cost	\$1000	
Dist	110,6		General Location		Character of Work	Federal	State	Other	Total
3	AERO	ADU001A	DUBOIS		PAVEMENT MAINTENANCE	0	125	14	139
3	AERO	ALN001A	LANDER		PAVEMENT MAINTENANCE	0	90	10	100
3	AERO	ARI001A	RIVERTON		PAVEMENT	0	16	4	20
3	AERO	ARI002A	RIVERTON		PAVEMENT MAINTENANCE	0	473	53	526
	•	•	•	FY TOTAL:	•	\$0	\$704	\$81	\$785

WYCN001 28 of 101

#### **Fremont County**

**Aeronautics Projects** 

Transportation Projects

Trans Comm						Begin	End				Cost \$	1000	
Dist	Proje	ect	General Location	Detail Location	LRS ID	RM	RM	Length	Character of Work	Federal	State	Other	Total
/	NHPP-GM 0.00	B185002	RIVERTON	RIVERTON MAIN STREET/US 26	30	131.20	133.25	2.05	ADA IMPROVEMENTS	1,897	199	0	2,096
7	NHPP 47.22	N202072	MUDDY GAP TO LANDER	BEAVER RIM	20	47.22	54.43	7.21	PAVEMENT REHABILITATION	3,309	348	0	3,657
/	NHPP-GM 75.33	N202075	TRANSPORTATION DISTRICT 5	SOUTH HALF OF DISTRICT	20	75.33	75.33	0.00	DRAINAGE REPAIR	452	48	0	500
7	NHPP 56.40	N302054	DUBOIS TO DIVERSION DAM	US 26/287	30	56.40	67.25	10.85	PAVEMENT REHABILITATION	6,108	642	0	6,750
7	NHPP 132.20	N303057	RIVERTON	MAJOR STREET AND MAIN STREET	30	132.20	132.20	0.00	MODIFY INTERSECTION	215	23	0	238
	ARSCT 70.00	N341A03	SHOSHONI TO CASPER	US 20/26 TURN LANES	34	70.00	70.00	0.00	SAFETY IMPROVEMENTS	0	0	259	259
						FY T	OTAL:	20.11		\$11,981	\$1,260	\$259	\$13,500

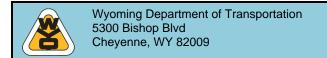
Fiscal Year: 2020

Fiscal Year: 2020

Aero Comm							Cost \$	1000	
Dist	Proj	ect	General Location		Character of Work	Federal	State	Other	Total
3	AERO	ADU002A	DUBOIS		AIRPORT EQUIPMENT	0	117	13	130
3	AERO	ARI003A	RIVERTON		AIRPORT EQUIPMENT	0	495	55	550
3	AERO	ARIW32E	RIVERTON		PAVEMENT	900	36	24	960
				FY TOTAL:		\$900	\$648	\$92	\$1,640

Transportation Projects Fiscal Year: 2021

Trans Comm						Begin	End				Cost \$	1000	
Dist	Proj	ect	General Location	Detail Location	LRS ID	RM	RM	Length	Character of Work	Federal	State	Other	Total
7	NHPP 0.00	N151027	LANDER TO FORT WASHAKIE	LANDER STREETS AND LANDER-FT WASHAKIE	15	10.00	24.17	14.17	PAVEMENT REHABILITATION	8,891	934	0	9,825
7	NHPP 64.27	N202070	MUDDY GAP TO LANDER	US 287/WY 789	20	64.27	74.21	9.94	PAVEMENT REHABILITATION	4,166	438	0	4,604



#### **Fremont County**

**Transportation Projects** 

Fiscal Year: 2021

Trans Comm						Begin	End				Cost \$	1000	
Dist	Proje	ect	General Location	Detail Location	LRS ID	RM	RM	Length	Character of Work	Federal	State	Other	Total
7	STP 133.19	N302053	RIVERTON	MAIN STREET	30	133.19	133.70	0.52	PAVEMENT REHABILITATION	1,183	124	0	1,307
7	NHPP 40.68	N302055	MORAN JUNCTION TO DUBOIS	MABEL'S HILL	30	40.68	45.66	4.98	PAVEMENT REHABILITATION	2,740	288	0	3,028
FY TOTAL: 29.61								\$16,980	\$1,784	\$0	\$18,764		

**Aeronautics Projects** 

Fiscal Year: 2021

Aero Comm								Cost \$	1000	
Dist	Proj	ect	General Location			Character of Work	Federal	State	Other	Total
3	AERO	ALN003A	LANDER			PAVEMENT	300	20	13	333
3	AERO	ARI004A	RIVERTON			PAVEMENT	150	6	4	160
-	•		•	-	FY TOTAL:	•	\$450	\$26	\$17	\$493

**Transportation Projects** 

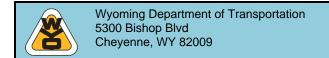
Fiscal Year: 2022

Trans Comm						Begin	End				Cost \$	1000	
Dist	Proj	ect	General Location	Detail Location	LRS ID	RM	RM	Length	Character of Work	Federal	State	Other	Total
7	STP 24.15	0708029	RIVERTON TO SAND DRAW	BEAVER RIM SOUTH	708	24.15	34.59	10.44	PAVEMENT REHABILITATION	2,180	229	0	2,409
7	NHPP 2.00	N151028	LANDER TO FORT WASHAKIE	US 287	15	2.00	6.00	4.00	GRADING	1,220	128	0	1,348
7	NHPP 72.07	N302056	DUBOIS TO DIVERSION DAM	CROWHEART SECTION	30	72.07	85.03	12.96	PAVEMENT REHABILITATION	4,366	459	0	4,825
7	NHPP 75.00	N342047	WALTMAN TO SHOSHONI	WALTMAN-SHOSHONI	34	75.00	99.53	24.53	ADDITIONAL LANES	4,068	427	0	4,495
7	NHPP 100.47	N342051	SHOSHONI TO THERMOPOLIS	BADWATER SECTION	34	100.47	108.80	8.33	PAVEMENT REHABILITATION	5,520	580	0	6,100
						FY T	OTAL:	60.26		\$17,354	\$1,823	\$0	\$19,177

**Aeronautics Projects** 

Fiscal Year: 2022

I	A C	i -						Cost \$	1000	
	Aero Comm Dist	Proj	ect	General Location		Character of Work	Federal	State	Other	Total
	3	AERO	ADU003A	DUBOIS		PAVEMENT	600	0	67	667



#### **Fremont County**

**Aeronautics Projects** 

Fiscal Year: 2022

Aero Comm							Cost \$	1000	
Dist	Proj	ect	General Location		Character of Work	Federal	State	Other	Total
3	AERO	ALN003B	LANDER		PAVEMENT	3,300	220	147	3,667
3	AERO	ARI004B	RIVERTON		PAVEMENT	2,300	92	61	2,453

FY TOTAL: \$6,200 \$312 \$275 \$6,787

**Transportation Projects** 

Fiscal Year: 2023

Trans Comm						Begin	End				Cost \$	1000	
Dist	Proje	ect	General Location	Detail Location	LRS ID	RM	RM	Length	Character of Work	Federal	State	Other	Total
7	NHPP 74.21	N202073	MUDDY GAP TO LANDER	LYONS VALLEY	20	74.21	79.10	4.89	PAVEMENT REHABILITATION	2,742	288	0	3,030
7	NHPP 23.39	N202074	JEFFREY CITY TO SWEETWATER STATION JUNCTION		20	23.39	31.50	8.11	PAVEMENT REHABILITATION	3,847	404	0	4,251
7	NHPP 92.41	N303058	DUBOIS TO DIVERSION DAM	BULL LAKE	30	92.41	96.94	4.53	PAVEMENT REHABILITATION	2,262	238	0	2,500
7	NHPP 109.00	N342048	SHOSHONI TO THERMOPOLIS	US 20/WY 789	34	109.00	112.00	3.00	ADDITIONAL LANES	3,418	359	0	3,777
	•		•			FY T	ΩΤΔΙ ·	20.53		\$12 269	\$1 289	\$0	\$13 558

**Aeronautics Projects** 

Fiscal Year: 2023

Aero Comm							Cost \$	1000	
Dist	Proj	ect	General Location		Character of Work	Federal	State	Other	Total
3	AERO	ALN004A	LANDER		PAVEMENT MAINTENANCE	0	203	23	226
3	AERO	ARI005A	RIVERTON		PAVEMENT MAINTENANCE	0	608	68	676
	•			FY TOTAL:		\$0	\$811	\$91	\$902

Transportation Projects Fiscal Year: 2024

Trans Comn	,					Begin	End				Cost \$	1000	
Dist	Proj	ect	General Location	Detail Location	LRS ID	RM	RM	Length	Character of Work	Federal	State	Other	Total
7	NHPP 24.17	N151029	LANDER TO FORT WASHAKIE	* DIVERSION DAM	15	24.17	31.60	7.43	PAVEMENT RESURFACE	3,439	361	0	3,800
7	NHPP 67.25	N302058	LANDER TO FORT WASHAKIE	* CHECK STATION EAST	34	67.25	72.07	4.82	PAVEMENT RESURFACE	2,715	285	0	3,000

### **Fremont County**

**Transportation Projects** 

Trans Comm						Begin	End				Cost \$	1000	
Dist	Project	ect	General Location	Detail Location	LRS ID	RM	RM	Length	Character of Work	Federal	State	Other	Total
7	STP 51.14	P142052	FARSON TO LANDER	* SOUTH PASS/BEAVER CREEK	14	51.14	57.04	5.90	PAVEMENT RESURFACE	2,715	285	0	3,000

FY TOTAL: 18.15 \$8,869 \$931 \$9,800

Fiscal Year: 2024

#### **Goshen County**

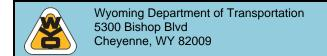
Transportation	on Projects										F	iscal Ye	ar: 2019
Trans Comm	Proje	oct	General Location	Detail Location	LRS ID	Begin	End	Length	Character of Work		Cost	\$1000	
Dist	FTOJE		General Location	Detail Location	LNOID	RM	RM	Lengui	Character of Work	Federal	State	Other	Total
1	STP 7.00	0803140	VETERAN	VETERAN NORTH	803	7.00	14.10	7.10	PAVEMENT REHABILITATION	2,931	308	0	3,239
1	STP-BROS 8.20	0C07086	GOSHEN COUNTY	HORSE CREEK STRUCTURE NO. EYB	9343	8.20	8.20	0.00	BRIDGE REPLACEMENT	713	0	75	788
1	RHC-P 0.00	CN07108	GOSHEN COUNTY	* TORRINGTON; CR 53D BNSF 089204K	6125	0.02	0.02	0.00	RAILROAD	248	0	28	276
						FY :	TOTAL:	7.10		\$3,892	\$308	\$103	\$4,303

Transit Proje	cts							F	iscal Ye	ear: 2019
								Cost	\$1000	
Trans Comm Dist	Dist Project		General Location	Eligible Provider	Funding Source	Character of Work	Federal	State	Other	Total
1	FTA	FT19016	TORRINGTON	DIVERSIFIED SERVICES, INC.	STATE	OPERATING/ADMIN/MAINT	0	30	15	45
1	FTA	FT19017	LIORRINGION	GOSHEN COUNTY SENIOR FRIENDSHIP CENTER	5311	OPERATING/ADMIN/MAINT	152	0	75	227
					FY TOTAL:		\$152	\$30	\$90	\$272

**Aeronautics Projects** 

Aeronautics	Aeronautics Projects Fiscal Year: 20											
Aero Comm	Proje	oct	General Location			Character of Work				0		
Dist	Dist Project		General Location			Character of Work	Federal	State	Other	Total		
1	AERO	ATOR16B	TORRINGTON			PAVEMENT	1,800	120	80	2,000		
	•	•	•		FY TOTAL:	•	\$1,800	\$120	\$80	\$2,000		

WYCN001 33 of 101



#### **Goshen County**

**Transportation Projects** 

Fiscal Year: 2020

Trans Comm						Begin	End				Cost \$	1000	
Dist	Proje	ect	General Location	Detail Location	LRS ID	RM	RM	Length	Character of Work	Federal	State	Other	Total
7	NHPP 115.64	N853092	LINGLE TO LUSK	RAWHIDE SECTION	85	115.64	130.11	14.47	PAVEMENT REHABILITATION	5,593	588	0	6,181
	RHC-P 82.23	N853094	GOSHEN COUNTY	SILVER TIP UPRR 816334P	85	82.23	82.23	0.00	RAILROAD	248	0	28	276
1	NHPP 93.20	N853097		VALLEY AND MAIN STREET ADA & PEDESTRIAN SIGNAL	85	93.20	93.20	0.00	ADA IMPROVEMENTS	226	24	0	250
						FY T	OTAL:	14.47		\$6.067	\$612	\$28	\$6.707

**Aeronautics Projects** 

Fiscal Year: 2020

					_						
Aero Comm Dist							Cost \$		\$1000		
		Proj	ect	General Location			Character of Work	Federal	State	Other	Total
	1	AERO	ATO002A	TORRINGTON			AIRPORT EQUIPMENT	0	90	10	100
						FY TOTAL:		\$0	\$90	\$10	\$100

**Transportation Projects** 

Fiscal Year: 2021

Trans Comm						Begin	End			Cost \$1000		1000	
Dist	Proje	ect	General Location	Detail Location	LRS ID	RM	RM	Length	Character of Work	Federal	State	Other	Total
1	STP 7.55	0807007	TORRINGTON	HUNT ROAD/EAST SECTION/WY 92	807	7.55	14.07	6.52	PAVEMENT REHABILITATION	2,034	214	0	2,248
						FY To	OTAL:	6.52		\$2,034	\$214	\$0	\$2,248

**Aeronautics Projects** 

Fiscal Year: 2021

Aero Comm						Cost \$		\$1000		
Dist	" Project		General Location		Character of Work	Federal	State	Other	Total	
1	AERO	ATOR16C	TORRINGTON			PAVEMENT	2,700	180	120	3,000
					FY TOTAL:		\$2,700	\$180	\$120	\$3,000

**Aeronautics Projects** 

Fiscal Year: 2022

	<u>.</u>		_	_		<u>-</u> .	_			
Aero Comm						PAVEMENT MAINTENANCE 0 135	1000			
Dist	Proj	ect	General Location			Character of Work	Federal	State	Other	Total
1	AERO	ATO003A	TORRINGTON			PAVEMENT MAINTENANCE	0	135	15	150
	•				FY TOTAL:		\$0	\$135	\$15	\$150

#### **Goshen County**

**Transportation Projects** 

Fiscal	Year:	2023

Trans Comm						Begin	End			Cost \$1000				
Dist	Proj	ect	General Location	Detail Location	LRS ID	RM	RM	Length	Character of Work	Federal	State	Other	Total	
1	STP 14.10	0803141	VETERAN TO YODER	VETERAN ROAD	803	14.10	23.12	9.02	PAVEMENT REHABILITATION	3,635	382	0	4,017	
1	NHPP 48.63	N283012	TORRINGTON TO NEBRASKA	*	28	48.63	56.26	7.63	PAVEMENT REHABILITATION	2,895	304	0	3,199	
						FY T	ΟΤΔΙ ·	16 65		\$6.530	\$686	\$0	\$7 216	

**Transportation Projects** 

Fiscal Year: 2024

Trans Comm						Begin	End			Cost \$1000			
Dist	Proj	ect	General Location	Detail Location	LRS ID	RM	RM	Length	Character of Work	Federal	State	Other	Total
1	STP 0.00	0802192	HUNTLEY	* TABLE MOUNTAIN ROAD/WY 158	802	0.00	8.02	8.02	PAVEMENT RESURFACE	2,036	214	0	2,250
FY TOTAL: 8					8.02		\$2,036	\$214	\$0	\$2,250			

### **Hot Springs County**

Transporta	tion Projects										F	iscal Ye	ear: 2019
Trans Comm	Proje	not.	General Location	Detail Location	LRS ID	Begin	End	Longth	Character of Work		Cost	\$1000	
Dist	Project	General Location	Detail Location	LK3 ID	RM	RM	Length	Character of Work	Federal	State	Other	Total	
5	SCP-TC 139.80	N343032	THERMOPOLIS TO WORLAND	LUCERNE NORTH	34	139.80	146.60	6.80	PAVEMENT REHABILITATION	0	2,198	0	2,198
	FY TOTA							6.80		\$0	\$2,198	\$0	\$2,198

T	ransit Proje	cts							F	iscal Ye	ear: 2019
									Cost	\$1000	
Ľ	rans Comm Dist	Project	General Location	Eligible Provider	Funding Source	Character of Work	Federal	State	Other	Total	
	5	FTA	FT19019		HOT SPRINGS COUNTY SENIOR CITIZENS CENTER, INC.	STATE	OPERATING/ADMIN/MAINT	0	40	20	60
						FY TOTAL:		\$0	\$40	\$20	\$60

**Aeronautics Projects** Fiscal Year: 2019

Aero Comm	Dunia	-4	Onnerel Leastier		Observator of Worls		Cost	\$1000	
Dist	t Project	Ct	General Location		Character of Work	Federal	State	Other	Total
4	AERO	AHS001A	THERMOPOLIS		PAVEMENT MAINTENANCE	300	20	13	333
				FY TOTAL:		\$300	\$20	\$13	\$333

WYCN001 36 of 101

## **Hot Springs County**

Transportat	tion Projec	ts									Fis	cal Year	r: <b>2020</b>
Trans Comm				5		Begin	End				Cost \$	1000	
Dist	Proj	ect	General Location	Detail Location	LRS ID	RM	RM	Length	Character of Work	Federal	State	Other	Total
	NHPP 130.82	N343044	THERMOPOLIS	US 20/WY 789	34	130.82	133.40	2.58	PAVEMENT REHABILITATION	3,266	343	0	3,609
5	NHPP-GM 113.00	N343046	SHOSHONI TO THERMOPOLIS	WIND RIVER CANYON	34	113.00	128.00	15.00	SLIDE REPAIR	3,059	322	0	3,381
						FV T	OTAL ·	17 58		\$6 325	\$665	\$0	\$6 990

Aeronaution	s Projects							Fis	scal Yea	r: 2022
Aero Comm							Cost \$	1000		
Dist	I Project	ect	General Location			Character of Work	Federal	State	Other	Total
4	AERO	AHS002A	THERMOPOLIS			AIRPORT EQUIPMENT	450	30	20	500
,					FY TOTAL:		\$450	\$30	\$20	\$500

Transportat	tion Projec	ts									Fis	cal Year	r: <b>2023</b>
Trans Comm				5		Begin	End				Cost \$	1000	
Dist	Proje	ect	General Location	Detail Location	LRS ID	RM	RM	Length	Character of Work	Federal	State	Other	Total
5	NHPP 141.80	N343045	THERMOPOLIS TO WORLAND	SLOPE FLATTENING	34	141.80	148.00	6.20	GRADING	1,810	190	0	2,000
5	NHPP 133.20	N343047	THERMOPOLIS TO KIRBY	* NORTH THERMOPOLIS	34	133.20	139.80	6.60	PAVEMENT RESURFACE	3,801	399	0	4,200
•	•	•	•	·		FY T	OTAL:	12.80	•	\$5.611	\$589	\$0	\$6,200

Tra	nsportat	ion Projec	ts									Fis	scal Yea	r: 2024
Trai	ns Comm				<b>5</b>		Begin	End				Cost \$	1000	
	Dist	Project		General Location	Detail Location	LRS ID	RM	RM	Length	Character of Work	Federal	State	Other	Total
	5	NHPP 3.27	N331029	THERMOPOLIS TO MEETEETSE	* OWL CREEK	33	3.27	8.18	4.91	PAVEMENT RESURFACE	2,896	304	0	3,200
	FY TOTAL: 4.91										\$2,896	\$304	\$0	\$3,200

WYCN002 37 of 101

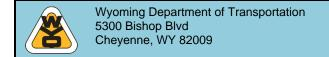
### **Johnson County**

Transportation	ansportation Projects Fiscal Year: 2019														
Trans Comm	Proje		General Location	Detail Location	LRS ID	Begin	End	Length	Character of Work		Cost	\$1000			
Dist	Dist Project	General Location	Detail Location	LK3 ID	RM	RM	Lengin	Character of Work	Federal	State	Other	Total			
4	CM 0.00	CM18406	JOHNSON COUNTY	DEAD HORSE, SCHOONOVER, STREETER, TTT, LOWER SUSSEX, TW, TIPERARY, TRABING, IRIGARAY ROADS; LPA-JOHNSON COUNTY	6708	0.00	6.00	6.00	ENVIRONMENTAL	275	0	69	344		
	FY TOTAL: 6.00 \$:										\$0	\$69	\$344		

Transit Proje	cts							F	iscal Ye	ar: 2019
								Cost	\$1000	
Trans Comm Dist	Dist Project	ect	General Location	Eligible Provider	Funding Source	Character of Work	Federal	State	Other	Total
4	FTA	FT19020	BUFFALO	BUFFALO SENIOR CENTER, INC.	5311	OPERATING/ADMIN/MAINT	94	0	47	141
4	FTA	FT19056	BUFFALO	BUFFALO SENIOR CENTER, INC.	5339	PURCHASE TWO MINI VANS	72	0	18	90
					FY TOTAL:		\$166	\$0	\$65	\$231

Aeronautics	Projects						_	F	iscal Ye	ear: 2019
Aero Comm	Proje	oct	General Location		Character of Work		Cost	\$1000		
Dist	Project   General Location				Character of Work	Federal	State	Other	Total	
5	AERO	ABY001A	BUFFALO			AIRPORT EQUIPMENT	300	20	13	333
	•				FY TOTAL:		\$300	\$20	\$13	\$333

WYCN001 38 of 101



#### **Johnson County**

Aeronautics Projects Fiscal Year: 2020

ı	Aero Comm							Cost \$	1000	
	Dist	Proj	ect	General Location		Character of Work	Federal	State	Other	Total
	5	AERO	ABY002A	BUFFALO		PAVEMENT MAINTENANCE	0	180	20	200
	5	AERO	ABY003A	BUFFALO		PAVEMENT	1,150	77	51	1,278
					EA TULVI -		\$1 15D	\$257	<b>\$71</b>	\$1 //78

Transportation Projects Fiscal Year: 2021

Trans Comm						Begin	End				Cost \$	1000	
Dist	Proj	ect	General Location	Detail Location	LRS ID	RM	RM	Length	Character of Work	Federal	State	Other	Total
	NHPPI 244.00	0255095	CASPER TO KAYCEE	TTT SECTION/NORTH BOUND LANE STRUCTURE NO. AJT, AJV, AJY, AKA, AKC, AKE	25	244.00	253.07	9.07	PAVEMENT REHABILITATION	9,241	721	0	9,962
						FY T	OTAL:	9.07		\$9.241	\$721	\$0	\$9.962

Aeronautics Projects Fiscal Year: 2021

Aero Comm	Aero Comm Project							Cost \$	1000	
			General Location		Character of Work	Federal	State	Other	Total	
5	AERO	ABY004A	BUFFALO			AIRPORT LIGHTING OR SIGNAGE	150	10	7	167
					FY TOTAL:		\$150	\$10	\$7	\$167

Transportation Projects Fiscal Year: 2022

Ī	Trans Comm						Begin	End				Cost \$	1000	
L	Dist	Proje	ect	General Location	Detail Location	LRS ID	RM	RM	Length	Character of Work	Federal	State	Other	Total
Ī	4	NHF 254.00	l255112	KAYCEE TO BUFFALO	KAYCEE NORTH	25	254.00	257.00	3.00	ITS	1,533	120	0	1,653
	4	NHPP 52.47	N362037	TEN SLEEP TO BUFFALO	* COUNTY LINE EAST	36	52.47	59.20	6.73	PAVEMENT REHABILITATION	4,078	429	0	4,507
-					EV T	OTAL ·	0.73		<b>\$5 611</b>	\$5/0	¢n	\$6.160		

Transportation Projects Fiscal Year: 2023

Trans Comm						Begin	End				Cost \$	1000	
Dist	Project		General Location	Detail Location	LRS ID	RM	RM	Length	Character of Work	Federal	State	Other	Total
4	NHPPI 272.11	l255117	KAYCEE TO BUFFALO	DISTRICT BOUNDARY NORTH	25	272.11	279.79	7.68	PAVEMENT RESURFACE	4,475	349	0	4,824

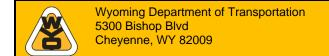
## **Johnson County**

**Transportation Projects** 

Fiscal	Year:	2023

Trans Comm						Begin	End				Cost \$	1000	
Dist	Proj	ect	General Location	Detail Location	LRS ID	RM	RM	Length	Character of Work	Federal	State	Other	Total
	NHPPI 244.00	l255118		TTT SECTION SOUTHBOUND LANE STRUCTURE NO. AJU, AJW, AJZ, AKB, AKD, AKF	25	244.00	253.07	9.07	PAVEMENT REHABILITATION	9,994	780	0	10,774
	EV TOTAL: 16.75									\$14.460	¢1 120	40	\$15 508

Transportat	ansportation Projects Fiscal Year: 2024													
Trans Comm						Begin	End				Cost \$	1000		
Dist	Proje	ect	General Location	Detail Location	LRS ID	RM	RM	Length	Character of Work	Federal	State	Other	Total	
4	STP 298.02	P591008	BUFFALO	* I-25, I-90 INTERCHANGE/WY 196 JUNCTION/US 16	59	298.02	301.34	3.32	PAVEMENT REHABILITATION	4,178	439	0	4,617	
	FY TOTAL: 3.32									\$4,178	\$439	\$0	\$4,617	



### **Laramie County**

**Transportation Projects** 

Fiscal Year: 2019

Trans Comm	Dun's s		0	Detail Leasties	10010	Begin	End	l amouth	Ohanastan of Wards		Cost	\$1000	
Dist	Projec	t	General Location	Detail Location	LRS ID	RM	RM	Length	Character of Work	Federal	State	Other	Total
1	STP-BR 0.89	1104015	PINE BLUFFS TO ALBIN	NORTH SECTION/WY 215 STRUCTURE NO. CRO & CRN	1104	0.89	0.89	0.00	BRIDGE REPLACEMENT	1,898	199	0	2,097
1	STPU-CH 0.00	B171028	CHEYENNE	INTERSECTION PRAIRIE AVENUE AND FRONTIER MALL DRIVE LPA-CITY OF CHEYENNE	4059	101.52	101.52	0.00	MODIFY INTERSECTION	1,629	0	171	1,800
1	TIDP 0.00	B191027	CHEYENNE	VARIOUS LOCATIONS	107	2.94	2.94	0.00	TRAFFIC SYSTEMS	936	684	0	1,620
1	CD 0.00	CD16103	CHEYENNE	PATH CHICAGO BURLINGTON & QUINCY RAIL TRAIL LPA - CITY OF CHEYENNE	20178	103.98	103.98	0.00	COMMUNITY DEVELOPMENT	200	0	50	250
1	CD 101.97	CD17102	CHEYENNE	BETWEEN EVANS AVENUE AND AIRPORT PARKWAY NORTH TO CHEYENNE REGIONAL AIRPORT TERMINAL LPA - CITY OF CHEYENNE	4026	101.96	101.96	0.00	COMMUNITY DEVELOPMENT	226	0	57	283
1	CD 0.00	CD18101	CHEYENNE	WEST ALLISON ROAD LPA-CITY OF CHEYENNE	6868	0.30	0.45	0.15	COMMUNITY DEVELOPMENT	246	0	61	307
1	RHC 0.00	CN02105	LARAMIE COUNTY	* COUNTY ROAD 109 BNSF 245525W	6722	8.28	8.28	0.00	RAILROAD	33	0	33	66
1	RHC 0.00	CN02106	LARAMIE COUNTY	* CR 103-1 MCLEES ROAD BNSF 245549K	6718	0.56	0.56	0.00	RAILROAD	33	0	33	66
1	RHC 361.79	N561042	CHEYENNE	* LINCONLWAY; BNSF 245696X	56	361.79	361.79	0.00	RAILROAD	66	0	66	132
1	SCP-TC 35.30	N852003	CHEYENNE TO TORRINGTON	GUN BARREL SOUTH STRUCTURE NO. NCW, NCX	85	35.30	47.00	11.70	PAVEMENT REHABILITATION	0	5,080	0	5,080
1	RHC 43.94	W211017	CHEYENNE	* WY 211 JORDAN RANCH BNSF 245662D	211	43.94	43.94	0.00	RAILROAD	33	0	33	66
	•		•			FY	TOTAL:	11.85		\$5,300	\$5,963	\$504	\$11.767

**Transit Projects** 

Fiscal Year: 2019

					<b>-</b>			Cost	\$1000	
Trans Comm Dist	Proje	ct	General Location	Eligible Provider	Funding Source	Character of Work	Federal	State	Other	Total
1	FTA	FT19041	CHEYENNE	CITY OF CHEYENNE TRANSIT PROGRAM	STATE	OPERATING	0	112	86	198
1	FTA	FT19043	CHEYENNE	WYDOT RTAP FUNDING	RTAP	RTAP	36	0	0	36
1	FTA	FT19046	CHEYENNE	CITY OF CHEYENNE	5305D	PLANNING	242	0	25	267
1	FTA	FT19048	PINE BLUFFS	PINE BLUFFS SENIOR CITIZENS, INC.	STATE	OPERATING/ADMIN/MAINT	0	13	9	22
1	FTA	FTDMN19	CHEYENNE	WYDOT STATE ADMINISTRATION FUNDING	5311	STATE ADMINISTRATION	391	0	0	391
<u> </u>					FY TOTAL:		\$669	\$125	\$120	\$914

41 of 101


## **Laramie County**

Aeronautics Projects Fiscal Year: 2019

Aero Comm	I Project I	Project General Location				Character of Work		Cost	\$1000	
Dist	Proje	ct	General Location			Character of Work	Federal	State	Other	Total
1	AERO	A82001A	PINE BLUFFS			BUILDINGS	200	13	9	222
1	AERO	ACY001B	CHEYENNE			PAVEMENT	530	35	24	589
					FY TOTAL:		\$730	\$48	\$33	\$811

## **Laramie County**

Transporta	tion Project	ts	T						cal Yea	r: 2020			
Trans Comm Dist	Proje	ect	General Location	Detail Location	LRS ID	Begin RM	End RM	Length	Character of Work	Federal	Cost \$	0ther	Total
1	STP-BR 0.00	B201005	TRANSPORTATION DISTRICT 1	STRUCTURE NO. DER, AAJ, CRB, ABK	25	3.29	3.29	0.00	STRUCTURE REPAIR	1,959	206	0	2,165
1	STP-BR 0.00	B201006	TRANSPORTATION DISTRICT 1	VARIOUS LOCATIONS STRUCTURE NO. MCJ, MCK, ABP, MFT, AAN, AAO, FLF	25	13.83	13.83	0.00	STRUCTURE REPAIR	905	95	0	1,000
1	RHC-P 0.00	CN02107	LARAMIE COUNTY	* CR 228A QUARRY ROAD BNSF 245534V	6944	0.58	0.58	0.00	RAILROAD	248	0	28	276
1	RHC-P 0.00	CN02108	LARAMIE COUNTY	* CR 103-1 MCLEES ROAD BNSF 245549K	6718	0.56	0.56	0.00	RAILROAD	248	0	28	276
1	RHC-P 0.00	CN02109	LARAMIE COUNTY	* CR 228 FISHER CANYON BNSF 245533N	6939	0.13	0.13	0.00	RAILROAD	248	0	28	276
1	SSP-TO 18.98	l251169	INTERSTATE 25	NORTH CHEYENNE; CLOSURE GATE SIGNS/FLASHERS	25	18.98	18.98	0.00	SAFETY IMPROVEMENTS	0	254	0	254
1	HSIP 0.00	l251170	CHEYENNE	CHEYENNE MARGINAL	25	0.00	11.50	11.50	SAFETY IMPROVEMENTS	1,503	117	0	1,620
1	NHPPI 372.40	I806209	CHEYENNE TO PINE BLUFFS	HILLSDALE SECTION; STRUCTURE NO. AZR, AZS, AZP, AZT, AZQ, AZU	80	372.40	382.30	9.90	PAVEMENT REHABILITATION	14,576	1,138	0	15,714
1	SCP-TC 47.00	N852004	CHEYENNE TO TORRINGTON	GUN BARREL NORTH	85	47.00	52.00	5.00	PAVEMENT REHABILITATION	0	1,921	0	1,921
1	SCP-TC 52.00	N852005	CHEYENNE TO TORRINGTON	MERIDEN STRUCTURE NO. BWE, BWF	85	52.00	56.64	4.64	PAVEMENT REHABILITATION	0	2,234	0	2,234
1	RHC-P 49.93	W211018	LARAMIE COUNTY	* WY 211 JORDAN RANCH ROAD BNSF 245662D	211	49.94	49.94	0.00	RAILROAD	248	0	28	276
1	RHC-P 20.89	W211019	LARAMIE COUNTY	* WY 211 BNSF 245528S	211	20.89	20.89	0.00	RAILROAD	248	0	28	276



### **Laramie County**

**Transportation Projects** 

Fiscal Year: 2020

Trans Comm		Project				Begin	End				Cost \$	1000	
Dist	Proj	ect	General Location	Detail Location	LRS ID	RM	RM	Length	Character of Work	Federal	State	Other	Total
1	RHC-P 17.12	W211020	LARAMIE COUNTY	* WY 211 FEDERAL BNSF 245526D	211	17.12	17.12	0.00	RAILROAD	248	0	28	276
FY TOTAL:						31.04		\$20,431	\$5,965	\$168	\$26,564		

Aeronautics Projects Fiscal Year: 2020

Aero Comm	Aero Comm Dist Project						Cost \$	1000	
			General Location		Character of Work	Federal	State	Other	Total
1	AERO	ACY001C	CHEYENNE		PAVEMENT	14,650	977	651	16,278
				FY TOTAL:		\$14.650	\$977	\$651	\$16.278

Transportation Projects Fiscal Year: 2021

Trans Comm						Begin	End				Cost \$	1000	
Dist	Proje	ect	General Location	Detail Location	LRS ID	RM	RM	Length	Character of Work	Federal	State	Other	Total
М	HSIP 0.00	B211027	CHEYENNE	CHEYENNE STREETS; VARIOUS LOCATIONS	56	362.47	362.47	0.00	TRAFFIC SYSTEMS	1,086	114	0	1,200
1	NHPP 9.74	l180021	CHEYENNE	WARREN AVENUE/LINCOLNWAY-24TH STREET	180	9.74	10.27	0.53	PAVEMENT REHABILITATION	2,177	229	0	2,406
1 1	NHPPI-PM 11.50	l251168	CHEYENNE TO CHUGWATER	RANDALL AVENUE-HORSE CREEK INTERCHANGE	25	11.50	17.00	5.50	PAVEMENT REHABILITATION	3,133	329	0	3,462
						FY T	OTAL:	6.03		\$6,396	\$672	\$0	\$7,068

Aeronautics Projects Fiscal Year: 2021

Aero Comm							Cost \$	1000	
Dist	Proj	ect	General Location		Character of Work	Federal	State	Other	Total
1	AERO	A82002A	PINE BLUFFS		AIRPORT EQUIPMENT	0	225	25	250
				FY TOTAL:		\$0	\$225	\$25	\$250

### **Laramie County**

**Transportation Projects** 

Fiscal Year: 2022

ſ	Trans Comm						Begin	End				Cost \$	1000	
	Dist	Proje	ect	General Location	Detail Location	LRS ID	RM	RM	Length	Character of Work	Federal	State	Other	Total
	1	STP 0.94	6738002		I-80 PARSLEY BOULEVARD STRUCTURE NO. AZD	6738	0.94	0.94	0.00	BRIDGE REPLACEMENT	1,895	199	0	2,094
	1	NHPP 10.10	l180024		CENTRAL AVENUE/PERSHING BOULEVARD-22ND STREET	180	10.10	10.70	0.60	PAVEMENT REHABILITATION	908	95	0	1,003
							FY T	OTAL:	0.60		\$2,803	\$294	\$0	\$3,097

**Aeronautics Projects** 

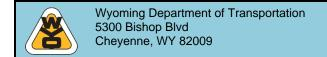
Fiscal Year: 2022

Aero Comm							Cost \$	1000	
Dist	Proj	ect	General Location		Character of Work	Federal	State	Other	Total
1	AERO	A82003A	PINE BLUFFS		PAVEMENT MAINTENANCE	0	150	17	167
				FY TOTAL:		\$0	\$150	\$17	\$167

**Transportation Projects** 

Fiscal Year: 2023

Trans Comm						Begin	End				Cost \$	1000	
Dist	Proje	ect	General Location	Detail Location	LRS ID	RM	RM	Length	Character of Work	Federal	State	Other	Total
1	STP 0.00	1104014	PINE BLUFFS TO ALBIN	SOUTH SECTION/WY 215	1104	0.00	9.85	9.85	PAVEMENT REHABILITATION	3,092	325	0	3,417
1	STP 401.76	1111003	PINE BLUFFS TO NEBRASKA	* EAST/US 30	1111	401.76	403.02	1.26	PAVEMENT REHABILITATION	557	59	0	616
1	STP 0.00	1123001	ARCHER TO HILLSDALE	I-80 SERVICE ROAD	1123	0.00	6.96	6.96	PAVEMENT RESURFACE	2,146	226	0	2,372
1	NHPP 10.27	l180025	CHEYENNE	* WARREN AVENUE/24TH STREET- PERSHING BOULEVARD	180	10.27	10.76	0.49	PAVEMENT REHABILITATION	742	78	0	820
	NHPPI 393.40	1806207	CHEYENNE TO PINE BLUFFS	PINE BLUFFS WEST STRUCTURE NO. BAF, BAG, BAH, BAI	80	393.40	400.50	7.10	PAVEMENT REHABILITATION	6,559	512	0	7,071
	NHPPI 357.70	I806211	LARAMIE TO CHEYENNE	ROUNDTOP - CENTRAL AVENUE INTERCHANGE STRUCTURE NO. AYZ, AZA, AZF, AZG, AZH	80	357.70	362.00	4.30	PAVEMENT REHABILITATION	3,159	247	0	3,406



### **Laramie County**

**Transportation Projects** 

Fiscal Year: 2023

Trans Co	nm						Begin	End				Cost \$	1000	
Dist		Proje	ect	General Location	Detail Location	LRS ID	RM	RM	Length	Character of Work	Federal	State	Other	Total
1	SCI 0.00	P-TC 00	W223004		TERRY RANCH ROAD/WY 223 STRUCTURE NO. CYD	223	0.00	5.69	5.69	PAVEMENT REHABILITATION	0	4,061	0	4,061
							FY T	ΟΤΔΙ ·	35 65		\$16 255	\$5 508	\$0	\$21 763

**Aeronautics Projects** 

Fiscal Year: 2023

Aero Comm							Cost \$	1000	
Dist	Proj	ect	General Location		Character of Work	Federal	State	Other	Total
1	AERO	A82004A	PINE BLUFFS		PAVEMENT	600	40	27	667
1	AERO	ACY002A	CHEYENNE		AIRPORT EQUIPMENT	450	30	20	500
			•	FY TOTAL:	•	\$1,050	\$70	\$47	\$1,167

**Transportation Projects** 

Fiscal Year: 2024

Trans Comm						Begin	End				Cost \$	1000	
Dist	Pro	ject	General Location	Detail Location	LRS ID	RM	RM	Length	Character of Work	Federal	State	Other	Total
1	NHPPI 382.30	1806208	CHEYENNE TO PINE BLUFFS	BURNS INTERCHANGE STRUCTURE NO. BAA, AZZ, AZX, AZY, BAB, BAD, BAE	80	382.30	393.40	11.10	PAVEMENT REHABILITATION	9,516	743	0	10,259
1	NHPP 365.80	N561041	CHEYENNE	US 30/PERSHING BOULEVARD/UPRR STRUCTURE NO. AZL & AZO	56	365.80	370.50	4.70	ADDITIONAL LANES	7,646	804	0	8,450
	•	•	•	•	•	FY T	OTAL:	15.80	•	\$17,162	\$1,547	\$0	\$18,709

**Transportation Projects** 

Fiscal Year: Future Year

Trans Comm						Begin	End				Cost \$	1000	
Dist	Proj	ect	General Location	Detail Location	LRS ID	RM	RM	Length	Character of Work	Federal	State	Other	Total
	STPU-CH 0.00	B191001	LARAMIE COUNTY	DIVISION AVENUE BETWEEN COLLEGE AND WALLICK; WALLICK BETWEEN DIVISION & US 85	13910	99.56	99.81	0.25	NEW CONSTRUCTION	4,845	0	509	5,354
	FY TOTAL: 0.25										\$0	\$509	\$5,354

### **Laramie County**

**Transportation Projects** Fiscal Year: 2019

Trans	Comm	_			<b>5</b>		Begin	End				Cost	\$1000	
D		Pro	ject	General Location	Detail Location	LRS ID	RM	RM	Length	Character of Work	Federal	State	Other	Total
	1	NHPPI 359.60		INTERSTATE 25 TO INTERSTATE 80	I-25 & I-80 INTERCHANGE	80	359.60	359.60	0.00	MODIFY INTERCHANGE	2,319	181	0	2,500
							FY	ΤΟΤΔΙ ·	0.00		\$2 319	\$181	\$0	\$2 500

T	ransportat	tion Projec	ts									Fis	cal Yea	r: 2022
	Trans Comm	Dun:		One well and the	Detail Leagtion	1 00 10	Begin	End	1	Observation of Worls		Cost	\$1000	
	Dist	Proje	ect	General Location	Detail Location	LRS ID	RM	RM	Length	Character of Work	Federal	State	Other	Total
		STPU-CH 0.00	B221004	CHEYENNE	LINCOLNWAY, CHRISTENSEN ROAD, DELL RANGE, FOX GLOVE DRIVE; WHITNEY ROAD	56	367.49	368.24	0.75	RECONSTRUCTION	20	0	2	22
							FY	TOTAL:	0.75		\$20	\$0	\$2	\$22

### **Lincoln County**

Transportati	on Projects										F	iscal Ye	ear: 2019
Trans Comm	Projec	nt .	General Location	Detail Location	LRS ID	Begin	End	Length	Character of Work		Cost	\$1000	
Dist	Floje	<u> </u>	General Location	Detail Location	LNOID	RM	RM	Lengui	Character of Work	Federal	State	Other	Total
3	SCP-TC 0.00	1206007	AUBURN TO AFTON	AUBURN NORTH	1206	0.00	3.38	3.38	PAVEMENT REHABILITATION	0	879	0	879
3	SCP-TC 3.38	1206008		WY 238 STRUCTURE NO. CSB, CYJ, CYT, CYW, FOL	1206	3.38	12.08	8.70	PAVEMENT REHABILITATION	0	6,363	0	6,363
3	CD 0.00	CD16311	THAYNE	THAYNE; WRIGHT STREET; VAN NOY PARKWAY LPA - TOWN OF THAYNE	14470	100.00	100.12	0.11	COMMUNITY DEVELOPMENT	115	0	29	144
3	NHPP 108.13	N103103	THAYNE TO ALPINE	ETNA NORTH	10	108.13	117.38	9.25	ADDITIONAL LANES	19,620	2,062	0	21,682
						FY T	ΓΩΤΔΙ ·	21 44		\$19 735	\$9.304	\$29	\$29.068

**Transit Projects** 

Fiscal Year: 2019

							_	Cost	\$1000	
Trans Comm Dist	Proje	ect	General Location	Eligible Provider	Funding Source	Character of Work	Federal	State	Other	Total
3	FTA	FT19021		STAR VALLEY SENIOR CITIZENS, INC.	STATE	OPERATING/ADMIN/MAINT	0	15	8	23
3	FTA	FT19022		KEMMERER SENIOR CITIZENS ASSOCIATION	STATE	OPERATING/ADMIN/MAINT	0	13	6	19
3	FTA	FT19023	THAYNE	THAYNE SENIOR CENTER	STATE	OPERATING/ADMIN/MAINT	0	17	8	25
					FY TOTAL:		\$0	\$45	\$22	\$67

**Aeronautics Projects** 

Fiscal Year: 2019

7 10 10 110 10 10 10										<del></del>
Aero Comm	Dreis		General Location			Character of Work		Cost	\$1000	
Dist	Proje	Project	General Location	General Location		Character of Work	Federal	State	Other	Total
2	AERO	AU0001A	COKEVILLE			PAVEMENT	0	72	8	80
			-	·	FY TOTAL:		\$0	\$72	\$8	\$80

WYCN001 48 of 101

### **Lincoln County**

**Transportation Projects** 

scal `			

Trans Comm		Project				Begin	End				Cost \$	1000	
Dist	Project	ect	General Location	Detail Location	LRS ID	RM	RM	Length	Character of Work	Federal	State	Other	Total
	SCP-TC 58.10	N121111		KEMMERER EAST STRUCTURE NO. BRE	12	58.10	67.00	8.90	PAVEMENT REHABILITATION	0	3,592	0	3,592
						FY T	ΟΤΔΙ ·	8 90		\$0	\$3 592	\$0	\$3 592

**Aeronautics Projects** 

Fiscal Year: 2020

Aero Comm								Cost \$	1000	
Dist	Proj	ect	General Location			Character of Work	Federal	State	Other	Total
2	AERO	AAF001A	AFTON			PAVEMENT	1,017	68	45	1,130
2	AERO	AEM001A	KEMMERER			AIRPORT EQUIPMENT	0	194	22	216
2	AERO	AEM002A	KEMMERER			BUILDINGS	300	0	33	333
			•	•	EV TOTAL:	•	¢1 217	¢aca	¢100	¢1 670

FY TOTAL:

**Transportation Projects** 

Fiscal Year: 2021

Trans Comm						Begin	End				Cost \$	1000	
Dist	Proje	ect	General Location	Detail Location	LRS ID	RM	RM	Length	Character of Work	Federal	State	Other	Total
3	NHPP 45.43	1217001	BORDER JUNCTION TO IDAHO	WY 89	1217	45.43	54.93	9.50	PAVEMENT REHABILITATION	4,177	439	0	4,616
- 3	NHPP 100.28	N103102	THAYNE TO ALPINE	THAYNE NORTH STRUCTURE NO. BOG	10	100.28	107.90	7.62	RECONSTRUCTION	19,988	2,101	0	22,089
3	NHPP 49.90	N121115	SAGE CREEK TO KEMMERER	* US 30 REALIGNMENT KEMMERER COAL MINE	12	49.90	52.20	2.30	NEW CONSTRUCTION	7,500	0	22,500	30,000
		1				EV T	OTAL:	19.42		\$31,665	\$2.540	\$22,500	\$56.705

**Aeronautics Projects** 

Fiscal Year: 2021

Aero Comm							Cost \$	1000	
Dist		ect	General Location		Character of Work	Federal	State	Other	Total
2	AERO	AAF002A	AFTON		PAVEMENT MAINTENANCE	0	180	20	200
				FY TOTAL:		\$0	\$180	\$20	\$200

49 of 101

### **Lincoln County**

**Transportation Projects** 

Fiscal Year: 2022

Trans Comm						Begin	End				Cost \$	1000	
Dist	Proje	ect	General Location	Detail Location	LRS ID	RM	RM	Length	Character of Work	Federal	State	Other	Total
	SCP-TC 64.00	N103110	IDAHO TO SMOOT	SMOOT SOUTH	10	64.00	72.08	8.08	PAVEMENT REHABILITATION	0	3,283	0	3,283
3	NHPP 9.76	N121113	BORDER JUNCTION TO SAGE JUNCTION	COKEVILLE SECTION	12	9.76	21.30	11.54	PAVEMENT REHABILITATION	8,585	902	0	9,487
3	STP 41.40	P113028	KEMMERER TO LA BARGE	OYSTER RIDGE	11	41.40	53.50	12.10	PAVEMENT REHABILITATION	5,239	551	0	5,790
							OTAL:	31.72		\$13,824	\$4,736	\$0	\$18,560

Aeronautics Projects Fiscal Year: 2023

Aero Comm			Conoral Location				Cost \$	1000	
Dist		General Location		Character of Work	Federal	State	Other	Total	
2	AERO	AEM003A	KEMMERER		AIRPORT LIGHTING OR SIGNAGE	450	30	20	500
				EV TOTAL:		\$450	¢30	\$20	\$500

Transportation Projects Fiscal Year: 2024

Trans Comm						Begin	End				Cost \$	1000	
Dist	Proje	ect	General Location	Detail Location	LRS ID	RM	RM	Length	Character of Work	Federal	State	Other	Total
	NHPP-RF 0.00	N121112	IDAHO TO SAGE JUNCTION	US 30/WY 89	12	0.00	28.00	28.00	FENCING	1,547	163	0	1,710
3	NHPP 64.00	N121114	KEMMERER TO GRANGER	OPAL WEST	12	64.00	71.00	7.00	PAVEMENT REHABILITATION	7,287	766	0	8,053
					•	FY T	OTAL:	35.00		\$8,834	\$929	\$0	\$9,763

## **Lincoln County**

Transportation Projects

Trans Comm				<b>5</b>		Begin	End				Cost	\$1000	
Dist	Project	General Location	Detail Location	LRS ID	RM	RM	Length	Character of Work	Federal	State	Other	Total	
3	CD 0.00	CD17307		SCHOOL TRAVEL PLAN LPA - STAR VALLEY RANCH	NA	0.00	0.00	0.00	COMMUNITY DEVELOPMENT	20	0	5	25
			_	_		FY:	TOTAL:	0.00		\$20	\$0	\$5	\$25

Fiscal Year: 2019

### **Natrona County**

**Transportation Projects** 

Fiscal Year: 2019

Trans Comm	Draia	-4	General Location	Detail Location	LRS ID	Begin	End	Lammth	Character of Work		Cost	\$1000	
Dist	Proje	Ct	General Location	Detail Location	LK9 ID	RM	RM	Length	Character of Work	Federal	State	Other	Total
7	STP-BROS 0.30	CN01064	NATRONA COUNTY	COUNTY ROAD 106	7611	0.30	0.30	0.00	BRIDGE REPLACEMENT	1,359	0	143	1,502
7	NHPPI 225.00	I254151	CASPER TO KAYCEE	DISTRICT BOUNDARY SOUTH	25	225.00	240.00	15.00	ITS	1,531	119	0	1,650
7	NHPPI 192.22	I254162	CASPER TO KAYCEE	ORMSBY SECTION	25	192.22	200.00	7.78	PAVEMENT REHABILITATION	7,978	623	0	8,601
7	SCP-TC 87.89	N212115	MUDDY GAP TO CASPER	ALCOVA SECTION	21	87.89	94.15	6.26	ADDITIONAL LANES	0	5,254	0	5,254
7	NHPP-E 116.73	N212122	CASPER	POPLAR STREET/BNSF BRIDGE	21	116.73	116.73	0.00	COMMUNITY DEVELOPMENT	119	0	13	132
			•			FY	OTAL:	29.04		\$10,987	\$5,996	\$156	\$17,139

**Communications Projects** 

Fiscal Year: 2019

Trans Comm	Dreie	-4	Canaral Lagation	Detail Location	LDCID	Begin	End	Longth	Character of Work		Cost	\$1000	
Dist	Dist Project		General Location	Detail Location	LRS ID	RM	RM	Length	Character of Work	Federal	State	Other	Total
7	STP 0.00	WLNK008	ΙΔΙ ("( )\/ Δ	* SOUTHERN NATRONA COUNTY, EAST OF ALCOVA RESERVOIR	NA	0.00	0.00	0.00	SAFETY IMPROVEMENTS	905	95	0	1,000
						FY 7	OTAL:	0.00		\$905	\$95	\$0	\$1.000

**Transit Projects** 

Fiscal Year: 2019

								Cost	\$1000	
Trans Comm Dist	Proje	ect	General Location	Eligible Provider	Funding Source	Character of Work	Federal	State	Other	Total
7	FTA	FT19040	IC.VCDED	CASPER AREA TRANSPORTATION COALITION, INC.	STATE	OPERATING	0	111	86	197
7	FTA	FT19045	MILLS	TOWN OF MILLS	STATE	OPERATING	0	110	84	194
7	FTA	FT19047	CASPER	CITY OF CASPER	5305D	PLANNING	206	0	22	228
7	FTA	FT19067		CASPER AREA TRANSPORTATION COALITION, INC.		PURCHASE TWO LIGHT-DUTY BUSES	60	0	15	75
7	FTA	FT19068	MILLS	TOWN OF MILLS		PURCHASE TWO LIGHT-DUTY BUSES	60	0	15	75
					FY TOTAL:		\$326	\$221	\$222	\$769

**Aeronautics Projects** 

Fiscal Year: 2019

Ī	Aero Comm	Drais	-4	General Location		Character of Work		Cost	\$1000	
	Dist	Proje	ect	General Location		Character of Work	Federal	State	Other	Total
	3	AERO	ACP001X	CASPER		AIRCRAFT RESCUE FIRE TRAINING	0	54	6	60

### **Natrona County**

Aeronautics Projects Fiscal Year: 2019

Aero Comm	Dun's	-4	Onnerel Leastier		Observator of Monte		Cost	\$1000	
Dist	Proje	ect	General Location		Character of Work	Federal	State	Other	Total
3	AERO	ACP002A	CASPER		PAVEMENT	9,375	375	250	10,000
3	AERO	ACPR81B	CASPER		BUILDINGS	0	268	67	335

FY TOTAL: \$9,375 \$697 \$323 \$10,395

### **Natrona County**

Transportation Projects Fiscal Year: 2020

Trans Comm						Begin	End				Cost \$	1000	
Dist	Proj	ect	General Location	Detail Location	LRS ID	RM	RM	Length	Character of Work	Federal	State	Other	Total
7	NHPPI 210.90	I254155	CASPER TO KAYCEE	HORSE RANCH CREEK NORTH	25	210.90	219.00	8.10	PAVEMENT REHABILITATION	6,699	523	0	7,222
7	NHPPI 185.35	I254160	CASPER	MARGINAL/WALSH DRIVE STRUCTURE NO. AHX, AHY	25	185.35	186.45	1.10	BRIDGE REPLACEMENT	20,994	1,639	0	22,633
7	NHPPI-E 185.35	I254165	CASPER	* WALSH DRIVE	25	185.35	185.45	0.10	COMMUNITY DEVELOPMENT	390	0	30	420
7	NHPP 51.60	N341113	WALTMAN TO SHOSHONI	US 20/26	34	51.60	76.00	24.40	ADDITIONAL LANES	4,697	494	0	5,191
7	HSIP 17.68	W258025	CASPER	WYOMING BOULEVARD FROM GANNET DRIVE TO YELLOWSTONE STREET	258	17.68	18.44	0.76	SAFETY IMPROVEMENTS	418	44	0	462
<u></u>		·	·	·		FY T	OTAL:	34.46	·	\$33,198	\$2,700	\$30	\$35,928

Aeronautics Projects Fiscal Year: 2020

toronautio	Tioda Foliate											
Aero Comm								Cost \$	1000			
Dist	Proj	ect	General Location			Character of Work	Federal	State	Other	Total		
3	AERO	ACP003A	CASPER			PAVEMENT MAINTENANCE	0	1,089	121	1,210		
3	AERO	ACP004X	CASPER			AIRCRAFT RESCUE FIRE TRAINING	0	54	6	60		
3	AERO	ACP005A	CASPER			BUILDINGS	260	10	7	277		
3	AERO	ACP006A	CASPER			AIRCRAFT RESCUE FIRE TRAINING	120	5	3	128		
3	AERO	ACP007A	CASPER			AIRPORT EQUIPMENT	600	24	16	640		
3	AERO	ACPR68C	CASPER			PAVEMENT	0	980	245	1,225		
	FY TOTAL: \$9								\$398	\$3,540		

### **Natrona County**

**Transportation Projects** 

Fiscal Year: 2021

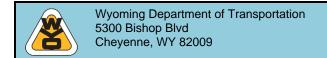
Transportation Projects												cai i ea	
<b>Trans Comm</b>	Dun!	4	0	Detail Leasting	LRS ID	Begin	End	1	Observator of Work		Cost \$	1000	
Dist	Proje	ect	General Location	Detail Location	LK5 ID	RM	RM	Length	Character of Work	Federal	State	Other	Total
7	STP-BROS 10.70	CN01065	NATRONA COUNTY	COUNTY ROAD 402	5433	10.70	10.70	0.00	BRIDGE REPLACEMENT	591	0	62	653
7	NHPP 108.06	N212111	CASPER	WEST BELT LOOP-ROBERTSON ROAD WY 220	21	108.06	110.90	2.84	PAVEMENT REHABILITATION	2,156	227	0	2,383
7	NHPP 72.14	N212112	MUDDY GAP TO CASPER	PATHFINDER HILL WEST	21	72.14	81.30	9.16	ADDITIONAL LANES	3,905	410	0	4,315
7	NHPP 116.07	N212121	CASPER	POPLAR-1ST STREET INTERCHANGE STRUCTURE NO. BUN	21	116.07	116.57	0.50	MODIFY INTERSECTION	14,139	1,486	0	15,625
	SCP-TC 21.24	N341112	CASPER TO SHOSHONI	NATRONA EAST	34	21.24	30.06	8.82	ADDITIONAL LANES	0	6,036	0	6,036
7	NHPP 3.87	N341116	CASPER TO MILLS	WY 220 JUNCTION	34	3.87	10.37	6.50	PAVEMENT RESURFACE	838	88	0	926
7	NHPP 8.07	W258024	CASPER	WYOMING BOULEVARD	258	8.07	9.90	1.83	PAVEMENT RESURFACE	61	6	0	67
						FY T	OTAL:	29.65		\$21,690	\$8,253	\$62	\$30,005

Aeronautics Projects Fiscal Year: 2021

Aero Comm							Cost \$	1000	
Dist	Proje	ect	General Location		Character of Work	Federal	State	Other	Total
3	AERO	ACP008A	CASPER		AIRPORT LIGHTING OR SIGNAGE	1,175	47	31	1,253
3	AERO	ACP009X	CASPER		AIRCRAFT RESCUE FIRE TRAINING	0	54	6	60
3	AERO	ACPR68D	CASPER		PAVEMENT	0	980	245	1,225
			•	FY TOTAL:	•	\$1,175	\$1,081	\$282	\$2,538

Transportation Projects Fiscal Year: 2022

Tr	ans Comm						Begin	End				Cost \$	1000	
Ľ	Dist Proje	ect	General Location	Detail Location	LRS ID	RM	RM	Length	Character of Work	Federal	State	Other	Total	
		NHPPI 200.00	l254159		HORSE RANCH CREEK SOUTH BOTH LANES STRUCTURE NO. AJA, AIZ, DOI	25	200.00	210.41	10.41	PAVEMENT REHABILITATION	11,383	888	0	12,271



### **Natrona County**

**Transportation Projects** 

Fiscal Year: 2022

Trans Comm						Begin	End				Cost \$	1000	
Dist	Proj	ect	General Location	Detail Location	LRS ID	RM	RM	Length	Character of Work	Federal	State	Other	Total
7	NHPPI 186.45	l254161	GLENROCK TO CASPER	CASPER MARGINAL STRUCTURE NO. AIJ, DKW	25	186.45	188.89	2.44	PAVEMENT REHABILITATION	7,319	571	0	7,890
7	NHPP 30.06	N341115	CASPER TO SHOSHONI	NATRONA WEST-POWDER RIVER	34	30.06	39.60	9.54	PAVEMENT REHABILITATION	6,100	641	0	6,741
FY TOTAL: 22.39									\$24,802	\$2,100	\$0	\$26,902	

**Aeronautics Projects** 

Fiscal Year: 2022

Fiscal Year: 2023

Aero Comm							Cost \$	1000	
Dist	Proj	ect	General Location		Character of Work	Federal	State	Other	Total
1	AERO	ACP010X	CASPER		AIRCRAFT RESCUE FIRE TRAINING	0	54	6	60
3	AERO	ACP011A	CASPER		PAVEMENT	1,175	0	78	1,253
3	AERO	ACPR68E	CASPER		PAVEMENT	0	800	200	1,000
				FY TOTAL:		\$1,175	\$854	\$284	\$2,313

Transportation Projects Fiscal Year: 2023

ſ	Trans Comm						Begin	End				Cost \$	1000	
	Dist	Proje	ect	General Location	Detail Location	LRS ID	RM	RM	Length	Character of Work	Federal	State	Other	Total
		NHPPI 227.12	I254164	CASPER TO JOHNSON COUNTY	COUNTY LINE SOUTH	25	227.12	234.85	7.73	PAVEMENT RESURFACE	1,389	108	0	1,497
							EV T	OTAL ·	7 73		¢1 380	\$108	¢n	¢1 /07

Aeronautics Projects

7 101 011 a a a a a	<del> </del>							<del>, , , , , , , , , , , , , , , , , , , </del>	
Aero Comm							Cost \$	1000	
Dist	Dist Project		General Location		Character of Work	Federal	State	Other	Total
3	AERO	ACP012X	CASPER		AIRCRAFT RESCUE FIRE TRAINING	0	54	6	60
3	AERO	ACP013A	CASPER		BUILDINGS	1,175	47	31	1,253
	•	•	•	 FY TOTAL:	•	\$1,175	\$101	\$37	\$1,313

## **Natrona County**

Transportation Projects Fiscal Year: 2024

Trans Comm						Begin	End				Cost \$	1000	
Dist	Proje	ect	General Location	Detail Location	LRS ID	RM	RM	Length	Character of Work	Federal	State	Other	Total
7	NHPP 113.36	N212123	CASPER	* CY AVENUE AND WYO BOULEVARD INTERCHANGE	21	113.36	113.36	0.00	PAVEMENT REHABILITATION	2,715	285	0	3,000
7	NHPP 115.36	N212124	CASPER	* POPLAR STREET/CY AVENUE- COLLINS STREET	21	115.36	115.77	0.41	RECONSTRUCTION	3,620	380	0	4,000
7	STP 47.20	P242015	SHIRLEY RIM	* COUNTY LINE NORTH	24	47.20	59.00	11.80	RECONSTRUCTION	12,682	1,333	0	14,015
						FY T	OTAL:	12.21		\$19,017	\$1,998	\$0	\$21,015

### **Niobrara County**

Trans	sportation	on Projects										F	iscal Ye	ear: 2019
Trans	Comm	Proje	ot.	General Location	Detail Location	LRS ID	Begin	End	Longth	Character of Work		Cost	\$1000	
	Dist	Proje	Ci	General Location	Detail Location	LK3 ID	RM	RM	Length	Character of Work	Federal	State	Other	Total
	6	RHC 100.41	1401012	MANVILLE	*WY 270 UPRR 188641D	1401	100.41	100.41	0.00	RAILROAD	68	0	68	136
	6	SCP-TC 41.71	N403007	LUSK TO VAN TASSELL	WEST SECTION	39	41.71	55.69	13.98	PAVEMENT REHABILITATION	0	14,198	0	14,198
FY TOTAL: 13.98 \$68									\$14,198	\$68	\$14,334			

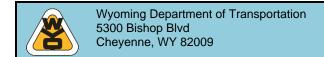
**Communications Projects** 

Fiscal Year: 2019 Cost \$1000 Trans Comm End Begin LRS ID Project **General Location Detail Location** Length **Character of Work** Dist RM RMFederal State Other Total \* WITHIN THE CITY OF LUSK ALONG STP 0.00 WLNK002 LUSK NA 6 0.00 0.00 0.00 SAFETY IMPROVEMENTS 1,198 126 1,324 US 85

> FY TOTAL: 0.00 \$1,198 \$126 \$0 \$1,324

Transit Proje	cts							F	iscal Ye	ar: 2019
								Cost	\$1000	
Trans Comm Dist	Project		General Location	Eligible Provider	Funding Source	Character of Work	Federal	State	Other	Total
6	FTA	FT19024	LUSK	NIOBRARA SENIOR CENTER, INC.	STATE	OPERATING/ADMIN/MAINT	0	26	15	41
					FY TOTAL:		\$0	\$26	\$15	\$41

58 of 101



## **Niobrara County**

Aeronautics Projects Fiscal Year: 2020

Aero Comm							Cost \$	1000	
Dist	Proj	ect	General Location		Character of Work	Federal	State	Other	Total
3	AERO	ALS001A	LUSK		PAVEMENT MAINTENANCE	0	126	14	140
3	AERO	ALS002A	LUSK		BUILDINGS	300	0	33	333
	•	•		FY TOTAL:		\$300	\$126	\$47	\$473

Aeronautics Projects Fiscal Year: 2023

Aero Comm							Cost \$	1000	
Dist P	Proje	ect	General Location		Character of Work	Federal	State	Other	Total
3	AERO	ALS003A	LUSK		PAVEMENT	720	0	80	800
,				FY TOTAL ·		\$720	\$0	\$80	\$800

Transportation Projects Fiscal Year: 2024

Trans Comm						Begin	End				Cost \$	1000	
Dist		ect	General Location	Detail Location	LRS ID	RM	RM	Length	Character of Work	Federal	State	Other	Total
	NHPP 175.31	N854075	LUSK	* HAT CREEK-RED BIRD SOUTH	85	175.31	184.93	9.62	PAVEMENT RESURFACE	420	44	0	464
						FY T	OTAL:	9.62		\$420	\$44	\$0	\$464



### **Park County**

**Transportation Projects** 

Fiscal Year: 2019

Trans Comm Dist	Projec	.4	General Location	Detail Location	LRS ID	Begin	End	Langth	Character of Work		Cost	\$1000	
Dist	Projec	л	General Location	Detail Location	LK3 ID	RM	RM	Length	Character of Work	Federal	State	Other	Total
5	STP 6.54	1500018	MEETEETSE	MEETEETSE-PITCHFORK/WOOD RIVER WEST SECTION	1500	9.17	11.39	2.22	PAVEMENT REHABILITATION	2,296	241	0	2,537
5	STP 41.10	1507040	CHIEF JOSEPH	RED GRADE/TWO DOT SLIDE	1507	41.10	41.20	0.10	SLIDE REPAIR	271	29	0	300
5	STP 32.50	1507041	CHIEF JOSEPH	DIP SLIDE	1507	32.50	32.51	0.01	SLIDE REPAIR	271	29	0	300
5	SCP 25.90	1507042	CHIEF JOSEPH	* FOREST SERVICE REFORESTATION	1507	25.90	26.10	0.20	ENVIRONMENTAL	0	4	0	4
5	RHC 6.99	CN11073	PARK COUNTY	COUNTY ROAD 10/POWELL 090686J	7912	6.99	6.99	0.00	RAILROAD	41	0	41	82
5	RHC 0.00	CN11074	PARK COUNTY	LANE 17 UPRR 099010G	8001	0.03	0.03	0.00	RAILROAD	43	0	43	86
5	STIM-HPP 24.50	HPP0418	BEARTOOTH HIGHWAY	* US 212; TIGER GRANT	38	24.50	26.10	1.60	RECONSTRUCTION	14,600	0	0	14,600
5	SCP-TC 57.92	N332035	MEETEETSE TO CODY	MEETEETSE RIM SECTION	33	57.92	63.06	5.14	PAVEMENT REHABILITATION	0	3,101	0	3,101
<u>,                                    </u>	<u> </u>		•			FY 1	OTAL:	9.27		\$17,522	\$3,404	\$84	\$21,010

**Transit Projects** 

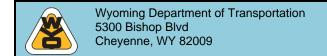
Fiscal Year: 2019

_								Cost	\$1000	
Trans Comm Dist	Proje	ect	General Location	Eligible Provider	Funding Source	Character of Work	Federal	State	Other	Total
5	FTA	FT19025	CODY	CODY COUNCIL ON AGING, INC.	STATE	OPERATING/ADMIN/MAINT	0	80	51	131
5	FTA	FT19026	MEETEETSE	MEETEETSE RECREATION DISTRICT	STATE	OPERATING/ADMIN/MAINT	0	7	3	10
5	FTA	FT19044	POWELL	POWELL SENIOR CITIZENS AGO-GO, INC.	STATE	OPERATING/ADMIN/MAINT	0	75	51	126
					FY TOTAL:		\$0	\$162	\$105	\$267

**Aeronautics Projects** Fiscal Year: 2019

Aero Comm	Proje	ot.	General Location		Character of Work	<u> </u>	Cost 9	\$1000	
Dist	Proje	:CI	General Location		Character of Work	Federal	State	Other	Total
4	AERO	ACO002A	CODY		PAVEMENT	150	6	4	160
4	AERO	ACO003A	CODY		PAVEMENT MAINTENANCE	0	250	28	278
4	AERO	APO001A	POWELL		PAVEMENT MAINTENANCE	0	209	23	232
				FY TOTAL:		\$150	\$465	\$55	\$670

60 of 101



#### **Park County**

**Transportation Projects** 

Fiscal Year: 2020

Trans Comm Project					Begin	End				Cost \$	1000			
	Dist	Proje	ect	General Location	Detail Location	LRS ID	RM	RM	Length	Character of Work	Federal	State	Other	Total
	5	NHPP 51.78	N311097	CODY	US 14/16/20	31	51.78	52.96	1.18	PAVEMENT MAINTENANCE	3,071	323	0	3,394
	5	NHPP 74.00	N332033	MEETEETSE TO CODY	CODY SOUTH	33	74.00	81.21	7.21	PAVEMENT REHABILITATION	5,641	593	0	6,234
							FY T	OTAL:	8.39		\$8,712	\$916	\$0	\$9,628

**Aeronautics Projects** 

Fiscal Year: 2020

Aero Comm							Cost \$	1000	
Dist	Proj	ect	General Location		Character of Work	Federal	State	Other	Total
4	AERO	ACO002B	CODY		PAVEMENT	1,750	70	47	1,867
4	AERO	ACO005A	CODY		AIRPORT LIGHTING OR SIGNAGE	100	0	7	107
4	AERO	APO002A	POWELL		PAVEMENT	249	17	11	277
				FY TOTAL:		\$2,099	\$87	\$65	\$2,251

**Transportation Projects** 


Fiscal Year: 2021

Trans Comm						Begin	End				Cost \$	1000	
Dist	Proje	ect	General Location	Detail Location	LRS ID	RM	RM	Length	Character of Work	Federal	State	Other	Total
5	STP 115.12	1502013	CODY TO MONTANA	PAT O'HARA CREEK SECTION	1502	115.12	118.47	3.35	RECONSTRUCTION	2,400	252	0	2,652
						FY T	OTAL:	3.35		\$2,400	\$252	\$0	\$2,652

**Aeronautics Projects** 

Fiscal Year: 2021

	Aero Comm							Cost \$	1000	
	Dist	Proj	ect	General Location		Character of Work	Federal	State	Other	Total
	4	AERO	ACO006A	CODY		PAVEMENT MAINTENANCE	0	120	13	133
	4	AERO	ACO007A	CODY		FENCING	1,000	40	27	1,067
	4	AERO	APO002B	POWELL		PAVEMENT	750	50	33	833
_					FY TOTAL:		\$1,750	\$210	\$73	\$2,033



#### **Park County**

**Transportation Projects** 

Fiscal Year: 2022

Trans Comm						Begin	End				Cost \$	1000	
Dist	Proj	ect	General Location	Detail Location	LRS ID	RM	RM	Length	Character of Work	Federal	State	Other	Total
5	NHPP 5.37	N291066	CODY TO RALSTON	SHOSHONE RIVER BRIDGE	29	5.37	7.48	2.11	PAVEMENT REHABILITATION	1,412	148	0	1,560
5	NHPP 51.80	N332036	MEETEETSE TO CODY	MEETEETSE NORTH	33	51.80	58.00	6.20	PAVEMENT REHABILITATION	2,180	229	0	2,409
	•					FY T	OTAL:	8.31		\$3,592	\$377	\$0	\$3,969

**Transportation Projects** 

Fiscal Year: 2023

Trans Comm						Begin	End				Cost \$	1000	
Dist	Proje	ect	General Location	Detail Location	LRS ID	RM	RM	Length	Character of Work	Federal	State	Other	Total
5	NHPP 60.90	N311101	CODY TO GREYBULL	EAGLE PASS SECTION	31	60.90	75.72	14.82	PAVEMENT REHABILITATION	6,895	725	0	7,620
5	NHPP 36.41	N311102	YELLOWSTONE TO CODY	BUFFALO BILL RESERVOIR	31	36.41	41.69	5.28	PAVEMENT REHABILITATION	2,353	247	0	2,600
						FY T	OTAL:	20.10		\$9,248	\$972	\$0	\$10,220

**Aeronautics Projects** 

Fiscal Year: 2023

Aero Comm							Cost \$	1000	
Dist	Proje	ect	General Location		Character of Work	Federal	State	Other	Total
4	AERO	ACO008A	CODY		PAVEMENT MAINTENANCE	0	120	13	133
4	AERO	APO003A	POWELL		PLANNING STUDY	300	20	13	333
4	AERO	APO004A	POWELL		PAVEMENT MAINTENANCE	0	209	23	232
				FY TOTAL:		\$300	\$349	\$49	\$698

**Transportation Projects** 

Fiscal Year: 2024

Trans Comm						Begin	End				Cost \$	1000	
Dist	Proj	ect	General Location	Detail Location	LRS ID	RM	RM	Length	Character of Work	Federal	State	Other	Total
5	STP 0.00	1507039	CHIEF JOSEPH	* SUNLIGHT/SWAMP LAKE	1507	0.00	8.35	8.35	PAVEMENT RESURFACE	4,253	447	0	4,700
5	NHPP-GM 44.67	N311103	YELLOWSTONE NATIONAL PARK TO CODY	*	31	44.67	45.03	0.36	DRAINAGE REPAIR	1,810	190	0	2,000
					•	FY T	OTAL:	8.71		\$6,063	\$637	\$0	\$6,700

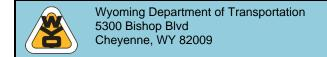
### **Park County**

Transporta	tion Projec	ts									Fis	cal Yea	r: 2021
Trans Comm	D		0	Detail Leastion	LRS ID	Begin	End	1	Observation of World		Cost	\$1000	
Dist	Proj	ect	General Location	Detail Location	בונס וט	RM	RM	Length	Character of Work	Federal	State	Other	Total
	STPU-CO 0.00	B215005	CODY	* CITY OF CODY; COUGAR AVENUE BETWEEN FREEDOM STREET & US14A	15560	0.00	0.00	0.00	NEW CONSTRUCTION	20	0	2	22
		FY TOTAL:				0.00		\$20	\$0	\$2	\$22		

## **Platte County**

Transportati	ion Projects										F	iscal Ye	ear: 2019
Trans Comm	Proje	ct	General Location	Detail Location	LRS ID	Begin	End	Length	Character of Work			\$1000	
Dist			001101 011 000 0110 11	2011		RM	RM		0.1.0.10.10.10.10.10.10.10.10.10.10.10.1	Federal	State	Other	Total
1	RHC-P 0.12	1604007	WHEATLAND	* WHEATLAND; WY 316 GILCHRIST STREET BNSF 245492L	1604	0.12	0.12	0.00	RAILROAD	248	0	28	276
1	STP-BROS 44.00	CN08077	PLATTE COUNTY	COUNTY ROAD CN8-204	5083	44.00	44.00	0.00	BRIDGE REPLACEMENT	593	0	62	655
1	RHC-P 0.00	CN08083	PLATTE COUNTY	* WHEATLAND; CR 67 GRAY ROCKS ROAD BNSF 245498C	8053	0.06	0.06	0.00	RAILROAD	248	0	28	276
1	RHC-P 0.00	CN08084	PLATTE COUNTY	* WHEATLAND; COLE ROAD BNSF 245489D	16000	99.52	99.52	0.00	RAILROAD	248	0	28	276
1	RHC-P 0.00	CN08085	PLATTE COUNTY	* WHEATLAND; NORTH ROAD BNSF 245496N	8151	0.06	0.06	0.00	RAILROAD	248	0	28	276
1	RHC-P 0.00	CN08086	PLATTE COUNTY	* WHEATLAND; OAK STREET BNSF 24594A	25585	99.58	99.58	0.00	RAILROAD	248	0	28	276
1	RHC-P 0.00	CN08087	PLATTE COUNTY	* WHEATLAND; CR 86 COZAD BNSF 245488W	8053	0.28	0.28	0.00	RAILROAD	258	0	29	287
7	RHC 0.00	CN08088	PLATTE COUNTY	* WHEATLAND; CR 86 COZAD BNSF 245488W	8053	0.28	0.28	0.00	RAILROAD	26	0	26	52
•	,			•		FY.	OTAL:	0.00		\$2,117	\$0	\$257	\$2,374

Transit Proje	ects							F	iscal Ye	ear: 2019
								Cost	\$1000	
Trans Comm Dist	Proje	Project  A FT19027	General Location	Eligible Provider	Funding Source	Character of Work	Federal	State	Other	Total
1	FTA		WHEATLAND	SERVICES FOR SENIORS, INC.	STATE	OPERATING/ADMIN/MAINT	0	62	33	95
					FY TOTAL:		\$0	\$62	\$33	\$95



### **Platte County**

Aeronautics Projects Fiscal Year: 2020

Aero Comm							Cost \$	1000	
Dist	Proj	ect	General Location		Character of Work	Federal	State	Other	Total
1	AERO	AEA001A	WHEATLAND		PLANNING STUDY	300	0	33	333
				FY TOTAL:		\$300	\$0	\$33	\$333

Transportation Projects Fiscal Year: 2022

Trans Comm						Begin	End				Cost \$	1000	
Dist	Proj	ect	General Location	Detail Location	LRS ID	RM	RM	Length	Character of Work	Federal	State	Other	Total
1 1	NHPPI 109.11	l252166		GLENDO MARGINAL SOUTHBOUND LANE STRUCTURE NO. AFK	25	109.11	114.78	5.67	PAVEMENT REHABILITATION	5,595	437	0	6,032
	NHPPI 109.11	1252169	GLENDO	NORTHBOUND LANE	25	109.11	114.78	5.67	PAVEMENT REHABILITATION	5,818	454	0	6,272
	SCP-TC 15.51	N271037	GUERNSEY TO FORT LARAMIE	US 26	27	15.51	18.50	2.99	PAVEMENT REHABILITATION	0	3,283	0	3,283
						FY T	OTAL:	14.33		\$11,413	\$4,174	\$0	\$15,587

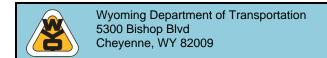
¥1,112 ¥1,112 ¥1,112

Aeronautics Projects Fiscal Year: 2022

Aero Comm							Cost \$	1000	
Dist	Proj	ect	General Location		Character of Work	Federal	State	Other	Total
1	AERO	AEA002A	WHEATLAND		PAVEMENT	0	169	42	211
1	AERO	AEA002B	WHEATLAND		PAVEMENT	300	20	13	333
1	AERO	AEA003A	WHEATLAND		PAVEMENT MAINTENANCE	0	157	17	174
				FY TOTAL:		\$300	\$346	\$72	\$718

Transportation Projects Fiscal Year: 2023

Trans Comm						Begin	End				Cost \$	1000	
Dist	Proj	ect	General Location	Detail Location	LRS ID	RM	RM	Length	Character of Work	Federal	State	Other	Total
1	STP 45.10	0109027	BOSLER TO WHEATLAND	WY 312 JUNCTION	109	45.10	52.20	7.10	PAVEMENT REHABILITATION	2,694	283	0	2,977
						FY T	OTAL:	7.10		\$2,694	\$283	\$0	\$2,977



### **Platte County**

Aeronautics Projects Fiscal Year: 2023

Aero (	Comm							Cost \$	1000	
Di		Proj	ect	General Location		Character of Work	Federal	State	Other	Total
	1	AERO	AGU001A	GUERNSEY		PAVEMENT	0	174	43	217
					FY TOTAL:		\$0	\$174	\$43	\$217

Transportation Projects Fiscal Year: 2024

rransporta	lion Projec	ເວ									FIS	cai rea	1. 2024
Trans Comm						Begin	End				Cost \$	1000	
Dist	Proj	ect	General Location	Detail Location	LRS ID	RM	RM	Length	Character of Work	Federal	State	Other	Total
1	STP 511.47	1400030	HARTVILLE TO MANVILLE	*	1400	511.47	517.30	5.83	PAVEMENT RESURFACE	1,833	193	0	2,026
1	NHPPI 109.11	1252170	GLENDO	* MARGINAL/SOUTHBOUND LANE	25	109.11	120.82	11.71	PAVEMENT REHABILITATION	12,256	957	0	13,213
	NHPPI 81.50	1252171	WHEATLAND	FAIRVIEW SECTION	25	81.50	94.20	12.70	RECONSTRUCTION	12,059	941	0	13,000
1	NHPP 0.50	N271038	DWYER JUNCTION TO GUERNSEY	*	27	0.50	14.70	14.20	PAVEMENT RESURFACE	620	65	0	685
						FY T	OTAL:	44.44		\$26,768	\$2,156	\$0	\$28,924

## **Sheridan County**

Transportati	on Projects										F	iscal Ye	ar: 2019
Trans Comm	Proje	ect	General Location	Detail Location	LRS ID	Begin	End	Length	Character of Work		Cost	\$1000	
Dist	110,6		General Location	Detail Location	LINGID	RM	RM	Lengin	Character of Work	Federal	State	Other	Total
4	RHQ-SL19 0.00	B184031		CLEARMONT; MEADE AVENUE BIG HORN SUBDIVISION	16453	99.97	99.97	0.00	RAILROAD	0	335	50	385
4	NHPPI-GM 2.96	1901122	INTERSTATE 90	VARIOUS LOCATIONS	90	2.96	2.96	0.00	DRAINAGE REPAIR	1,763	138	0	1,901
4	NHPP 81.50	N372047	BURGESS JUNCTION TO DAYTON	WHITE CROSS SLIDE	37	81.50	81.50	0.00	SLIDE REPAIR	995	105	0	1,100
4	STP 85.13	P352034	LOVELL TO BURGESS JUNCTION	OBSERVATION SLIDE	35	85.13	85.13	0.00	SLIDE REPAIR	995	105	0	1,100
						FY	TOTAL:	0.00		\$3,753	\$683	\$50	\$4,486

**Transit Projects** Fiscal Year: 2019

Transit Froje	0.0							•	.00a 0	ai. 2013
T 0				Filedia	Franchisco			Cost	\$1000	
Trans Comm Dist	Proje	ct	General Location	Eligible Provider	Funding Source	Character of Work	Federal	State	Other	Total
4	FTA	FT19028		REHABILITATION ENTERPRISES OF NORTH EASTERN WYOMING	STATE	OPERATING/ADMIN/MAINT	0	72	34	106
4	FTA	FT19029	SHERIDAN	SENIOR CITIZENS COUNCIL	5311	OPERATING/ADMIN/MAINT	351	0	188	539
4	FTA	FT19063	SHERIDAN	SENIOR CITIZENS COUNCIL		PURCHASE ONE LIGHT-DUTY BUS	56	0	14	70
4	FTA	FT19064	SHERIDAN	SENIOR CITIZENS COUNCIL	5339	CAPITAL/SECURITY CAMERAS	20	0	5	25
4	FTA	FT19065	SHERIDAN	SENIOR CITIZENS COUNCIL	5339	CAPITAL/SECURITY FENCE	18	0	5	23
4	FTA	FT19071		REHABILITATION ENTERPRISES OF NORTH EASTERN WYOMING	5339	PURCHASE ONE MINI-VAN	36	0	9	45

FY TOTAL: \$808 \$72 \$255

WYCN001 67 of 101

### **Sheridan County**

**Transportation Projects** 

Fiscal Year: 2020

Tran	s Comm						Begin	End				Cost \$	1000	
	Dist	··· Project	General Location	Detail Location	LRS ID	RM	RM	Length	Character of Work	Federal	State	Other	Total	
	4	NHPP 83.54	N372046	DAYTON TO RANCHESTER		37	83.54	88.61	5.07	PAVEMENT RESURFACE	2,772	291	0	3,063
							FY T	OTAL:	5.07		\$2,772	\$291	\$0	\$3,063

**Aeronautics Projects** 

Fiscal Year: 2020

ľ	Aero Comm							Cost \$	1000	
	Dist	Proj	ect	General Location		Character of Work	Federal	State	Other	Total
	5	AERO	ASH001A	SHERIDAN		BUILDINGS	2,000	80	53	2,133
	5	AERO	ASH002A	SHERIDAN		PAVEMENT MAINTENANCE	0	623	69	692
					FY TOTAL:		\$2,000	\$703	\$122	\$2.825

**Transportation Projects** 

Fiscal Year: 2021

Trans Comm						Begin	End				Cost \$	1000	
Dist	Proj	ect	General Location	Detail Location	LRS ID	RM	RM	Length	Character of Work	Federal	State	Other	Total
4	NHPPI 33.60	I901120	SHERIDAN TO BUFFALO	PRAIRIE DOG SECTION	90	33.60	45.10	11.50	PAVEMENT REHABILITATION	5,812	454	0	6,266
	SCP-TC 89.07	N372041		BNRR SEPARATION STRUCTURE NO. CDR	37	89.07	89.87	0.80	BRIDGE REPLACEMENT	0	10,096	0	10,096
						FY T	OTAL:	12.30		\$5,812	\$10,550	\$0	\$16,362

**Aeronautics Projects** 

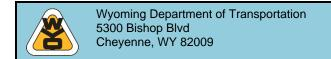
Fiscal Year: 2021

Aero Comm							Cost \$	1000	
Dist	Proj	ect	General Location		Character of Work	Federal	State	Other	Total
5	AERO	ASH004A	SHERIDAN		PAVEMENT	169	7	5	181
				FY TOTAL:		\$169	\$7	\$5	\$181

Transportation Projects

Fiscal Year: 2022

Trans Comm						Begin	End				Cost \$	1000	
Dist	Project		General Location	Detail Location	LRS ID	RM	RM	Length	Character of Work	Federal	State	Other	Total
4	NHPPU 25.94	1708012	SHERIDAN	COFFEEN AVENUE	60	25.94	29.31	3.37	RECONSTRUCTION	13,236	1,391	0	14,627



### **Sheridan County**

**Transportation Projects** 

Fiscal Year: 2022

Trans Comm						Begin	End				Cost \$	1000	
Dist	Project	General Location	Detail Location	LRS ID	RM	RM	Length	Character of Work	Federal	State	Other	Total	
4	NHPPI 0.00	1901117	MONTANA TO RANCHESTER	MONTANA LINE SOUTH	90	0.00	5.00	5.00	PAVEMENT REHABILITATION	4,781	373	0	5,154
<u> </u>						FY T	OTAL:	8.37		\$18.017	\$1.764	\$0	\$19.781

Aeronautics Projects Fiscal Year: 2022

Aero Comm							Cost \$	1000	
Dist	Proj	ect	General Location		Character of Work	Federal	State	Other	Total
5	AERO	ASH005A	SHERIDAN		PAVEMENT MAINTENANCE	0	47	5	52
5	AERO	ASH03A	SHERIDAN		PAVEMENT	1,000	40	27	1,067
		•		FY TOTAL:		\$1,000	\$87	\$32	\$1,119

Transportation Projects Fiscal Year: 2023

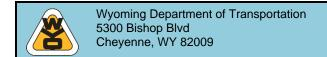
I	Trans Comm						Begin	End			Cost \$1000			
l	Dist	Proje	ect	General Location	Detail Location	LRS ID	RM	RM	Length	Character of Work	Federal	State	Other	Total
	4	NHPP 22.97	P601033	SHERIDAN	MAIN-DOW-BURKITT	60	22.97	23.51	0.54	PAVEMENT RESURFACE	8,374	880	0	9,254
EV TOTAL: 0.54									¢9 27/	CQQA	¢Λ	\$0.254		

Aeronautics Projects Fiscal Year: 2023

Aero Comm							Cost \$	1000	
Dist	Project		General Location		Character of Work	Federal	State	Other	Total
5	AERO	ASH006A	SHERIDAN		PAVEMENT	0	1,574	393	1,967
5	AERO	ASH007A	SHERIDAN		PAVEMENT	450	18	12	480
		•		FY TOTAL:		\$450	\$1,592	\$405	\$2,447

Transportation Projects Fiscal Year: 2024

Б	rans Comm						Begin	End			Cost \$1000			
Ľ	Dist	Project		General Location	Detail Location	LRS ID	RM	RM	Length	Character of Work	Federal	State	Other	Total
		STP-BROS 0.20	CN03043	SHERIDAN COUNTY	* BRIDGE MGG, OVER TONGUE RIVER	8263	0.20	0.20	0.00	BRIDGE REPLACEMENT	861	0	91	952
		SCP-TC 56.80	N372042	BURGESS JUNCTION TO RANCHESTER	BURGESS JUNCTION EAST	37	56.80	65.01	8.21	PAVEMENT REHABILITATION	0	5,237	0	5,237



## **Sheridan County**

Transportation Projects Fiscal Year: 2024

Trans Comm			Detail Location	LRS ID	Begin	End	Length	Character of Work	Cost \$1000				
Dist	Project	General Location			RM	RM			Federal	State	Other	Total	
					FV T	ΟΤΔΙ ·	8 21		\$861	<b>\$5 237</b>	\$01	\$6 180	

### **Sublette County**

Transit Projects Fiscal Year: 2019

					Filedale			Cost \$1000			
	Trans Comm Dist	Project		General Location	Eligible Provider	Funding Source	Character of Work	Federal	State	Other	Total
	3	FTA	FT19030	IRIC: DINIEY	SOUTHWEST SUBLETTE COUNTY PIONEERS, INC.	STATE	OPERATING/ADMIN/MAINT	0	15	8	23
	3	FTA	FT19031	PINEDALE	RENDEZVOUS POINTE	STATE	OPERATING/ADMIN/MAINT	0	47	25	72
•						EX TOTAL ·		\$0	\$62	<b>\$</b> 33	\$95

Aeronautics Projects Fiscal Year: 2019

Aero Comm	Project		Concrettocation		Character of Work	Cost \$1000				
Dist			General Location			Character of Work	Federal	State	Other	Total
2	AERO	APNA43B	PINEDALE			PAVEMENT	0	136	34	170
2	AERO	APNA43C	PINEDALE			PAVEMENT	1,950	130	87	2,167

FY TOTAL: \$1,950 \$266 \$121 \$2,337

### **Sublette County**

Fiscal Year: 2020 **Aeronautics Projects** 

	Aero Comm							Cost \$	1000	
	Dist	Proj	ect	General Location		Character of Work	Federal	State	Other	Total
	2	AERO	ABP001A	BIG PINEY		PAVEMENT	185	0	21	206
	2	AERO	APN001A	PINEDALE		PAVEMENT	150	10	7	167
-			•		FY TOTAL:	•	\$335	\$10	\$28	\$373

**Aeronautics Projects** Fiscal Year: 2021

Aero Comm							Cost \$	1000	
Dist	Proj	ect	General Location		Character of Work	Federal	State	Other	Total
2	AERO	APN001B	PINEDALE		PAVEMENT	3,650	243	162	4,055
2	AERO	APN002A	PINEDALE		BUILDINGS	0	216	24	240
2	AERO	APN003A	PINEDALE		PAVEMENT MAINTENANCE	0	144	16	160
				FY TOTAL:		\$3,650	\$603	\$202	\$4,455

FY TOTAL:

Fiscal Year: 2022

	ransporta											1 13	cai i ca	. LULL
Ŀ	Frans Comm						Begin	End				Cost \$	1000	
L	Dist	Proj	ect	General Location	Detail Location	LRS ID	RM	RM	Length	Character of Work	Federal	State	Other	Total
	3	SCP-TC 0.25	1800015	BIG PINEY	BIG PINEY WEST/WY 350	1800	0.25	5.06	4.80	PAVEMENT REHABILITATION	0	2,510	0	2,510
							FY T	ΟΤΔΙ ·	4 80		\$0	\$2 510	90	\$2 510

**Aeronautics Projects** Fiscal Year: 2023

Aero Comm							Cost \$	1000	
Dist	Proj	ect	General Location		Character of Work	Federal	State	Other	Total
2	AERO	APN004A	PINEDALE		PLANNING STUDY	300	0	33	333
				FY TOTAL:		\$300	\$0	\$33	\$333

**Transportation Projects** 

Transportation Projects

Fiscal Year: 2024

Trans Comm						Begin	End				Cost \$	1000	
Dist	Proj	ect	General Location	Detail Location	LRS ID	RM	RM	Length	Character of Work	Federal	State	Other	Total
3	NHPP 111.27	N132108	DANIEL JUNCTION	NORTH/40 ROD FLATS	13	111.27	120.18	8.91	PAVEMENT REHABILITATION	3,206	337	0	3,543

72 of 101

### **Sublette County**

Transportation Projects

Trans Comm						Begin	End				Cost \$	1000	
Dist	Proje	ect	General Location	Detail Location	LRS ID	RM	RM	Length	Character of Work	Federal	State	Other	Total
3	NHPP 51.62	N132109	FARSON TO PINEDALE	* COUNTY LINE NORTH	13	51.62	61.62	10.00	PAVEMENT REHABILITATION	3,992	420	0	4,412
						FY T	OTAL:	18.91		\$7,198	\$757	\$0	\$7,955

73 of 101 WYCN002

Fiscal Year: 2024

#### **Sweetwater County**

**Communications Projects** 

Fiscal Year: 2019

Trans Comm	Dun!s	-4	O-manal Labortian	Detail Leasting	1 00 10	Begin	End	Lanath	Observator of Worls		Cost	\$1000	
Dist	Proje	ect	General Location	Detail Location	LRS ID	RM	RM	Length	Character of Work	Federal	State	Other	Total
3	STP 0.00	WLNK009	ROCK SPRINGS	* SOUTH OF ROCK SPRINGS ALONG SIDE BELT ROUTE	NA	0.00	0.00	0.00	SAFETY IMPROVEMENTS	905	95	0	1,000
3	STP 0.00	WLNK010	ROCK SPRINGS	* NORTH OF ROCK SPRINGS ALONG US 191	NA	0.00	0.00	0.00	SAFETY IMPROVEMENTS	905	95	0	1,000

FY TOTAL: 0.00 \$1,810 \$190 \$0 \$2,000

**Transit Projects** 


Fiscal Year: 2019

								Cost	\$1000	
Trans Comm Dist	Proje	ect	General Location	Eligible Provider	Funding Source	Character of Work	Federal	State	Other	Total
2	FTA	FT19032	IBUUK SEBIMUS	SWEETWATER COUNTY TRANSIT AUTHORITY RESOURCES	5311	OPERATING/ADMIN/MAINT	429	0	237	666
2	FTA	FT19053	IBUUK SEBIMUS	SWEETWATER COUNTY TRANSIT AUTHORITY RESOURCES	5330	PURCHASE ONE LIGHT-DUTY BUS	60	0	15	75
2	FTA	FT19055		SWEETWATER COUNTY TRANSIT AUTHORITY RESOURCES	5339	CAPITAL/SOFTWARE	53	0	13	66
				•	FY TOTAL:	•	\$542	\$0	\$265	\$807

**Aeronautics Projects** 

Fiscal Year: 2019

Aero Comm	Drais		General Location		Character of Work	_	Cost	\$1000	
Dist	Proje	ect	General Location		Character of Work	Federal	State	Other	Total
2	AERO	ARK002A	ROCK SPRINGS		AIRPORT EQUIPMENT	0	675	75	750
2	AERO	ARK03A	ROCK SPRINGS		PAVEMENT	4,000	160	107	4,267
FY TOTAL:				\$4,000	\$835	\$182	\$5,017		



## **Sweetwater County**

**Transportation Projects** 

Fiscal Year: 2020

	Trans Comm						Begin	End				Cost \$	1000	
	Dist	Proj	ect	General Location	Detail Location	LRS ID	RM	RM	Length	Character of Work	Federal	State	Other	Total
	2	NHPPI 107.65	1802204	ROCK SPRINGS TO RAWLINS	ROCK SPRINGS EAST	80	107.65	120.30	12.65	PAVEMENT REHABILITATION	23,025	1,797	0	24,822
	2	NHPPI 77.34	1802205		LA BARGE INTERSECTION WEST; WESTBOUND LANE	80	77.34	82.79	5.45	PAVEMENT REHABILITATION	9,578	748	0	10,326
•							FY T	OTAL:	18.10		\$32,603	\$2,545	\$0	\$35,148

**Aeronautics Projects** 

Fiscal Year: 2020

Aero Comm							Cost \$	1000	
Dist	Proj	ect	General Location		Character of Work	Federal	State	Other	Total
2	AERO	ARK004A	ROCK SPRINGS		BUILDINGS	325	13	9	347
2	AERO	ARK004B	ROCK SPRINGS		BUILDINGS	0	540	60	600
2	AERO	ARK005A	ROCK SPRINGS		AIRPORT EQUIPMENT	675	27	18	720
	•			FY TOTAL:	•	\$1,000	\$580	\$87	\$1,667

**Aeronautics Projects** 


Fiscal Year: 2021

Aero Comm							Cost \$	1000	
Dist	Proj	ect	General Location		Character of Work	Federal	State	Other	Total
2	AERO	ARK006A	ROCK SPRINGS		AIRPORT LIGHTING OR SIGNAGE	0	270	30	300
2	AERO	ARK007A	ROCK SPRINGS		BUILDINGS	500	20	13	533
2	AERO	ARK008A	ROCK SPRINGS		PAVEMENT MAINTENANCE	0	792	88	880
				FY TOTAL:		\$500	\$1,082	\$131	\$1,713

**Transportation Projects** 

Fiscal Year: 2022

Trans Comm						Begin	End				Cost \$	1000	
Dist	Proj	ect	General Location	Detail Location	LRS ID	RM	RM	Length	Character of Work	Federal	State	Other	Total
2	NHPPI 138.00	l803147		BITTER CREEK SECTION STRUCTURE NO. ARI	80	138.00	143.00	5.00	PAVEMENT REHABILITATION	11,901	929	0	12,830
						FY T	OTAL:	5.00		\$11.901	\$929	\$0	\$12.830



## **Sweetwater County**

Aeronautics Projects

Aero Comm							Cost \$	1000	
Dist	Proje	ect	General Location		Character of Work	Federal	State	Other	Total
2	AERO	ARK007B	ROCK SPRINGS		BUILDINGS	1,500	60	40	1,600
2	AERO	ARK007C	ROCK SPRINGS		BUILDINGS	0	428	285	713
2	AERO	ARK009A	ROCK SPRINGS		PAVEMENT	0	192	48	240
•			1	FY TOTAL:		\$1,500	\$680	\$373	\$2,553

Transportation Projects Fiscal Year: 2023

Trans Comm	rans Comm Project	roject General Loca	General Location Detail Location			Begin	End				Cost \$	1000	
Dist	Proj	ect	General Location	Detail Location	LRS ID	RM	RM	Length	Character of Work	Federal	State	Other	Total
2	NHPP 57.04	1802206		COUNTY LINE EAST/EASTBOUND LANE	80	57.04	65.42	8.38	PAVEMENT REHABILITATION	8,669	677	0	9,346
2	STP 504.19	P171031	FLAMING GORGE TO UTAH	* EAST SIDE ROAD	17	504.19	511.40	7.21	PAVEMENT RESURFACE	2,268	238	0	2,506
						FY T	ΟΤΔΙ ·	15 59		\$10 937	\$915	\$0	\$11.852

Aeronautics Projects Fiscal Year: 2023

Aero Comm	I Project					Cost \$	1000		
Dist	Proj	ect	General Location		Character of Work	Federal	State	Other	Total
2	AERO	A48001A	GREEN RIVER		FENCING	0	294	33	327
2	AERO	ARK007D	ROCK SPRINGS		BUILDINGS	1,000	40	27	1,067
2	AERO	ARK007E	ROCK SPRINGS		BUILDINGS	0	428	285	713
				FY TOTAL:		\$1,000	\$762	\$345	\$2,107

Transportation Projects Fiscal Year: 2024

Trans Comm						Begin	End				Cost \$	1000	
Dist	Proj	ect	General Location	Detail Location	LRS ID	RM	RM	Length	Character of Work	Federal	State	Other	Total
2	NHPPI 57.04	1802207	EVANSTON TO GREEN RIVER	* COUNTY LINE EAST/WESTBOUND LINE	80	57.04	65.42	8.38	PAVEMENT REHABILITATION	9,015	704	0	9,719
2	NHPP 21.50	N131056	ROCK SPRINGS TO FARSON	US 191	13	21.50	32.70	11.20	PAVEMENT REHABILITATION	4,058	426	0	4,484

76 of 101 WYCN00

Fiscal Year: 2022

### **Sweetwater County**

Transportation Projects

Fiscal Year: 2
----------------

Trans Comm						Begin End Length			Cost \$	1000			
Dist	Proje	ect	General Location	Detail Location	LRS ID	RM	RM	Length	Character of Work	Federal	State	Other	Total
2	NHPP 46.48	N131057	FARSON TO PINEDALE	* COUNTY LINE SOUTH	13	46.48	51.62	5.14	PAVEMENT REHABILITATION	2,051	216	0	2,267
						FY T	OTAL:	24.72		\$15,124	\$1,346	\$0	\$16,470

Transportation Projects Fiscal Year: Future Year

Trans Comm						Begin	End				Cost \$	1000	
Dist	Proj	ect	General Location	Detail Location	LRS ID	RM	RM	Length	Character of Work	Federal	State	Other	Total
2	STPU-RO 0.00	B123014	ROCK SPRINGS	INTERCHANGE ROAD	NA	0.00	0.00	0.00	RECONSTRUCTION	19,126	0	2,010	21,136
2	NHPPI-PM 92.14	1802199	GREEN RIVER TO ROCK SPRINGS	GREEN RIVER EAST	80	92.14	99.37	7.23	PAVEMENT MAINTENANCE	1,202	94	0	1,296
2	NHPPI 101.16	1802220		I-80 INTERCHANGE & INTERCHANGE ROAD/STRUCTURE NO. APR	80	101.16	101.16	0.00	RECONSTRUCTION	17,612	1,375	0	18,987

FY TOTAL: 7.23 \$37,940 \$1,469 \$2,010 \$41,419

## **Teton County**

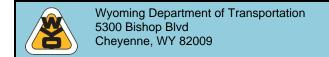
Transportati	on Projects										F	iscal Ye	ear: 2019
Trans Comm	Proje	ct	General Location	Detail Location	LRS ID	Begin	End	Length	Character of Work		Cost	\$1000	
Dist	Fioje	:Cl	General Location	Detail Location	LK3 ID	RM	RM	Length	Character of Work	Federal	State	Other	Total
3	CD 0.00	CD14007	JACKSON	JACKSON/US 26/89 LPA - TOWN OF JACKSON LOCAL OVERMATCH \$775,000	NA	0.00	0.00	0.00	COMMUNITY DEVELOPMENT	320	0	775	1,095
3	SIB-ACNHPP 141.59	N104066	HOBACK TO JACKSON	SNAKE RIVER SOUTH SECTION STRUCTURE NO. BOL	10	141.59	145.05	3.46	RECONSTRUCTION	53,153	5,586	0	58,739
3	NHPP-E 141.70	N104079	HOBACK TO JACKSON	SNAKE RIVER SOUTH SECTION	10	141.70	145.50	3.80	COMMUNITY DEVELOPMENT	170	0	1,543	1,713
3	ARSCT 142.73	N104A08	HOBACK TO JACKSON	SNAKE RIVER SOUTH SECTION	10	142.73	142.73	0.00	UTILITY	0	0	24	24
						FY	TOTAL:	7.26		\$53,643	\$5,586	\$2,342	\$61,571

Transit Proje	ects							F	iscal Ye	ear: 2019
Trans Comm				Eligible	Funding			Cost	\$1000	
Dist	Proje	ect	General Location	Provider	Source	Character of Work	Federal	State	Other	Total
3	FTA	FT19033	JACKSON	CHILDREN'S LEARNING CENTER, INC.	STATE	OPERATING/ADMIN/MAINT	0	25	19	44
3	FTA	FT19034	JACKSON	SENIOR CENTER OF JACKSON HOLE, INC.	STATE	OPERATING/ADMIN/MAINT	0	28	16	44
3	FTA	FT19035	JACKSON	SOUTHERN TETON AREA RAPID TRANSIT	5311	OPERATING/ADMIN/MAINT	2,000	0	1,068	3,068
3	FTA	FT19059	JACKSON	SOUTHERN TETON AREA RAPID TRANSIT	5339	PURCHASE FOUR HEAVY-DUTY BUSES	1,520	0	380	1,900
3	FTA	FT19060	JACKSON	SOUTHERN TETON AREA RAPID TRANSIT	5339	CAPITAL/THREE BUS SHELTERS	168	0	42	210
3	FTA	FT19073	JACKSON	SOUTHERN TETON AREA RAPID TRANSIT	5305E	PLANNING	80	0	20	100
	•				FY TOTAL:	•	\$3,768	\$53	\$1,545	\$5,366

**Aeronautics Projects** Fiscal Year: 2019

Aero Comm	Drois	-4	Concret Location		Character of Morls		Cost	\$1000	
Dist	Proje	CT	General Location		Character of Work	Federal	State	Other	Total
2	AERO	AJAC22B	JACKSON		PAVEMENT	2,200	0	147	2,347
				FY TOTAL:		\$2,200	\$0	\$147	\$2,347

WYCN001 78 of 101



### **Teton County**

**Transportation Projects** 

Fiscal Year: 2020

Trans Co	rans Comm Projec			n Detail Leastion LBS ID Beg		Begin	End				Cost \$	1000		
Dist		Proj	ect	General Location	Detail Location	LRS ID	RM	RM	Length	Character of Work	Federal	State	Other	Total
3		NHPP 148.70	N104092	JACKSON TO HOBACK	JACKSON SOUTH	10	148.70	151.80	3.10	PAVEMENT REHABILITATION	2,416	254	0	2,670
							FY T	OTAL:	3.10		\$2,416	\$254	\$0	\$2.670

**Aeronautics Projects** 

Fiscal Year: 2020

Aero Comm								Cost \$	1000	
Dist	Project	General Location			Character of Work	Federal	State	Other	Total	
2	AERO	AJA001A	JACKSON			PAVEMENT	8,300	332	221	8,853
FY TOTAL:					•	\$8,300	\$332	\$221	\$8.853	

**Transportation Projects** 

Fiscal Year: 2021

Trans Comm						Begin	End				Cost \$	1000	
Dist	Proj	ect	General Location	Detail Location	LRS ID	RM	RM	Length	Character of Work	Federal	State	Other	Total
3	ARSCT 0.00	ARS3905	TETON COUNTY	TRIBAL TRAILS CONNECTOR; CONNECT SOUTH PARK LOOP ROAD TO WYO 22	NA	0.00	0.00	0.00	NEW CONSTRUCTION	0	0	5,336	5,336
	FY TOTAL: 0.00 \$0										\$0	\$5,336	\$5,336

**Aeronautics Projects** 

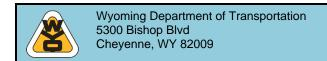
Fiscal Year: 2021

Aero Comm							Cost \$	1000	
Dist	Proj	ect	General Location		Character of Work	Federal	State	Other	Total
2	AERO	AJA002A	JACKSON		AIRPORT EQUIPMENT	0	810	90	900
2	AERO	AJA003A	JACKSON		PAVEMENT MAINTENANCE	0	261	29	290
2	AERO	AJAC20C	JACKSON		BUILDINGS	3,200	128	85	3,413
			FY TOTAL:	•	\$3,200	\$1,199	\$204	\$4,603	

**Aeronautics Projects** 

Fiscal Year: 2022

Aero Comm							Cost \$	1000	
Dist	Proje	ect	General Location		Character of Work	Federal	State	Other	Total
2	AERO	AJA004A	JACKSON		AIRPORT EQUIPMENT	0	765	85	850
2	AERO	AJA005A	JACKSON		PAVEMENT	4,200	168	112	4,480



### **Teton County**

Fiscal Year: 2022 **Aeronautics Projects** 

Aero Comm						Cost \$	1000	
Dist	Project	General Location		Character of Work	Federal	State	Other	Total
			FY TOTAL:		\$4,200	\$933	\$197	\$5,330

	i ransportat	tion Projec	ts									FIS	cai Yeai	r: 2023
	Trans Comm						Begin	End				Cost \$	1000	
	Dist Project	ect	General Location	Detail Location	LRS ID	RM	RM	Length	Character of Work	Federal	State	Other	Total	
	3	STP 3.46	2000058	JACKSON TO WILSON	WY 22/STRUCTURE NO. BMV	2000	3.46	4.28	0.82	RECONSTRUCTION	26,487	2,784	0	29,271
FY TOTAL:						0.82		\$26,487	\$2,784	\$0	\$29,271			

Fiscal Year: 2023 **Aeronautics Projects** 

Aero Comm							Cost \$	1000	
Dist	Proj	ect	General Location		Character of Work	Federal	State	Other	Total
2	AERO	AJA006A	JACKSON		AIRPORT EQUIPMENT	0	765	85	850
2	AERO	AJA007A	JACKSON		PAVEMENT	2,200	88	59	2,347
2	AERO	AJA008A	JACKSON		PAVEMENT MAINTENANCE	0	108	12	120
				FY TOTAL:		\$2,200	\$961	\$156	\$3,317

WYCN002 80 of 101

### **Teton County**

Transportation Projects

Trans Comm				<b>5</b>		Begin	End				Cost	1000	
Dist	Proje	ect	General Location	Detail Location	LRS ID	RM	RM	Length	Character of Work	Federal	State	Other	Total
3	SCP 5.50	2000056	WILSON TO IDAHO	LOWER VEHICLE ARRESTOR	2000	5.50	7.00	1.50	SAFETY IMPROVEMENTS	0	200	0	200
3	NHPP 139.96	N104094	ALPINE JUNCTION TO HOBACK JUNCTION	* SNAKE RIVER CANYON; RED ROOF SLIDE	10	139.96	139.96	0.00	SLIDE REPAIR	90	10	0	100
FY TOTAL:							1.50		\$90	\$210	\$0	\$300	

81 of 101 WYCN009

Fiscal Year: 2019

## **Uinta County**


Transportat	ion Projects										F	iscal Ye	ar: 2019
Trans Comm	Proje	act	General Location	Detail Location	LRS ID	Begin	End	Length	Character of Work		Cost	\$1000	
Dist	110,6	·Ct	General Location	Detail Location	LINGID	RM	RM	Lengui	Character of Work	Federal	State	Other	Total
3	CD 0.00	CD18305	EVANSTON	LPA-CITY OF EVANSTON	4868	99.50	99.69	0.20	COMMUNITY DEVELOPMENT	348	0	87	435
3	CM 0.00	CM18303		VARIOUS COUNTY ROADS LPA-UINTA COUNTY	8687	0.00	4.40	4.40	ENVIRONMENTAL	184	0	46	230
•			•	•	•	FY 1	TOTAL:	4.60	<u> </u>	\$532	\$0	\$133	\$665

Communica	tions Project	s									F	iscal Ye	ar: 2019
Trans Comm	Proje	act	General Location	Detail Location	LRS ID	Begin	End	Length	Character of Work		Cost	\$1000	
Dist	Project		General Location	Detail Education	LINGID	RM	RM	Lengin	Character of Work	Federal	State	Other	Total
3	STP 0.00	WLNK001	EVANSTON	* EAST OF EVANSTON ALONG WY 89	NA	0.00	0.00	0.00	SAFETY IMPROVEMENTS	293	31	0	324
						FY 7	TOTAL:	0.00		\$293	\$31	\$0	\$324

**Transit Projects** Fiscal Year: 2019

								Cost	\$1000	
Trans Comm Dist	Proje	ect	General Location	Eligible Provider	Funding Source	Character of Work	Federal	State	Other	Total
3	FTA FT1903		EVANSTON	UINTA SENIOR CITIZENS, INC.	STATE	OPERATING/ADMIN/MAINT	0	50	26	76
3	FTA	FT19042	IEVANSTON	WYOMING PUBLIC TRANSIT ASSOCIATION	RTAP	RTAP	66	0	0	66
FY TOTAL: \$66							\$66	\$50	\$26	\$142

WYCN001 82 of 101



### **Uinta County**

**Transportation Projects** 

Fiscal Year: 2020

Trans Comm	rans Comm Project					Begin	End				Cost \$	1000	
Dist	Proje	ect	General Location	Detail Location	LRS ID	RM	RM	Length	Character of Work	Federal	State	Other	Total
3	STP-BROS 1.00	CN19036	LIINTA COLINTY	BRIDGE OVER SULPHUR CREEK, COUNTY ROAD 19-159; STRUCTURE NO. FKL	8702	1.00	1.00	0.00	BRIDGE REPLACEMENT	318	0	33	351
	SCP-TC 10.23	P111013	LAZEART JUNCTION TO KEMMERER	MUDDY CREEK	11	10.23	18.42	8.19	PAVEMENT REHABILITATION	0	2,663	0	2,663
						FY T	OTAL ·	8 19		\$318	\$2 663	<b>\$</b> 33	\$3.014

**Aeronautics Projects** 

Fiscal Year: 2020

Aero Comm								Cost	1000	
Dist			General Location			Character of Work	Federal	State	Other	Total
2	AERO	AEVW11D	EVANSTON			PAVEMENT	600	40	27	667
	FY TOTAL:					\$600	\$40	\$27	\$667	

**Transportation Projects** 

Fiscal Year: 2021

Trans Comm						Begin	End				Cost \$	1000	
Dist	Project		General Location	Detail Location	LRS ID	RM	RM	Length	Character of Work	Federal	State	Other	Total
3	STPU 4.32	P511019	EVANSTON	HARRISON DRIVE	51	4.32	4.94	0.62	PAVEMENT REHABILITATION	905	95	0	1,000
FY TOTAL: 0.62 \$5									\$905	\$95	\$0	\$1,000	

**Aeronautics Projects** 

Fiscal Year: 2021

Aero Comm							Cost \$	1000	
Dist	Proj	ect	General Location		Character of Work	Federal	State	Other	Total
2	AERO	AEV002A	EVANSTON		PAVEMENT MAINTENANCE	0	349	39	388
				FY TOTAL:		\$0	\$349	\$39	\$388

**Transportation Projects** 

Fiscal Year: 2022

Trans Comm						Begin	End				Cost \$	1000	
Dist	Proj	ect	General Location	Detail Location	LRS ID	RM	RM	Length	Character of Work	Federal	State	Other	Total
3	STP 2.46	2100023		HILLIARD FLAT STRUCTURE NO. FHG	2100	2.46	12.84	10.38	PAVEMENT REHABILITATION	4,061	427	0	4,488
FY TOTAL:							10.38		\$4,061	\$427	\$0	\$4,488	

### **Uinta County**

Aeronautics Projects Fiscal Year: 2022

Aero Comm							Cost \$	1000	
Dist			General Location		Character of Work	Federal	State	Other	Total
2	AERO	AEV003A	EVANSTON		PAVEMENT	4,150	277	184	4,611
				FY TOTAL:		\$4,150	\$277	\$184	\$4,611

Aeronautics Projects Fiscal Year: 2023

Aero Comm								Cost \$	1000	
Dist		General Location			Character of Work	Federal	State	Other	Total	
3	AERO	AFBR14C	FORT BRIDGER			PAVEMENT	600	40	27	667
	FY TOTAL:						\$600	\$40	\$27	\$667

Transportation Projects Fiscal Year: 2024

Trans Comm						Begin	End				Cost \$	1000	
Dist	Proje	ect	General Location	Detail Location	LRS ID	RM	RM	Length	Character of Work	Federal	State	Other	Total
3	STP 110.63	P161026	MOUNTAIN VIEW TO LONE TREE	WY 414	16	110.63	120.00	9.37	PAVEMENT REHABILITATION	2,535	266	0	2,801
							OTAL:	9.37		\$2.535	\$266	\$0	\$2.801

### **Uinta County**

Transportation Projects Fiscal Year: 2023

Trans Comm				<b>5</b>		Begin	End				Cost \$	1000	
Dist	Project		General Location	Detail Location	LRS ID	RM	RM	Length	Character of Work	Federal	State	Other	Total
	STPU-EV 0.00	B233004		CITY VIEW DRIVE, BEAR VIEW DRIVE, MAINTENANCE AT VARIOUS LOCATIONS	4870	98.61	99.93	1.32	RECONSTRUCTION	20	0	2	22
						FY '	TOTAL:	1.32		\$20	\$0	\$2	\$22

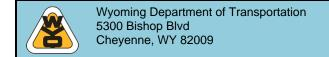
## **Washakie County**

Transportation	on Projects										F	iscal Ye	ar: 2019
Trans Comm	Character of Work		Cost	\$1000									
Dist	Proje	;Cl	General Location	Detail Location	LRS ID	RM	RM	Length	Character of Work	Federal	State	Other	Total
5	STP 0.27	2203017	TEN SLEEP	BIG TRAILS SECTION	2203	0.27	15.00	14.73	PAVEMENT MAINTENANCE	814	86	0	900
5	NHPP 18.53	N361062	WORLAND TO TEN SLEEP	LITTLE COTTONWOOD CREEK SECTION	36	18.53	23.74	5.21	PAVEMENT REHABILITATION	3,838	403	0	4,241
FY TOTAL: 19.94										\$4,652	\$489	\$0	\$5,141

Transit Proje	ects							F	iscal Ye	ear: 2019
T C				Filminia	From Alice or			Cost	\$1000	
Trans Comm Dist	Proje	ect	General Location	Eligible Provider	Funding Source	Character of Work	Federal	State	Other	Total
5	FTA	FT19037	TEN SLEEP	TEN SLEEP SENIOR CENTER	STATE	OPERATING/ADMIN/MAINT	0	20	11	31
5	FTA	FT19038	WORLAND	WASHAKIE COUNTY SENIOR CITIZENS CENTER	STATE	OPERATING/ADMIN/MAINT	0	56	30	86
5	FTA	FT19058	WORLAND	WASHAKIE COUNTY SENIOR CITIZENS CENTER	5339	PURCHASE ONE LIGHT-DUTY VAN	52	0	13	65
	FY TOTAL: \$5.									\$182

<b>Aeronautics</b>	Projects							F	iscal Ye	ar: 2019
Aero Comm	I Project I General Location I I Character of Work									
Dist	Proje	eci.	General Location			Character of Work	Federal	State	Other	Total
4	AERO	AWR001A	WORLAND			PAVEMENT MAINTENANCE	0	226	25	251
4	AERO	AWRL13B	WORLAND			PAVEMENT	375	25	17	417
	FY TOTAL:								\$42	\$668

WYCN001 86 of 101



### **Washakie County**

Transportation Projects

Fiscal Year: 2020

ſ	Trans Comm						Begin	End				Cost \$	1000	
	Dist	Project	ect	General Location	Detail Location	LRS ID	RM	RM	Length	Character of Work	Federal	State	Other	Total
	5	NHPP 26.76	N361068	WORLAND TO BUFFALO	TEN SLEEP EAST	36	26.76	34.08	7.32	PAVEMENT REHABILITATION	2,908	306	0	3,214
									7.32		\$2,908	\$306	\$0	\$3,214

**Transportation Projects** 

Fiscal Year: 2021

Trans Comm						Begin	End				Cost \$	1000	
Dist	Proj	ect	General Location	Detail Location	LRS ID	RM	RM	Length	Character of Work	Federal	State	Other	Total
5	STP 4.14	2202021		WEST RIVER ROAD SECTION STRUCTURE NO. CXF, CXG, CXH	2202	4.14	5.50	1.36	BRIDGE REPLACEMENT	4,834	508	0	5,342
FY TOTAL: 1.36							\$4.834	\$508	\$0	\$5.342			

**Transportation Projects** 

Fiscal Year: 2022

Trans	s Comm						Begin	End				Cost \$	1000	
	Dist	Proje	ect	General Location	Detail Location	LRS ID	RM	RM	Length	Character of Work	Federal	State	Other	Total
	5	STP-BROS 0.60	CN20070	WASHAKIE COUNTY	* BRIDGE OVER COTTONWOOD CREEK STRUCTURE EIQ	8854	0.60	0.60	0.00	BRIDGE REPLACEMENT	1,170	0	123	1,293
	EV TOTAL: 0.00										¢1 170	n2	¢122	\$1 203

**Aeronautics Projects** 

Fiscal Year: 2022

Aero Comm							Cost \$	1000	
Dist			General Location		Character of Work	Federal	State	Other	Total
4	AERO	AWR002A	WORLAND		FENCING	300	20	13	333
				FY TOTAL:		\$300	\$20	\$13	\$333

**Transportation Projects** 

Fiscal Year: 2023

Trans Comm						Begin	End				Cost \$	1000	
Dist	Proj	Project	General Location	Detail Location	LRS ID	RM	RM	Length	Character of Work	Federal	State	Other	Total
5	STP 0.00	2200019	GOOSEBERRY CREEK ROAD	WY 431	2200	0.00	5.00	5.00	PAVEMENT RESURFACE	1,357	143	0	1,500
						EV T	ΟΤΔΙ ·	5.00		\$1 357	\$143	\$0	\$1.500

## **Washakie County**

Aeronautics Projects Fiscal Year: 2023

Aero Comm							Cost \$	1000	
Dist	Proj	ect	General Location		Character of Work	Federal	State	Other	Total
4	AERO	AWR003A	WORLAND		AIRPORT EQUIPMENT	0	139	15	154
4	AERO	AWR004A	WORLAND		PAVEMENT MAINTENANCE	0	452	50	502
				FY TOTAL:		\$0	\$591	\$65	\$656

### **Weston County**

**Transportation Projects** 

Fiscal Year: 2019

Trans Comm	Draia		Comprel Location	Detail Location	LDCID	Begin	End	Longth	Character of Work		Cost	\$1000	
Dist	Proje	CT	General Location	Detail Location	LRS ID	RM	RM	Length	Character of Work	Federal	State	Other	Total
6	STP 0.04	230301/	FOUR CORNERS TO SUNDANCE	WY 585	2303	0.04	9.69	9.65	PAVEMENT REHABILITATION	2,815	296	0	3,111
						FY 7	ΓΟΤΑL:	9.65		\$2,815	\$296	\$0	\$3,111

**Communications Projects** 

Fiscal Year: 2019

														<u></u>
ı	Trans Comm	Drois	-4	Concret Leastion	Detail Location	LDCID	Begin	End	Longth	Character of Work		Cost	\$1000	
	Dist	Project	General Location	Detail Location	LRS ID	RM	RM	Length	Character of Work	Federal	State	Other	Total	
	6	STP 0.00	WLNK007	NEWCASTLE	* SOUTH OF NEWCASTLE ALONG US 85	NA	0.00	0.00	0.00	SAFETY IMPROVEMENTS	905	95	0	1,000
							FY 7	TOTAL:	0.00		\$905	\$95	\$0	\$1.000

**Transit Projects** 

Fiscal Year: 2019

_	manon no jo	-0.0								100a o	<u> </u>
									Cost	\$1000	
	Trans Comm Dist	Proje	Project	General Location	Eligible Provider	Funding Source	Character of Work	Federal	State	Other	Total
	6	FTA	FT19039		WESTON COUNTY SENIOR SERVICES	STATE	OPERATING/ADMIN/MAINT	0	55	32	87
						FY TOTAL:		\$0	\$55	\$32	\$87

**Aeronautics Projects** 

Fiscal Year: 2019

Aero Comm	Dreis	-4	General Location		Character of Work		Cost	\$1000	
Dist	Project	General Location		Character of Work	Federal	State	Other	Total	
5	AERO	AEC001A	NEWCASTLE		PAVEMENT	600	0	67	667
				EV TOTAL ·		\$600	¢n	\$67	¢667

### **Weston County**

Aeronautics Projects Fiscal Year: 2020

Aero Comm							Cost \$	1000	
Dist	Proj	ect	General Location		Character of Work	Federal	State	Other	Total
5	AERO	AEC002A	NEWCASTLE		PAVEMENT MAINTENANCE	0	90	10	100
				FY TOTAL:		\$0	\$90	\$10	\$100

Transportation Projects Fiscal Year: 2021

Trans Co	mm						Begin	End				Cost \$	1000	
Dist		Proj	ect	General Location	Detail Location	LRS ID	RM	RM	Length	Character of Work	Federal	State	Other	Total
6		NHPP 202.56	N855049	LUSK TO NEWCASTLE	US 85	85	202.56	215.50	12.94	PAVEMENT REHABILITATION	6,242	656	0	6,898
	•					•	FY T	OTAL:	12.94		\$6,242	\$656	\$0	\$6,898

Aeronautics Projects Fiscal Year: 2023

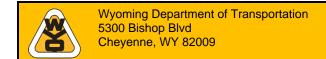
Aero Comm							Cost \$	1000	
Dist	Proj	ect	General Location		Character of Work	Federal	State	Other	Total
5	AERO	AEC003A	NEWCASTLE		FENCING	450	30	20	500
,				FY TOTAL:		\$450	\$30	\$20	\$500

## **Various County**

•	on Projects											iscal Ye	ar: 2019
Trans Comm Dist	Proje	ct	General Location	Detail Location	LRS ID	Begin RM	End RM	Length	Character of Work	Federal	Cost State	\$1000 Other	Total
М	STP-PM 0.00	B181007	TRANSPORTATION DISTRICT 1	VARIOUS LOCATIONS	1123	7.88	16.03	8.15	PAVEMENT RESURFACE	1,484	156	0	1,640
М	STP-PM 0.00	B181008	TRANSPORTATION DISTRICT 1	VARIOUS LOCATIONS	212	3.47	5.36	1.89	PAVEMENT MAINTENANCE	2,778	292	0	3,070
М	STP-PM 0.00	B181010	TRANSPORTATION DISTRICT 1	VARIOUS LOCATIONS	80	358.50	358.57	0.07	PAVEMENT MAINTENANCE	2,033	214	0	2,247
М	CMP-PM 0.00	B181035	TRANSPORTATION DISTRICT 1	VARIOUS LOCATIONS	417	0.06	1.47	1.40	PAVEMENT RESURFACE	0	92	0	92
1	SCP-TC 0.00	B182023	TRANSPORTATION DISTRICT 2	VARIOUS LOCATIONS	1604	0.09	11.91	11.82	PAVEMENT RESURFACE	0	878	0	878
М	STP-BR 0.00	B183012	TRANSPORTATION DISTRICT 3	STRUCTURE NO. AMG, AMI, ANA, ANB, ANE, ANF, ANG	80	18.29	18.29	0.00	STRUCTURE REPAIR	1,694	178	0	1,872
М	STP-PM 0.00	B183013	TRANSPORTATION DISTRICT 3	VARIOUS LOCATIONS	12	45.78	52.64	6.86	PAVEMENT RESURFACE	2,300	242	0	2,542
М	STP-PM 0.00	B183015	TRANSPORTATION DISTRICT 3	VARIOUS LOCATIONS	80	0.00	28.00	28.00	PAVEMENT MAINTENANCE	1,033	109	0	1,142
М	NHPP-BR 0.00	B191004	TRANSPORTATION DISTRICT 1	STRUCTURE NO. ABB, ABC, ABE, ABF, EAJ, EAI, BLB	180	9.37	9.37	0.00	STRUCTURE REPAIR	3,615	380	0	3,995
М	STP-PM 0.00	B191012	TRANSPORTATION DISTRICT 1	VARIOUS LOCATIONS	80	324.11	330.24	6.13	PAVEMENT MAINTENANCE	416	44	0	460
М	STP-BR 0.00	B192017	TRANSPORTATION DISTRICT 2	STRUCTURE NO. DEZ, DDA, DCR, DCP, ACE, CZK, CZI, CZJ, AFM	254	0.06	0.06	0.00	STRUCTURE REPAIR	2,172	228	0	2,400
М	STP-PM 0.00	B193018	TRANSPORTATION DISTRICT 3	VARIOUS LOCATIONS	13	2.30	2.30	0.00	PAVEMENT MAINTENANCE	4,180	439	0	4,619
М	STP-PM 0.00	B193019	TRANSPORTATION DISTRICT 3	VARIOUS LOCATIONS	13	100.00	110.00	10.00	PAVEMENT MAINTENANCE	2,027	213	0	2,240
М	HSIP 0.00	B193026	TRANSPORTATION DISTRICT 3	VARIOUS LOCATIONS	80	1.00	1.00	0.00	SAFETY IMPROVEMENTS	690	73	0	763
4	STP-PM 0.00	B194022	TRANSPORTATION DISTRICT 4	VARIOUS LOCATIONS	90	130.28	132.38	2.10	PAVEMENT MAINTENANCE	757	80	0	837
М	STP-GM 0.00	B194023	TRANSPORTATION DISTRICT 4	VARIOUS LOCATIONS	334	0.00	0.00	0.00	SAFETY IMPROVEMENTS	271	29	0	300
М	STP-BR 0.00	B195008	TRANSPORTATION DISTRICT 5	STRUCTURE NO. BQY, CBV, DIW, DJJ, EUV, FSA, JJF, CTX, EUO, FBG	30	59.20	59.20	0.00	STRUCTURE REPAIR	1,555	163	0	1,718
М	STP-GM 0.00	B195009	TRANSPORTATION DISTRICT 5	VARIOUS LOCATIONS DMS SIGNS	34	196.42	196.42	0.00	ITS	1,403	147	0	1,550
5	STP-RF 0.00	B195010	TRANSPORTATION DISTRICT 5	VARIOUS LOCATIONS RIGHT OF WAY FENCING	1500	6.04	8.30	2.26	FENCING	969	102	0	1,071
М	STP-GM 0.00	B195016	TRANSPORTATION DISTRICT 5	VARIOUS LOCATIONS	200	101.31	107.02	5.71	PAVEMENT MAINTENANCE	508	53	0	561

## **Various County**

<b>Fransportati</b>	on Projects									Fiscal Year: 20 Cost \$1000						
Trans Comm Dist	Proje	ct	General Location	Detail Location	LRS ID	Begin RM	End RM	Length	Character of Work	Federal	Cost State	\$1000 Other	Total			
М	HSIP 0.00	B199002	STATEWIDE	DIST 1 AND 4; VARIOUS LOCATIONS EPOXY STRIPING	80	187.20	187.20	0.00	SAFETY IMPROVEMENTS	690	73	0	763			
М	HSIP 0.00	B199003	STATEWIDE	VARIOUS LOCATIONS IN DISTRICT 2 AND 4	85	93.46	93.46	0.00	SAFETY IMPROVEMENTS	1,403	147	0	1,550			
М	HSIP 0.00	B199005	STATEWIDE	VARIOUS LOCATIONS	14	24.41	68.15	43.74	SAFETY IMPROVEMENTS	860	90	0	950			
М	HSIP 0.00	B199006	STATEWIDE	VARIOUS LOCATIONS	101	0.00	9.12	9.12	SAFETY IMPROVEMENTS	633	67	0	700			
М	HSIP 0.00	B199007	STATEWIDE	VARIOUS LOCATIONS	12	45.78	52.64	6.86	SAFETY IMPROVEMENTS	436	46	0	482			
М	CD 0.00	CD16901	STATEWIDE	NON-INFRASTRUCTURE PROJECT	25	12.70	12.70	0.00	COMMUNITY DEVELOPMENT	40	0	0	40			
М	STP 0.00	FS19001	STATEWIDE	* FOREST SERVICE OFFICER	25	12.70	12.70	0.00	STUDIES	139	15	0	154			
М	HRRR 0.00	HRRR019	STATEWIDE	* HIGH RISK RURAL ROAD LPA UW TECHNOLOGY TRANSFER CENTER	NA	0.00	0.00	0.00	SAFETY IMPROVEMENTS	200	0	0	200			
М	NHPPI-GM 214.10	I254166	INTERSTATE 25	VARIOUS LOCATIONS	25	85.70	85.70	0.00	DRAINAGE REPAIR	1,020	80	0	1,100			
М	STP-BR 0.00	IS19001	STATEWIDE	* BRIDGE INSPECTION ON-SYSTEM	25	12.70	12.70	0.00	STUDIES	1,686	177	0	1,863			
М	STP-BROS 0.00	IS19002	STATEWIDE	BRIDGE INSPECTION OFF SYSTEM	25	12.70	12.70	0.00	STUDIES	1,053	111	0	1,164			
М	CM 0.00	IT19001	STATEWIDE	* INTELLIGENT TRANSPORTATION SYSTEM	25	12.70	12.70	0.00	STUDIES	5,899	620	0	6,519			
М	STP-BR 0.00	MS19001	STATEWIDE	* BRIDGE MANAGEMENT SYSTEM	25	12.70	12.70	0.00	STUDIES	271	29	0	300			
М	NRT 0.00	NRT1901	STATEWIDE	* NATIONAL RECREATIONAL TRAILS LPA-WYO STATE PARKS & CULTURAL RESOURCES	25	12.70	12.70	0.00	COMMUNITY DEVELOPMENT	83	0	21	104			
М	NRT 0.00	NRT1902	STATEWIDE	* NATIONAL RECREATIONAL TRAILS LPA-WYO STATE PARKS & CULTURAL RESOURCES	25	12.70	12.70	0.00	COMMUNITY DEVELOPMENT	54	0	14	68			
М	NRT 0.00	NRT1903	STATEWIDE	* NATIONAL RECREATIONS TRAILS LPA-WYO STATE PARKS & CULTURAL RESOURCES	25	12.70	12.70	0.00	COMMUNITY DEVELOPMENT	1,031	0	258	1,289			
М	PEG 0.00	PEG1931	TRANSPORTATION DISTRICT 3	VARIOUS LOCATIONS	13	2.30	2.30	0.00	GENERAL MAINTENANCE	0	1,500	0	1,500			
М	PEG 0.00	PEG1951	TRANSPORTATION DISTRICT 5	VARIOUS LOCATIONS	34	196.42	196.42	0.00	GENERAL MAINTENANCE	0	783	0	783			
М	STP 0.00	PM19001	STATEWIDE	* PAVEMENT MANAGEMENT	25	12.70	12.70	0.00	STUDIES	667	70	0	737			
М	SCP 0.00	TRFSN19	INTERSTATE 80	I-80/VARIOUS LOCATIONS; LOGO SIGNS	NA	0.00	0.00	0.00	GENERAL MAINTENANCE	0	143	0	143			



### **Various County**

Transportation	on Projects									F	iscal Ye	ear: 2019
Trans Comm	Project	General Location	Detail Location	LRS ID	Begin	End	Longth	Character of Work		Cost	\$1000	
Dist	Project	General Location	Detail Location	LK3 ID	RM	RM	Length	Character of Work	Federal	State	Other	Total
-	-	-	=		FY.	TOTAL:	144.12	-	\$46,050	\$8,063	\$293	\$54,406

Communicat	ions Project	S									F	iscal Ye	ear: 2019
Trans Comm	Proje	ot	General Location	Detail Location	LRS ID	Begin	End	Longth	Character of Work		Cost	\$1000	
Dist	Proje	:CI	General Location	Detail Location	בונס וט	RM	RM	Length	Character of Work	Federal	State	Other	Total
М	STP 0.00	B179106	STATEWIDE	WYOLINK TOWERS	INK TOWERS NA 0.00 0.0		0.00	0.00	SAFETY IMPROVEMENTS	11,546	1,213	0	12,759
						FY 7	OTAL:	0.00		\$11,546	\$1,213	\$0	\$12,759

**Transit Projects** Fiscal Year: 2019

_								Cost	\$1000	
Trans Comm Dist	Proje	ect	General Location	Eligible Provider	Funding Source	Character of Work	Federal	State	Other	Total
М	FTA	FT19049		WYOMING SERVICES FOR INDEPENDENT LIVING	VAR	MOBILITY MANAGEMENT- VOUCHER	252	93	0	345
М	FTA	FT19050		WYOMING INDEPENDENT LIVING, INC.	VAR	MOBILITY MANAGEMENT- VOUCHER	304	102	0	406
М	FTA	FT19051	VARIOUS LOCATIONS	BLACK HILLS STAGE LINES, INC.	5311F	INTERCITY BUS OPERATING	622	0	0	622
М	FTA	FT19062	VARIOUS LOCATIONS	JEFFERSON PARTNERS, L.P. DBA JEFFERSON LINES	5311F	INTERCITY BUS OPERATING	176	0	0	176
М	FTA	FT19070	VARIOUS LOCATIONS	ALLTRANS, INC.	5311F	INTERCITY BUS OPERATING	294	0	0	294
	•	•			FY TOTAL:		\$1,648	\$195	\$0	\$1,843

93 of 101

## **Various County**

Fiscal Vear: 2020 Transportation Projects

Transporta	tion Project	ts	Г						<u> </u>			cal Yea	r: 2020
Trans Comm Dist	Proje	ect	General Location	Detail Location	LRS ID	Begin RM	End RM	Length	Character of Work	Federal	Cost \$	Other	Total
3	SSP-TO 0.00	B183033	TRANSPORTATION DISTRICT 3	I-80 RM 34.90/US 89 RM 82.98 ROAD CLOSURE & LUMINAIRES	80	34.89	34.89	0.00	SAFETY IMPROVEMENTS	0	311	0	311
М	STP 0.00	B193020	TRANSPORTATION DISTRICT 3	VARIOUS LOCATIONS VARIABLE SPEED LIMIT/WEB CAM/ FLASHING SIGNS/ROAD WEATHER INFO	352	8.00	8.50	0.50	ıтs	905	95	0	1,000
М	STP-PM 0.00	B201001	TRANSPORTATION DISTRICT 1	VARIOUS LOCATIONS	23	401.96	401.96	0.00	PAVEMENT RESURFACE	842	88	0	930
М	STP-PM 0.00	B201002	TRANSPORTATION DISTRICT 1	VARIOUS LOCATIONS	23	401.96	401.96	0.00	PAVEMENT MAINTENANCE	452	48	0	500
М	STP-PM 0.00	B201003	TRANSPORTATION DISTRICT 1	VARIOUS LOCATIONS	23	401.96	401.96	0.00	PAVEMENT MAINTENANCE	1,041	109	0	1,150
М	STP-PM 0.00	B201004	TRANSPORTATION DISTRICT 1	VARIOUS LOCATIONS	23	401.96	401.96	0.00	PAVEMENT MAINTENANCE	452	48	0	500
М	HSIP 0.00	B201007	TRANSPORTATION DISTRICT 1		23	401.96	401.96	0.00	SAFETY IMPROVEMENTS	244	26	0	270
М	STP-PM 0.00	B202008	TRANSPORTATION DISTRICT 2	VARIOUS LOCATIONS	25	186.79	186.79	0.00	PAVEMENT RESURFACE	1,357	143	0	1,500
М	STP-PM 0.00	B202009	TRANSPORTATION DISTRICT 2	VARIOUS LOCATIONS	25	186.79	186.79	0.00	PAVEMENT MAINTENANCE	905	95	0	1,000
М	STP-BR 0.00	B202010	TRANSPORTATION DISTRICT 2	STRUCTURE NO. CZT, ACI, ACO, DCO DCQ, CZJ, CZP, CEY, DZQ	25	39.24	39.24	0.00	STRUCTURE REPAIR	4,796	504	0	5,300
М	STP-PM 0.00	B202011	TRANSPORTATION DISTRICT 2	VARIOUS LOCATIONS	25	186.79	186.79	0.00	PAVEMENT MAINTENANCE	2,262	238	0	2,500
М	HSIP 0.00	B202012	TRANSPORTATION DISTRICT 2		25	186.79	186.79	0.00	SAFETY IMPROVEMENTS	244	26	0	270
М	STP-PM 0.00	B203016	TRANSPORTATION DISTRICT 3	VARIOUS LOCATIONS	13	2.30	2.30	0.00	PAVEMENT MAINTENANCE	2,488	262	0	2,750
М	STP-PM 0.00	B203017	TRANSPORTATION DISTRICT 3	VARIOUS LOCATIONS	13	2.30	2.30	0.00	PAVEMENT MAINTENANCE	905	95	0	1,000

## **Various County**

Transportation Projects Fiscal Year: 2020

Transporta	tion Project	ıs				T				T		scal Yea	r: 2020
Trans Comm Dist	Proj	ect	General Location	Detail Location	LRS ID	Begin RM	End RM	Length	Character of Work	Federal	Cost \$	Other	Total
М	STP-PM 0.00	B203018	TRANSPORTATION DISTRICT 3	VARIOUS LOCATIONS	13	2.30	2.30	0.00	PAVEMENT RESURFACE	2,106	221	0	2,327
3	STP-BR 0.00	B203019	TRANSPORTATION DISTRICT 3	STRUCTURE NO. BOP, BSH, CVI, BRK, BQT, BQU, CRV, FCJ	10	153.98	153.98	0.00	STRUCTURE REPAIR	1,015	107	0	1,122
М	HSIP 0.00	B203021	TRANSPORTATION DISTRICT 3	VARIOUS LOCATIONS	13	2.30	2.30	0.00	SAFETY IMPROVEMENTS	244	26	0	270
М	STP-BR 0.00	B204025	TRANSPORTATION DISTRICT 4	STRUCTURE NO. BBU, BCM, BCO, BCQ, BFC, BFG, BCN, BCP, BDZ, BFF, DHR, FQA	90	23.54	23.54	0.00	STRUCTURE REPAIR	3,154	331	0	3,485
М	HSIP 0.00	B204027	TRANSPORTATION DISTRICT 4	VARIOUS LOCATIONS	334	0.00	0.00	0.00	SAFETY IMPROVEMENTS	244	26	0	270
5	STP-PM 0.00	B205013	TRANSPORTATION DISTRICT 5	VARIOUS LOCATIONS	34	196.42	196.42	0.00	PAVEMENT MAINTENANCE	452	48	0	500
М	STP-BR 0.00	B205014	TRANSPORTATION DISTRICT 5	STRUCTURE NO. DIY, CYU, BRM, CJI, CXC	34	128.32	128.32	0.00	STRUCTURE REPAIR	2,968	312	0	3,280
М	HSIP 0.00	B205015	TRANSPORTATION DISTRICT 5	VARIOUS LOCATIONS THERMOPLASTIC MARKINGS	34	196.42	196.42	0.00	SAFETY IMPROVEMENTS	244	26	0	270
М	STP-GM 0.00	B205031	TRANSPORTATION DISTRICT 5	VARIOUS LOCATIONS	34	95.61	95.98	0.38	GUARDRAIL	679	71	0	750
М	HSIP 0.00	B209028	STATEWIDE	VARIOUS LOCATIONS EPOXY STRIPING	25	12.70	12.70	0.00	SAFETY IMPROVEMENTS	995	105	0	1,100
М	HSIP 0.00	B209029	STATEWIDE	VARIOUS LOCATIONS	25	12.70	12.70	0.00	SAFETY IMPROVEMENTS	814	86	0	900
М	HSIP 0.00	B209030	STATEWIDE	VARIOUS LOCATIONS	25	12.70	12.70	0.00	SAFETY IMPROVEMENTS	407	43	0	450
5	STP-RF 0.00	B215001	TRANSPORTATION DISTRICT 5	VARIOUS LOCATIONS; SOUTH END OF DISTRICT; FENCING	14	49.00	58.00	9.00	FENCING	452	48	0	500

### **Various County**

Transportation Projects Fiscal Year: 2020

Trans Comm						Begin	End			<u> </u>	Cost \$	1000	
Dist	Proj	ect	General Location	Detail Location	LRS ID	RM	RM	Length	Character of Work	Federal	State	Other	Total
М	PEG 0.00	PEG2031	TRANSPORTATION DISTRICT 3	*	13	2.30	2.30	0.00	GENERAL MAINTENANCE	0	1,500	0	1,500
М	PEG 0.00	PEG2051	TRANSPORTATION DISTRICT 5	* VARIOUS LOCATIONS	34	196.42	196.42	0.00	GENERAL MAINTENANCE	0	800	0	800
						FY T	OTAL:	9.88		\$30,667	\$5,838	\$0	\$36,505

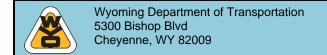
Transportation Projects Fiscal Year: 2021

·	lion Frojeci					D					Cost \$	1000	
Trans Comm Dist	Proje	ect	General Location	Detail Location	LRS ID	Begin RM	End RM	Length	Character of Work	Federal	State	Other	Total
М	NHPPI 0.00	B184036	TRANSPORTATION DISTRICT 4	VARIOUS LOCATIONS I-90	90	0.00	16.34	16.34	ITS	2,287	179	0	2,466
	STP-PM 0.00	B194021	TRANSPORTATION DISTRICT 4	VARIOUS LOCATIONS	334	0.00	0.00	0.00	PAVEMENT RESURFACE	1,086	114	0	1,200
	STP-BR 0.00	B203020	TRANSPORTATION DISTRICT 3	STRUCTURE NO. APQ, APP, ARF, ARE, CWL, CVL, CXU, BKC, AOH	1900	0.54	0.54	0.00	STRUCTURE REPAIR	3,036	319	0	3,355
	STP-PM 0.00	B211006	TRANSPORTATION DISTRICT 1	* VARIOUS LOCATIONS	23	401.96	401.96	0.00	PAVEMENT RESURFACE	905	95	0	1,000
	STP-PM 0.00	B211007	TRANSPORTATION DISTRICT 1	* VARIOUS LOCATIONS	23	401.96	401.96	0.00	PAVEMENT MAINTENANCE	452	48	0	500
	STP-PM 0.00	B211008	TRANSPORTATION DISTRICT 1	* VARIOUS LOCATIONS	23	401.96	401.96	0.00	PAVEMENT MAINTENANCE	905	95	0	1,000
	STP-PM 0.00	B211009	TRANSPORTATION DISTRICT 1	* VARIOUS LOCATIONS	23	401.96	401.96	0.00	PAVEMENT MAINTENANCE	543	57	0	600
	STP-BR 0.00	B211010	TRANSPORTATION DISTRICT 1	VARIOUS LOCATIONS	23	401.96	401.96	0.00	STRUCTURE REPAIR	905	95	0	1,000
	STP-BR 0.00	B211011	TRANSPORTATION DISTRICT 1	VARIOUS LOCATIONS STRUCTURE NO. CJC, CMM	23	310.66	310.66	0.00	STRUCTURE REPAIR	995	105	0	1,100

## **Various County**

Fiscal Year: 2021 Transportation Projects

	tion Projec	ts	T				1		<u> </u>	ı		cal Yea	r: 2021
Trans Comm Dist	Proj	ect	General Location	Detail Location	LRS ID	Begin RM	End RM	Length	Character of Work	Federal	Cost State	Other	Total
М	STP-BR 0.00	B212002	TRANSPORTATION DISTRICT 2	STRUCTURE NO. AFJ, AFU, AFT, AGB AGY, BMA, AHM, CWZ, ADQ, ACQ, CUE	25	137.41	137.41	0.00	STRUCTURE REPAIR	5,488	577	0	6,065
М	STP-BR 0.00	B212012	TRANSPORTATION DISTRICT 2	* VARIOUS LOCATIONS	25	186.79	186.79	0.00	STRUCTURE REPAIR	1,357	143	0	1,500
М	STP-PM 0.00	B212013	TRANSPORTATION DISTRICT 2	* VARIOUS LOCATIONS	25	186.79	186.79	0.00	PAVEMENT MAINTENANCE	1,357	143	0	1,500
М	STP-PM 0.00	B212014	TRANSPORTATION DISTRICT 2	* VARIOUS LOCATIONS	25	186.79	186.79	0.00	PAVEMENT MAINTENANCE	2,262	238	0	2,500
М	STP-PM 0.00	B213015	TRANSPORTATION DISTRICT 3	* VARIOUS LOCATIONS	13	2.30	2.30	0.00	PAVEMENT RESURFACE	1,719	181	0	1,900
М	STP-PM 0.00	B213016	TRANSPORTATION DISTRICT 3	* VARIOUS LOCATIONS	13	2.30	2.30	0.00	PAVEMENT MAINTENANCE	905	95	0	1,000
М	STP-BR 0.00	B213017	TRANSPORTATION DISTRICT 3	STRUCTURE NO. AOJ, AOS, AOT, AOU, AOW FHW, DZW, BSD	13	152.03	152.03	0.00	STRUCTURE REPAIR	3,316	349	0	3,665
М	STP-PM 0.00	B213018	TRANSPORTATION DISTRICT 3	* VARIOUS LOCATIONS	13	2.30	2.30	0.00	PAVEMENT MAINTENANCE	2,036	214	0	2,250
М	STP-BR 0.00	B213030	TRANSPORTATION DISTRICT 3	STRUCTURE NO. AMO, AMR, FGS, AMX, AMU, ANJ, ANO, BKA	2106	48.72	48.72	0.00	STRUCTURE REPAIR	2,380	250	0	2,630
М	STP-BR 0.00	B214003	TRANSPORTATION DISTRICT 4	STRUCTURE NO. BFS, BJG, BJH, BJL, BMS, CFG, CFW, CRA, DHN, DHP, DHQ, DHU, DHY, DHZ	90	117.23	117.23	0.00	STRUCTURE REPAIR	4,954	521	0	5,475
М	STP-PM 0.00	B214019	TRANSPORTATION DISTRICT 4	* VARIOUS LOCATIONS	334	0.00	0.00	0.00	PAVEMENT MAINTENANCE	181	19	0	200
М	STP-GM 0.00	B214020	TRANSPORTATION DISTRICT 4	* VARIOUS LOCATIONS	334	0.00	0.00	0.00	SAFETY IMPROVEMENTS	90	10	0	100
М	STP-GM 0.00	B214021	TRANSPORTATION DISTRICT 4	* VARIOUS LOCATIONS	334	0.00	0.00	0.00	DRAINAGE REPAIR	905	95	0	1,000



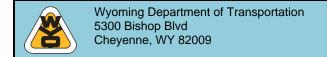
### **Various County**

Transportation Projects Fiscal Year: 2021

Trans Comm				<b>5</b>		Begin	End				Cost \$	1000	
Dist	Proje	ect	General Location	Detail Location	LRS ID	RM	RM	Length	Character of Work	Federal	State	Other	Total
М	HSIP 0.00	B214022	TRANSPORTATION DISTRICT 4	* VARIOUS LOCATIONS	334	0.00	0.00	0.00	SAFETY IMPROVEMENTS	814	86	0	900
М	STP-BR 0.00	B215004	TRANSPORTATION DISTRICT 5	STRUCTURE NO. EWJ, CCE, FDF, CBW, EWN	30	79.61	79.61	0.00	STRUCTURE REPAIR	1,882	198	0	2,080
М	STP-PM 0.00	B215028	TRANSPORTATION DISTRICT 5	* VARIOUS LOCATIONS	34	196.42	196.42	0.00	PAVEMENT RESURFACE	1,086	114	0	1,200
М	HSIP 0.00	B219023	STATEWIDE	* VARIOUS LOCATIONS	NA	0.00	0.00	0.00	SAFETY IMPROVEMENTS	1,176	124	0	1,300
М	HSIP 0.00	B219024	STATEWIDE	* VARIOUS LOCATIONS	NA	0.00	0.00	0.00	SAFETY IMPROVEMENTS	995	105	0	1,100
М	HSIP 0.00	B219025	STATEWIDE	* VARIOUS LOCATIONS	NA	0.00	0.00	0.00	SAFETY IMPROVEMENTS	611	64	0	675
М	HSIP 0.00	B219026	STATEWIDE	* VARIOUS LOCATIONS	NA	0.00	0.00	0.00	TRAFFIC SYSTEMS	1,086	114	0	1,200
М	HSIP 0.00	B219029	STATEWIDE	* VARIOUS LOCATIONS/CENTERLINE	25	12.70	12.70	0.00	SAFETY IMPROVEMENTS	565	59	0	624
2	STP 0.00	P181007	CRESTON JUNCTION TO BAGGS	I-80 JUNCTION SOUTH STRUCTURE NO. CLL	18	0.00	10.00	10.00	PAVEMENT REHABILITATION	3,951	415	0	4,366
						FY T	OTAL:	26.34		\$50,230	\$5,221	\$0	\$55.451

Transportation Projects Fiscal Year: 2022

Ιτr	ans Comm						Begin	End				Cost \$	1000	
L	Dist	Proj	ect	General Location	Detail Location	LRS ID	RM	RM	Length	Character of Work	Federal	State	Other	Total
	IV/I	STP-BR 0.00	B222001	TRANSPORTATION DISTRICT 2	STRUCTURE NO. AEE, CZX, CZW, ADA DCE, AJG	25	126.13	126.13	0.00	STRUCTURE REPAIR	4,018	422	0	4,440
	IV/I	STP-BR 0.00	B223006	TRANSPORTATION DISTRICT 3	* STRUCTURE NO. JOI, JBD, APA, CDA	13	102.58	102.58	0.00	STRUCTURE REPAIR	1,941	204	0	2,145
		STP-BR 0.00	B223007	TRANSPORTATION DISTRICT 3	* STRUCTURE NO. FDU, DJG, AMF, FEM, AMM	80	3.45	3.45	0.00	STRUCTURE REPAIR	4,538	477	0	5,015



### **Various County**

**Transportation Projects** 

Fiscal Year: 2022

Tra	ns Comm				Detail Location	LRS ID	Begin	End		Character of Work	Cost \$1000			
	Dist	Proje	ect	General Location			RM	RM	Length		Federal	State	Other	Total
	1//1	STP-BR 0.00	B224002	TRANSPORTATION DISTRICT 4	STRUCTURE NO. EOP, BFE, DAL, DAU BIT, BBT, BFR, DAK, BIS, FPA, DGD, CUO, DBD	90	1.79	1.79	0.00	STRUCTURE REPAIR	4,389	461	0	4,850
		STP-BR 0.00	B225003	TRANSPORTATION DISTRICT 5	STRUCTURE NO. CPX, CXK, CXL, CXM, DDC, FJC, CAH	15	16.13	16.13	0.00	STRUCTURE REPAIR	2,434	256	0	2,690
								OTAL:	0.00	_	\$17,320	\$1,820	\$0	\$19,140

**Transportation Projects** 

Fiscal Year: 2023

Trans Comm						Begin	End			Cost \$1000				
Dist	Proje	ect	General Location	Detail Location	LRS ID	RM	RM	Length	Character of Work	Federal	State	Other	Total	
	STP-BR 0.00	B232001	TRANSPORTATION DISTRICT 2	STRUCTURE NO. DCS, DCU, ADG, ADI ADL, BUC, BUD, ACF, DCN, DCT, DCY AKH, AKI, DFE, DFL, FDC, CNW	21	57.62	57.62	0.00	STRUCTURE REPAIR	7,619	801	0	8,420	
	STP-BR 0.00	B233006	TRANSPORTATION DISTRICT 3	* STRUCTURE NO. AOU, AMQ, AMW, BRE, CXW, AOY, ARJ	80	10.68	10.68	0.00	STRUCTURE REPAIR	2,430	255	0	2,685	
	STP-BR 0.00	B233007	TRANSPORTATION DISTRICT 3	* STRUCTURE NO. BOE, BOH, BOO, CVJ, DMA	10	98.17	98.17	0.00	STRUCTURE REPAIR	3,018	317	0	3,335	
	STP-BR 0.00	B234002		STRUCTURE NO. DBJ, DAI, BGO LIM, DIJ, CHL	90	152.02	152.02	0.00	STRUCTURE REPAIR	5,660	595	0	6,255	
	STP-BR 0.00	B235003	TRANSPORTATION DISTRICT 5	STRUCTURE NO. FUV	1502	100.53	100.53	0.00	STRUCTURE REPAIR	2,090	220	0	2,310	
						FY T	OTAL:	0.00		\$20,817	\$2,188	\$0	\$23,005	

Transportation Projects Fiscal Year: 2024

Iт	Trans Comm							Begin	End			_		
	Dist	Project		General Location	Detail Location	LRS ID	RM	RM	Length	Character of Work	Federal	State	Other	Total
		STP-BR 0.00	B241001	TRANSPORTATION DISTRICT 1	* STRUCTURE NO. FQI, FQJ, CID, AYD	80	302.91	302.91	0.00	STRUCTURE REPAIR	2,837	298	0	3,135
		STP-BR 0.00	B242003	TRANSPORTATION DISTRICT 2	* STRUCTURE NO. AIK, CUI, DDE, CZC	508	0.01	0.01	0.00	STRUCTURE REPAIR	3,796	399	0	4,195

## **Various County**

Transportation Projects Fiscal Year: 2024

Trans Comm						Begin	End			Cost \$1000			
Dist	Project		General Location	Detail Location	LRS ID	RM	RM	Length	Character of Work	Federal	State	Other	Total
	STP-BR 0.00	B243002	TRANSPORTATION DISTRICT 3	* STRUCTURE NO. AML, DMC, CVH, FQN, BSE	80	5.91	5.91	0.00	STRUCTURE REPAIR	3,117	328	0	3,445
	STP-BR 0.00	B244004	TRANSPORTATION DISTRICT 4	* STRUCTURE NO. EUI, BFA, CDL, ALY, ALZ, DZZ, EAB, BFB, BGG, BGI, BGL, BGN, BGS, EAA, EAC, BFQ, BGH, BGM, BGT, CBJ, ALI	90	4.19	4.19	0.00	STRUCTURE REPAIR	7,556	794	0	8,350
	STP-BR 0.00	B245005	TRANSPORTATION DISTRICT 5	* STRUCTURE NO. FRY, BYV, DAY, DBQ, CTM, FOK, CJH	30	102.81	102.81	0.00	STRUCTURE REPAIR	2,909	306	0	3,215
7	NHPP 51.60	N341117	WALTMAN TO SHOSHONI	*	34		76.00	24.40	PAVEMENT REHABILITATION	2,715	285	0	3,000

FY TOTAL: 24.40 \$22,930 \$2,410 \$0 \$25,340

## **Various County**

Transportation Projects Fiscal Year: 2019

Trans Comm	Project		Project General Location	Detail Location	LRS ID	Begin RM	End RM	Lanath	Character of Work	Cost \$1000			
Dist										Federal	State	Other	Total
M	SCP 0.00	CP 0.00 B189103 STATEWIDE		VARIOUS LOCATIONS STATEWIDE	NA	0.00	0.00	0.00	SNOW FENCE	0	50	0	50
FY TOTAL:							0.00		\$0	\$50	\$0	\$50	