

WYOMING'S TRANSPORTATION SYSTEM

Supporting the economy and connecting our communities.

STATE TRANSPORTATION IMPROVEMENT PROGRAM 2022-2027

Mission: Provide a safe and effective transportation system.



Purpose



Need public input



Need to know what local agencies are working on



Overview of WYDOT and Proposed STIP



Road Map



WYDOT Overview



STIP Development and Overview



District Projects



Next Steps

Purpose, Mission, Vision & Values

Purpose: Support Wyoming's economy while safely connecting communities and improving the quality of life.

Mission: Provide a safe and effective transportation system.

Vision: Excellence in Transportation

Values: Respect, Integrity, Dedication, Excellence, Safety (RIDES)





WYDOT Overview

 Highways [~6,700 Miles of Roads and 2000 Bridges

District	1	2	3	4	5	Total
Interstate	247	241	187	237	0	912
US Hwys	209	388	550	394	690	2231
State Hwys	403	379	188	279	271	1520
Frontage/Other	272	589	466	341	400	2068
Total (Miles)	1131	1597	1391	1251	1361	6731

District	1	2	3	4	5	Total
On-system	367	469	349	515	261	1961
Off-system	139	195	149	161	200	844
Total (Bridges)	506	664	498	676	461	2805









Wyoming Transportation Fact Book -



Cost Escalation

- Bid item changes we are seeing from 1 to 2 years ago
 - Hot Plant Mix Was \$36-45 Today \$65-75/ton
 - Binder Was \$450 \$600 Today \$900-1000/ton (had reached a high of \$1500/ton)
 - Mob Was 7-9% Today 9-12%
 - Traffic Control Was 3-5% (Structures 6-8%) Today 6-10% (Structures are 12%)
 - Milling Was \$0.75-\$1.00 Today \$1.20 \$3/SY
 - Chip Seal Was \$0.75-1.00 Today \$1.50 -2.00/SY
 - Fencing Was \$2-3 Today \$3.5-5/ft
 - Reinforced Concrete Approach Slabs Was \$200-300 Today \$375-500/SY
 - Box Beam Guardrail Was \$45 Today \$80/ft
 - Structural Steel Was \$2-\$3 /lb, now \$4-\$5/lb
- Increases in federal funding not covering the cost of inflation



Cost Escalation

Past, Present and Future Projects

FY	STIP Amount	Projects let to Contract	\$ Let to Contract
2022	\$336.2M	103	\$368.2M
2023	\$350.2M	Planned = 99 Anticipated = 84	Anticipated = \$372.2M
2024	~\$320M	Planned = 97	

- Delayed approximately \$70M in FY23 to FY24
- Based on current prices, had to either move projects back or reduce scope to account for approximate \$100M over budget in FY24

Infrastructure Investment & Jobs Act (IIJA)

	Total Anticipated Formula Funding for Wyoming*							
FY	Surface Transportation**	Bridges (BFP)	Electric Vehicles (EV)	Aeronautics	Total Federal			
2022	\$341,695,183	\$45,000,000	\$3,963,841	\$50,000,000	\$440,659,024			
2023	\$349,679,812	\$45,000,000	\$5,704,011	\$50,000,000	\$450,383,823			
2024	\$355,407,542	\$45,000,000	\$5,704,011	\$50,000,000	\$456,111,553			
2025	\$362,470,085	\$45,000,000	\$5,704,011	\$50,000,000	\$463,174,096			
2026	\$369,673,879	\$45,000,000	\$5,704,152	\$50,000,000	\$470,378,031			
Total	\$1,778,926,501	\$225,000,000	\$26,780,026	\$250,000,000	\$2,280,706,527			

^{*} State and/or local match required in most instances

Federal vs State Funding

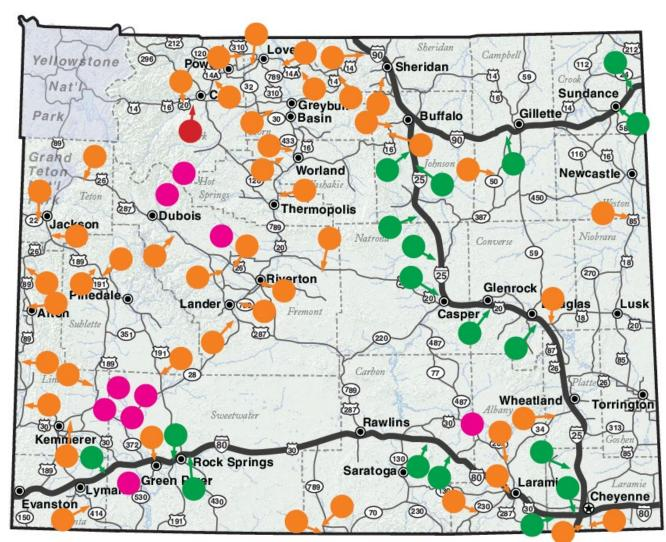
- National Average 70% State / 30% federal
- Wyoming 29% State / 71% Federal

- Generally, \$100M additional funding per year / requires matching funds
- Congress must still appropriate funding for most core programs on a yearly basis
- Discretionary Grants competitive grants creating new and increasing existing funding opportunities requires matching funds which we likely will not have available
- Once federal funds start to become available, the agency will use its Guiding Principles to determine the best use of funds to achieve the maximum benefit to Wyoming

^{**}Construction only not Operations



Construction – Ongoing Projects



- Interstate projects
- Two-lane road projects pilot car paved surface detour
- Two-lane road projects gravel or temporary surface detour
- District wide projects



EV Charging Stations

- NEVI National Electric Vehicle Infrastructure Program
 - Purpose of the program: The electric vehicle infrastructure funding will help EV drivers to have regular access to charging stations. Includes:
 - Acquisition and installation of EV charging infrastructure and traffic control devices and signs.

 - Operation and maintenance of EV charging infrastructure for up to five years.

 Data sharing requirements about EV infrastructure to ensure long-term success of equipment installed under the formula program.
 - Requirements:
 - 50 mile minimum distance between charging stations

 - Charging stations placed a minimum of 1 mile from alternative fuel corridor (I-80, I-25, I-90)
 Minimum of four Direct Current Fast Chargers (DCFC) and 150kW and higher charging capacity in each location
 - Funding is up to 80% federal / 20% matching
 - Once FHWA has approved full build out on the interstates, can look at using remaining NEVI funds on other routes
 - Working on updated NEVI plan Due August 1
- WYDOT NEVI Plan overview
 - No state funds will be used to build or operate stations, the matching funds will be either private or from a local iurisdiction
 - WYDOT has hired a consultant (HDR) to provide technical matter expertise necessary to design, complete, build, monitor, and operate the stations over the NEVI appropriation life cycle With the assistance of the NEVI consultant, WYDOT will issue a series of Requests for Information (RFI) and/or
 - Requests for Proposal (RFP) to bid out construction, maintenance, and operation of stations along alternative fuel corridors.
 - Continue to work on RFI/RFP for charging stations on the alternate fuel corridors No set timeline to have out
 - Waiting to see how other states are approaching the use of the NEVI funds
 Want to minimize risk to department and state on the acquisition and operation of charging stations
 A copy of the plan and approval letter from FHWA can be found our or website at:
 <a href="https://www.dot.state.wy.us/home/planning_projects/zero-emission-vehicles/national-electric-vehicle-infrastructure-mission-vehicles/national-electric-vehicle-infrastructure-mission-vehicles/national-electric-vehicle-infrastructure-mission-vehicles/national-electric-vehicle-infrastructure-mission-vehicles/national-electric-vehicle-infrastructure-mission-vehicles/national-electric-vehicle-infrastructure-mission-vehicles/national-electric-vehicle-infrastructure-mission-vehicles/national-electric-vehicle-infrastructure-mission-vehicles/national-electric-vehicle-infrastructure-mission-vehicles/national-electric-vehicle-infrastructure-mission-vehicles/national-electric-vehicle-infrastructure-mission-vehicles/national-electric-vehicle-infrastructure-mission-vehicles/national-electric-vehicle-infrastructure-mission-vehicles/national-electric-vehicle-infrastructure-mission-vehicles/national-electric-vehicle-infrastructure-mission-vehicles/national-electric-vehicle-infrastructure-mission-vehicles/national-electric-vehicle-infrastructure-mission-vehicles/national-electric-vehicle-infrastructure-mission-vehicle-infrastructure-mission-vehicle-infrastructure-mission-vehicle-infrastructure-mission-vehicle-infrastructure-mission-vehicle-infrastructure-mission-vehicle-infrastructure-mission-vehicle-infrastructure-mission-vehicle-infrastructure-mission-vehicle-infrastructure-mission-vehicle-infrastructure-mission-vehicle-infrastructure-mission-vehicle-infrastructure-mission-vehicle-infrastructure-mission-vehicle-infrastructure-mission-vehicle-infrastructure-mission-missi (nevi)-program.html



Bridge Formula Program (BFP) - Local Projects

- 2022 Infrastructure Investment and Jobs Act (Bipartisan Infrastructure Law) dedicated funding for bridges
 - Replace or rehabilitate bridges in poor condition
 - \$45 million/year for 5 years (\$225 million)
 - Minimum 15% (\$6.75 million/year) to off-system bridges. 100% federal funds on qualifying bridges.
- Planned to address 44 bridges in poor condition
 - Estimated construction costs \$76 million
 - Equates to approximately 45% of funding going to off-system bridges
 - Targets largest and most expensive bridges
 - Allow agency to substitute other <u>poor</u> bridges for replacement in lieu of selected structure
- Have confirmed 32 bridges in the program several others being looked at
- Selected two consultants (HDR & Jacobs) to perform project management and preliminary engineering activities
- Projects will start to be let in FY25, with last projects going out in FY29
- Seeing large increase in unit bridge costs
 - Average has gone from \$175/sf to \$400/SF
 - Will continue to fund the off-system bridges currently in the program



Bridge Formula Program (BFP) - Local Projects

District	County / Town	Feature Intersected	Str Nº	Project Number	Work	Construction FY
1	Carbon Co.	Muddy Creek	DMW	CN06069	Replace	2025
1	Carbon Co.	Rock Creek	DMR	CN06070	Replace	2025
1	Carbon Co.	Four Mile Creek	FPX	CN06071	Replace	2025
1	Carbon Co.	N Platte River	DMK	CN06072	Replace	2026
1	Rawlins	UP RR	CLV	1115901	Rehabilitation	2027
1	Laramie Co.	Lodgepole Creek	DPI	CN02113	Replace	2028

District	County / Town	Feature Intersected	Str №	Project Number	Work	Construction FY
2	Converse Co.	N Platte River	IXD	CN13079	Rehabilitation	2025
2	Converse Co.	Box Elder Creek	DSN	CN13080	Replace	2027
2	Douglas	Antelope Creek	FCI	4809003	Replace	2025
2	Johnson Co.	M Fork Powder River	FNV	CN16025	Replace	2025
2	Natrona Co.	S Fork Powder River	DDK	CN01078	Replace	2029

District	County / Town	Feature Intersected	Str №	Project Number	Work	Construction FY
3	Rock Springs	Bitter Creek	EPH	1684901	Replace	2025
3	State of Wyoming	Big Sandy Creek	MXB	CN23043	Replace	2025
3	Sublette Co.	New Fork River	ENJ	CN23044	Replace	2027
3	Sweetwater Co.	Big Sandy River	ETE	CN04113	Replace	2028
3	Sweetwater Co.	Red Creek	ENX	CN04114	Replace	2028



Bridge Formula Program (BFP) - Local Projects

District	County / Town	Feature Intersected	Str №	Project Number	Work	Construction FY
4	Campbell Co.	N Fork Dead Horse Creek	DVX	CN17055	Replace	2029
4	Crook Co.	Donkey Creek	DWL	CN18065	Replace	2026
4	Sheridan	Little Goose Creek	EAY	2550501	Replace	2025
4	Sheridan Co.	BN RR	ECY	CN03048	Replace	2026
4	Weston Co.	Unnamed Draw	DYL	CN21014	Replace	2027
4	Weston Co.	Beaver Creek	DYK	CN21015	Replace	2027

District	County / Town	Feature Intersected	Str №	Project Number	Work	Construction FY
5	Big Horn Co.	Shoshone River	EJQ	CN09068	Replace	2026
5	Big Horn Co.	Shell Creek	EJC	CN09069	Replace	2026
5	Fremont Co.	Big Wind River	ELJ	CN10114	Replace	2028
5	Fremont Co.	Wyoming Canal	ELX	CN10115	Replace	2028
5	Fremont Co.	Wind River	ELY	CN10113	Replace	2029
5	Park Co.	Greybull River	EHZ	CN11075	Replace	2026
5	Thermopolis	Big Horn River	EFZ	CN15024	Rehabilitation	2025
5	Washakie Co.	E Fork Sand Creek	FMQ	CN20073	Replace	2026
5	Washakie Co.	Big Cottonwood Creek	FMO	CN20072	Replace	2027
5	Worland	Lower Hanover Canal	DLL	1849602	Replace	2027



Grant Opportunities

- \$
- WYDOT web page Transportation Grant opportunities (https://www.dot.state.wy.us/home/business_with_wydot/grants.html)
- Θ

Contains information on grants that can be applied for by local governments

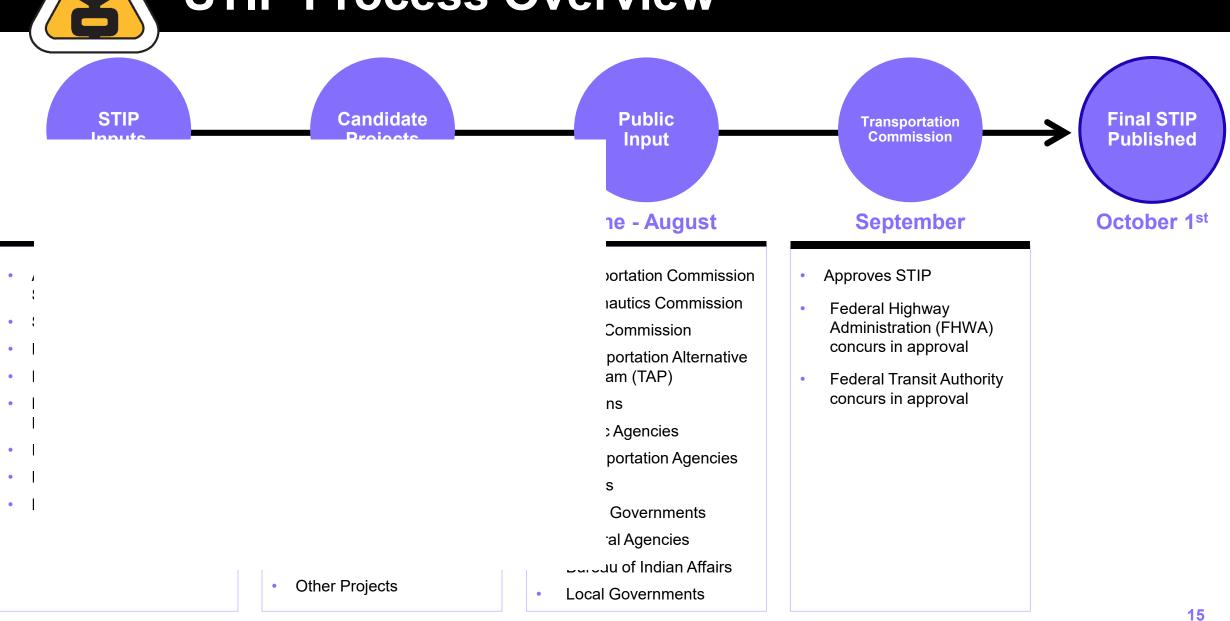
- Competitive federal grants
 - Includes guidance documentation
- Zero emission vehicles
- Highway safety behavioral
- Aeronautics
- Local government transportation programs



Links to additional resources and guidebook on the new infrastructure law.

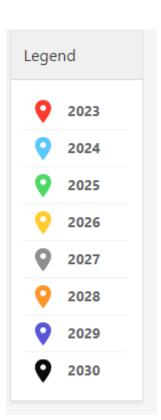


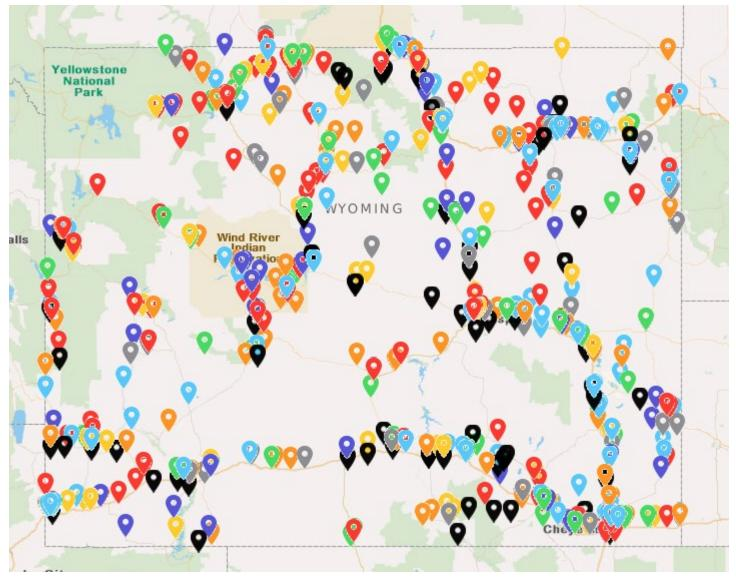
STIP Process Overview





STIP Project Map





To view or add a comment, go to:

https://webapp.dot.state.wy .us/ao/f?p=951:1:1475755 0149257:::



STIP - What is in the document?

Single source of the Department's projects.



Highway Projects – 6 Year Plan



Transit Projects
- 1 year plan



Aeronautic
Projects – 5 year
plan



Public Safety
Communication
s Commission
(PSCC) Projects
– 1 year plan



Capital Improvement Projects – 1 year plan



STIP - What is in the document?

UINTA COUNTY

Key to FY 2023 STIP



Communications



Aeronautics

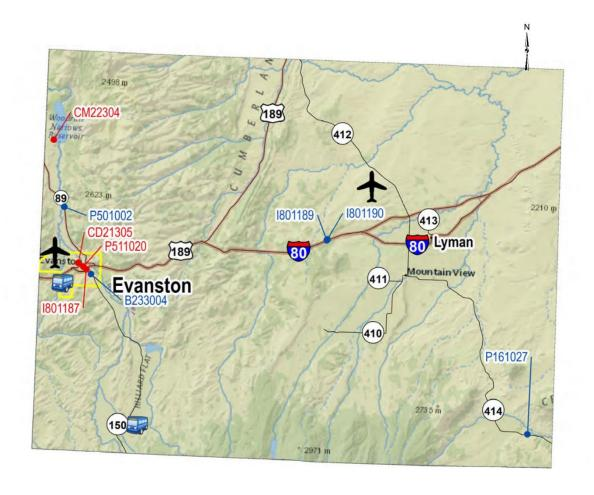


Transit



Urban Boundary







STIP - What is in the document?



Wyoming Department of Transportation 5300 Bishop Blvd Cheyenne, WY 82009

STATE TRANSPORTATION IMPROVEMENT PROJECTS COUNTY TOTAL

WYCN00102SUM

County		Transportation Projects	Communications Projects	Transit Projects	Aeronautics Projects	Total
	2023	\$1,890,000	\$0	\$192,000	\$1,266,000	\$3,348,000
	2024	\$2,639,000	\$0	\$0	\$0	\$2,639,000
Uinta	2025	\$0	\$0	\$0	\$781,000	\$781,000
Unita	2027	\$21,201,000	\$0	\$0	\$333,000	\$21,534,000
	2028	\$8,899,000	\$0	\$0	\$0	\$8,899,000
	Total	\$34,629,000	\$0	\$192,000	\$2,380,000	\$37,201,000



District 3 STIP 2023-2029

John Eddins, district engineer

Peter Stinchcomb, district construction engineer

Damon Newsome, resident engineer



Current Local Projects



Annual various locations

Bridge rehabs

Crack seals

Chip seals

Contract patch

Wyolink towers



1801187 Front Street exit

- Interchange signal
- ADA upgrades

2100023 WYO 150 South

- Mile marker 2.5-13
- Hot in place recycle and bridge rehab





B233008 District bridge rehab

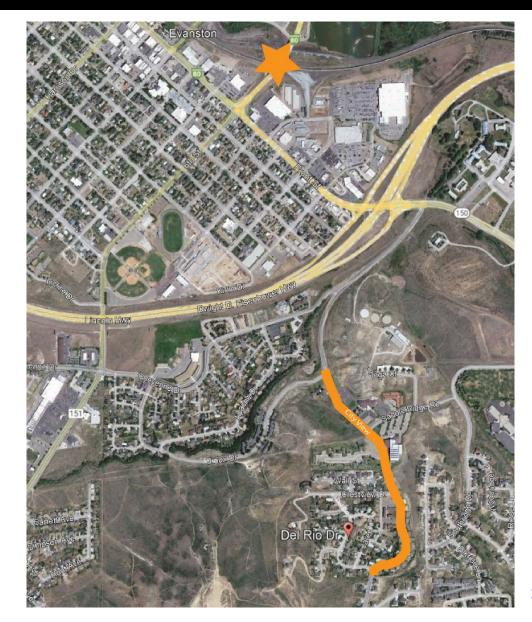
- US 89 & Front Street overpass
- bridge rehabilitation

P511020 6th Street overpass

Bridge enhancements
Decorative railing

B233004 Evanston Streets

- City View Dr., Sioux Dr., Del Rio Dr.
- Reconstruction





- **B243002** District bridge rehabilitation
 - Various district locations
 - Includes WYO 414 Smith's Fork bridge
 - Includes I-80 bridges--milepost 5.91 (east and westbound)--that go over the railroad and Bear River.







- B273010 District concrete rehab
 - I-80 mileposts 14-28
 - Slab replacement and lifting
- B263016 Evanston streets
 - Various locations, signal upgrades
- B263005 District bridge replace
 - I-80 mileposts 12.65, 16.87 & 23.91 east and west
 - Structure replacements









- 1801189 Lyman West I
 - I-80 mile marker 28-34
 - Eastbound lanes
 - Mill, overlay
 - & wearing course
- **I801190** Lyman West II
 - I-80 mile marker 28-34
 - Westbound lanes
 - Mill, overlay
 - & wearing course





- B263011 District concrete rehab
 - Various locations, I-80 mile marker 0-14
 - Slab replacement, lifting

- B273006 District bridge replacements
 - I-80 Bridger Valley exit 34 bridges
 - Replacement
- B283005 District bridge replacements
 - I-80 Evanston marginal bridges mile marker 4.5
 - replacement







- I801191 Lyman West Section 2
 - Interstate 80 mile marker 34-40
 - Eastbound and westbound lanes
 - Mill, overlay, and wearing course

- P161027 Sweetwater County West
 - WYO 414 Mountain View to Lonetree
 - mile marker 120-130
 - Mill, level and overlay
 - bridge work (Henry's Fork bridge)

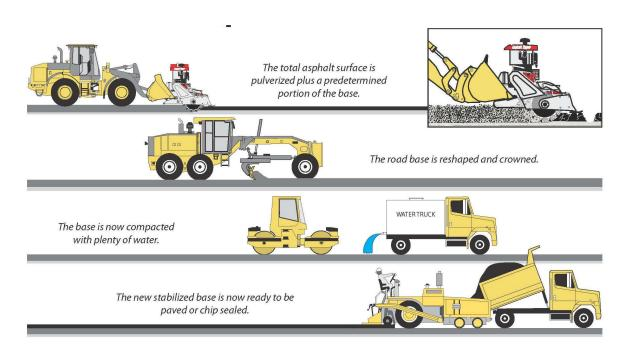






Future/delayed Local Projects

- P501002 Evanston to Utah, Bear River Section
 - WYO 150 mile marker 1-12
 - Bear River section
 - Full depth reclamation, overlay, & chip seal







Next Steps

For the general public...



Provide comments virtually



Provide feedback

- On current and upcoming projects
- What are we missing Safety, mobility, congestion, etc.
- What would you like to see in the STIP document?
- What is the best way to present information?

The WYDOT Statewide Transportation Improvement Program (STIP) information is available on our web site and comments can be made online at the link below.

(Interactive map to show projects and provide comments)

Comments can be submitted at https://www.dot.state.wy.us/STIP



Contacts

Local Governments



Contact WYDOT to learn about opportunities for:

- Funding
- Construction partnerships
- Supply purchases



Provide comments virtually at: https://www.dot.state.wy.us/STIP



Provide feedback

- Upcoming projects
- Developments

John Eddins, District Engineer

(307) 352-3000 | john.eddins1@wyo.gov

Mark Gillett, Chief Engineer

(307) 777-4484 | Mark. Gillett@wyo.gov

Keith Fulton, Assistant Chief Engineer – Engineering and Planning (307) 777-4484 | Keith.Fulton@wyo.gov

Tom Dehoff, Assistant Chief Engineer – Operations (307) 777-4484 | <u>Tom.Dehoff@wyo.gov</u>

Sara B. Janes Ellis, Local Government Coordinator (307) 777-4438 | Sara. Ellis@wyo.gov