

WYOMING'S TRANSPORTATION SYSTEM

Supporting the economy and connecting our communities.

STATE TRANSPORTATION IMPROVEMENT PROGRAM 2024-2029

Pete Hallsten

peter.hallsten@wyo.gov

307-568-3400



Purpose



Need public input



Need to know what local agencies are working on



Overview of WYDOT and Proposed STIP



Road Map



WYDOT Overview



STIP Development and Overview



District Projects



Next Steps

Purpose, Mission, Vision & Values

Purpose: Support Wyoming's economy while safely connecting communities and improving the quality of life.

Mission: Provide a safe and effective transportation system.

Vision: Excellence in Transportation

Values: Respect, Integrity, Dedication, Excellence, Safety (RIDES)





WYDOT Overview

• Highways: 6,731 Miles of Roads; and 2,805 Bridges

District	1	2	3	4	5	Total
Interstate	247	241	187	237	0	912
US Highways	209	388	550	394	690	2231
State Highways	403	379	188	279	271	1520
Frontage/Other	272	589	466	341	400	2068
Total (Miles)	1131	1597	1391	1251	1361	6731

District	1	2	3	4	5	Total
On-system	367	469	349	515	261	1961
Off-system	139	195	149	161	200	844
Total (Bridges)	506	664	498	676	461	2805









Wyoming Transportation Fact Book -



Cost Escalation

Bid item changes we are seeing from 1 to 2 years ago:

- Hot Plant Mix Was \$36-45 Today \$65-75/ton
- Binder Was \$450-600 Today \$900-1,000/ton (reached a high of \$1,500/ton)
- Mobilization Was 7-9% Today 9-12%
- Traffic Control Was 3-5% (Structures 6-8%) Today 6-10% (Structures are 12%)
- Milling Was \$0.75-\$1.00 Today \$1.20-3/SY
- Chip Seal Was \$0.75-1.00 Today \$1.50-2/SY
- Fencing Was \$2-3 Today \$3.5-5/ft
- Reinforced Concrete Approach Slabs Was \$200-300 Today \$375-500/SY
- Box Beam Guardrail Was \$45 Today \$80/ft
- Structural Steel Was \$2-3/lb, now \$4-5/lb

Bottom line: Increases in federal funding not covering the cost of inflation



Cost Escalation

Past, Present and Future Projects

FY	STIP Amount	Projects let to Contract	\$ Let to Contract
2022	\$336.2M	103	\$368.2M
2023	\$350.2M	Planned = 99 Anticipated = 84	Anticipated = \$372.2M
2024	~\$320M	Planned = 97	

- Delayed approximately \$70M in FY23 to FY24
- Based on current prices, had to either move projects back or reduce scope to account for approximate \$100M over budget in FY24

Infrastructure Investment & Jobs Act (IIJA)

	Total Anticipated Formula Funding for Wyoming*									
FY	Surface Transportation**	Bridges (BFP)	Electric Vehicles (EV)	Aeronautics	Total Federal					
2022	\$341,695,183	\$45,000,000	\$3,963,841	\$50,000,000	\$440,659,024					
2023	\$349,679,812	\$45,000,000	\$5,704,011	\$50,000,000	\$450,383,823					
2024	\$355,407,542	\$45,000,000	\$5,704,011	\$50,000,000	\$456,111,553					
2025	\$362,470,085	\$45,000,000	\$5,704,011	\$50,000,000	\$463,174,096					
2026	\$369,673,879	\$45,000,000	\$5,704,152	\$50,000,000	\$470,378,031					
Total	\$1,778,926,501	\$225,000,000	\$26,780,026	\$250,000,000	\$2,280,706,527					

^{*} State and/or local match required in most instances

Federal vs State Funding

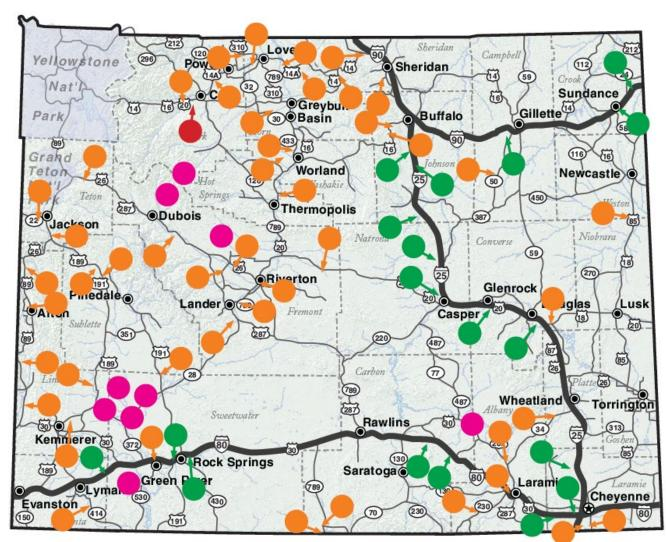
- National Average 70% State / 30% federal
- Wyoming 29% State / 71% Federal

- Generally, \$100M additional funding per year / requires matching funds
- Congress must still appropriate funding for most core programs on a yearly basis
- Discretionary Grants competitive grants creating new and increasing existing funding opportunities requires matching funds which we likely will not have available
- Once federal funds start to become available, the agency will use its Guiding Principles to determine the best use of funds to achieve the maximum benefit to Wyoming

^{**}Construction only not Operations



Construction – Ongoing Projects



- Interstate projects
- Two-lane road projects pilot car paved surface detour
- Two-lane road projects gravel or temporary surface detour
- District wide projects



EV Charging Stations

- NEVI National Electric Vehicle Infrastructure Program
 - Purpose of the program: The electric vehicle infrastructure funding will help EV drivers to have regular access to charging stations. Includes:
 - Acquisition and installation of EV charging infrastructure and traffic control devices and signs.

 - Operation and maintenance of EV charging infrastructure for up to five years.

 Data sharing requirements about EV infrastructure to ensure long-term success of equipment installed under the formula program.
 - Requirements:
 - 50 mile minimum distance between charging stations

 - Charging stations placed a minimum of 1 mile from alternative fuel corridor (I-80, I-25, I-90)
 Minimum of four Direct Current Fast Chargers (DCFC) and 150kW and higher charging capacity in each location
 - Funding is up to 80% federal / 20% matching
 - Once FHWA has approved full build out on the interstates, can look at using remaining NEVI funds on other routes
 - Working on updated NEVI plan Due August 1
- WYDOT NEVI Plan overview
 - No state funds will be used to build or operate stations, the matching funds will be either private or from a local iurisdiction
 - WYDOT has hired a consultant (HDR) to provide technical matter expertise necessary to design, complete, build, monitor, and operate the stations over the NEVI appropriation life cycle With the assistance of the NEVI consultant, WYDOT will issue a series of Requests for Information (RFI) and/or
 - Requests for Proposal (RFP) to bid out construction, maintenance, and operation of stations along alternative fuel corridors.
 - Continue to work on RFI/RFP for charging stations on the alternate fuel corridors No set timeline to have out
 - Waiting to see how other states are approaching the use of the NEVI funds
 Want to minimize risk to department and state on the acquisition and operation of charging stations
 A copy of the plan and approval letter from FHWA can be found our or website at:
 <a href="https://www.dot.state.wy.us/home/planning_projects/zero-emission-vehicles/national-electric-vehicle-infrastructure-mission-vehicles/national-electric-vehicle-infrastructure-mission-vehicles/national-electric-vehicle-infrastructure-mission-vehicles/national-electric-vehicle-infrastructure-mission-vehicles/national-electric-vehicle-infrastructure-mission-vehicles/national-electric-vehicle-infrastructure-mission-vehicles/national-electric-vehicle-infrastructure-mission-vehicles/national-electric-vehicle-infrastructure-mission-vehicles/national-electric-vehicle-infrastructure-mission-vehicles/national-electric-vehicle-infrastructure-mission-vehicles/national-electric-vehicle-infrastructure-mission-vehicles/national-electric-vehicle-infrastructure-mission-vehicles/national-electric-vehicle-infrastructure-mission-vehicles/national-electric-vehicle-infrastructure-mission-vehicles/national-electric-vehicle-infrastructure-mission-vehicles/national-electric-vehicle-infrastructure-mission-vehicles/national-electric-vehicle-infrastructure-mission-vehicles/national-electric-vehicle-infrastructure-mission-vehicle-infrastructure-mission-vehicle-infrastructure-mission-vehicle-infrastructure-mission-vehicle-infrastructure-mission-vehicle-infrastructure-mission-vehicle-infrastructure-mission-vehicle-infrastructure-mission-vehicle-infrastructure-mission-vehicle-infrastructure-mission-vehicle-infrastructure-mission-vehicle-infrastructure-mission-vehicle-infrastructure-mission-vehicle-infrastructure-mission-vehicle-infrastructure-mission-vehicle-infrastructure-mission-missi (nevi)-program.html



Bridge Formula Program (BFP) - Local Projects

- 2022 Infrastructure Investment and Jobs Act (Bipartisan Infrastructure Law) dedicated funding for bridges
 - Replace or rehabilitate bridges in poor condition
 - \$45 million/year for 5 years (\$225 million)
 - Minimum 15% (\$6.75 million/year) to off-system bridges. 100% federal funds on qualifying bridges.
- Planned to address 44 bridges in poor condition
 - Estimated construction costs \$76 million
 - Equates to approximately 45% of funding going to off-system bridges
 - Targets largest and most expensive bridges
 - Allow agency to substitute other <u>poor</u> bridges for replacement in lieu of selected structure
- Have confirmed 32 bridges in the program several others being looked at
- Selected two consultants (HDR & Jacobs) to perform project management and preliminary engineering activities
- Projects will start to be let in FY25, with last projects going out in FY29
- Seeing large increase in unit bridge costs
 - Average has gone from \$175/sf to \$400/SF
 - Will continue to fund the off-system bridges currently in the program



Bridge Formula Program (BFP) - Local Projects

District	County / Town	Feature Intersected	Str Nº	Project Number	Work	Construction FY
1	Carbon Co.	Muddy Creek	DMW	CN06069	Replace	2025
1	Carbon Co.	Rock Creek	DMR	CN06070	Replace	2025
1	Carbon Co.	Four Mile Creek	FPX	CN06071	Replace	2025
1	Carbon Co.	N Platte River	DMK	CN06072	Replace	2026
1	Rawlins	UP RR	CLV	1115901	Rehabilitation	2027
1	Laramie Co.	Lodgepole Creek	DPI	CN02113	Replace	2028

District	County / Town	Feature Intersected	Str №	Project Number	Work	Construction FY
2	Converse Co.	N Platte River	IXD	CN13079	Rehabilitation	2025
2	Converse Co.	Box Elder Creek	DSN	CN13080	Replace	2027
2	Douglas	Antelope Creek	FCI	4809003	Replace	2025
2	Johnson Co.	M Fork Powder River	FNV	CN16025	Replace	2025
2	Natrona Co.	S Fork Powder River	DDK	CN01078	Replace	2029

District	County / Town	Feature Intersected	Str №	Project Number	Work	Construction FY
3	Rock Springs	Bitter Creek	EPH	1684901	Replace	2025
3	State of Wyoming	Big Sandy Creek	MXB	CN23043	Replace	2025
3	Sublette Co.	New Fork River	ENJ	CN23044	Replace	2027
3	Sweetwater Co.	Big Sandy River	ETE	CN04113	Replace	2028
3	Sweetwater Co.	Red Creek	ENX	CN04114	Replace	2028



Bridge Formula Program (BFP) - Local Projects

District	County / Town	Feature Intersected	Str №	Project Number	Work	Construction FY
4	Campbell Co.	N Fork Dead Horse Creek	DVX	CN17055	Replace	2029
4	Crook Co.	Donkey Creek	DWL	CN18065	Replace	2026
4	Sheridan	Little Goose Creek	EAY	2550501	Replace	2025
4	Sheridan Co.	BN RR	ECY	CN03048	Replace	2026
4	Weston Co.	Unnamed Draw	DYL	CN21014	Replace	2027
4	Weston Co.	Beaver Creek	DYK	CN21015	Replace	2027

District	County / Town	Feature Intersected	Str №	Project Number	Work	Construction FY
5	Big Horn Co.	Shoshone River	EJQ	CN09068	Replace	2026
5	Big Horn Co.	Shell Creek	EJC	CN09069	Replace	2026
5	Fremont Co.	Big Wind River	ELJ	CN10114	Replace	2028
5	Fremont Co.	Wyoming Canal	ELX	CN10115	Replace	2028
5	Fremont Co.	Wind River	ELY	CN10113	Replace	2029
5	Park Co.	Greybull River	EHZ	CN11075	Replace	2026
5	Thermopolis	Big Horn River	EFZ	CN15024	Rehabilitation	2025
5	Washakie Co.	E Fork Sand Creek	FMQ	CN20073	Replace	2026
5	Washakie Co.	Big Cottonwood Creek	FMO	CN20072	Replace	2027
5	Worland	Lower Hanover Canal	DLL	1849602	Replace	2027



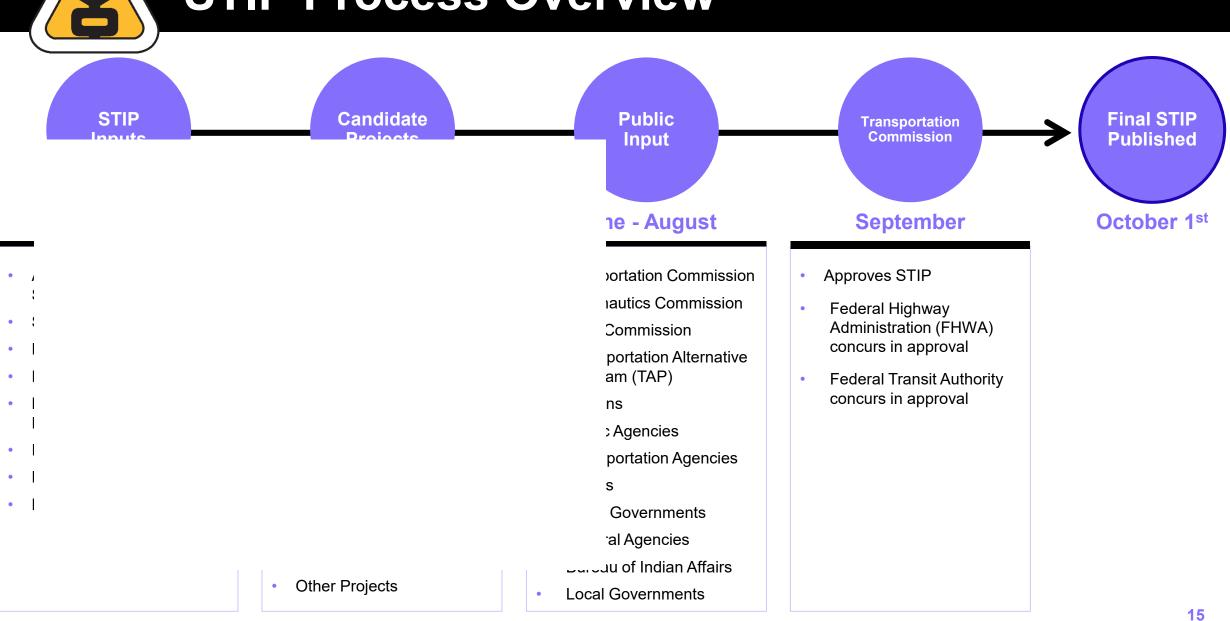
Grant Opportunities

- WYDOT web page transportation grant opportunities (https://www.dot.state.wy.us/home/business_with_wydot/grants.html)
 - Contains information on grants that can be applied for by local governments
 - Competitive federal grants
 - Includes guidance documentation
 - Zero emission vehicles
 - Highway safety behavioral
 - Aeronautics
 - Local government transportation programs

Links to additional resources and guidebook on the new infrastructure law.

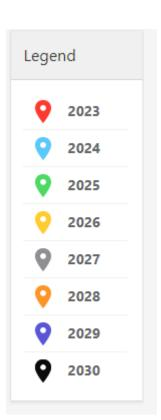


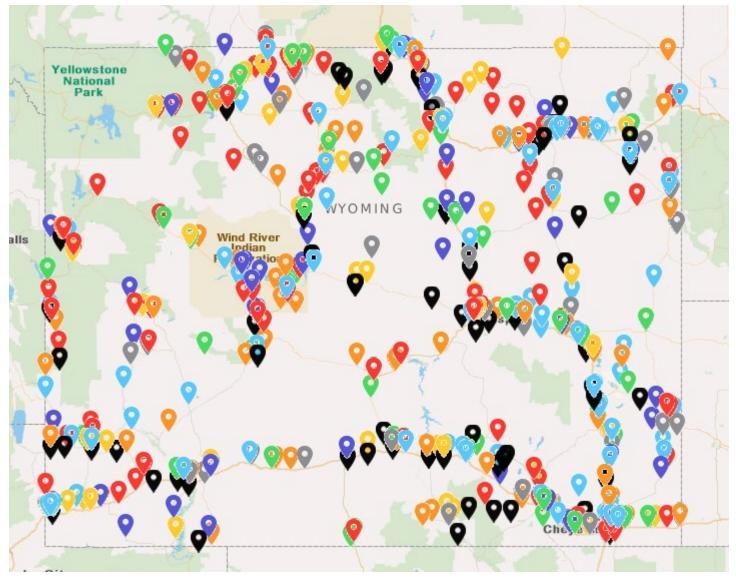
STIP Process Overview





STIP Project Map





To view or add a comment, go to:

https://webapp.dot.state.wy .us/ao/f?p=951:1:1475755 0149257:::



Single source of the Department's projects.



Highway Projects – 6 Year Plan



Transit Projects
- 1 year plan



Aeronautic
Projects – 5 year
plan



Public Safety
Communication
s Commission
(PSCC) Projects
– 1 year plan



Capital Improvement Projects – 1 year plan



Big Horn County

Key to FY 2023 STIP

2023

Future



Communications



Aeronautics



Transit



Capital Improvement



Urban Boundary Inset







Big Horn County

Transportation Projects

Trans		1 Tojooto									Cost \$1,000			
Comm	Pro	oject	General Location Detail Location	Begin RM	End RM	Length	Character of Work	PE FY	PE	CE & CON	TOTAL	FED	ST	отн
5	STP-CR	CN09065	BIG HORN COUNTY COUNTY ROAD 16 1/2/GEORGIA PACIFIC ROAD	0.00	8.12	8.12	RECONSTRUCTION	2021	410	6,214	6,624	5,630	0	994
5	NHPP	N345109	DEAVER TO MONTANA MONTANA STATE LINE/FRANNIE US 310/WY 789	249.42	257.03	7.61	PAVEMENT REHABILITATION	2020	100	2,769	2,870	2,596	273	0
5	STP	P292005	GARLAND TO BYRON SIDON CANAL/US 14A	33.76	38.00	4.24	PAVEMENT REHABILITATION	2020	100	2,020	2,120	1,918	202	0
5	STP		LOVELL TO BURGESS JUNCTION LOVELL EAST/US 14A	46.71	55.42	8.71	PAVEMENT REHABILITATION	2021	218	5,326	5,544	5,017	527	0
5	HSIP	P351033	LOVELL TO BURGESS JUNCTION US 14A/WARNING SYSTEM	68.50	68.50	0.00	SAFETY IMPROVEMENTS	2021	8	75	84	75	8	0
FY TOTAL: 28.68 \$836 \$16,404 \$17,242 \$15,236 \$1,010							\$1,010	\$994						

Fiscal Year: 2023





Wyoming Department of Transportation 5300 Bishop Blvd Cheyenne, WY 82009

STATE TRANSPORTATION IMPROVEMENT PROJECTS COUNTY TOTAL

WYCN00102SUM

County		Transportation Projects	Communications Projects	Transit Projects	Aeronautics Projects	Total
	2023	\$17,242,000	\$0	\$244,000	\$1,350,000	\$18,836,000
	2024	\$11,428,000	\$0	\$0	\$0	\$11,428,000
	2025	\$0	\$0	\$0	\$3,278,000	\$3,278,000
Big Horn	2026	\$5,490,000	\$0	\$0	\$4,356,000	\$9,846,000
	2027	\$15,964,000	\$0	\$0	\$1,330,000	\$17,294,000
	2028	\$5,485,000	\$0	\$0	\$0	\$5,485,000
	Total	\$55,609,000	\$0	\$244,000	\$10,314,000	\$66,167,000



District 5 STIP 2024-2029

Randy Merritt, District Construction Engineer



Local projects – US14 slide, July 2023





Local projects – Byron project concludes





Local projects – US14A warning sign



US14A warning sign, spring 2023



Local Projects – Maintenance crews battle snow



US14A, April 2023





Next Steps



Contact WYDOT to learn about:

- What we do
- Funding
- Construction Projects
- Opportunities for partnerships



Visit on-line STIP page

https://www.dot.state.wy.us/STIP See meeting schedules and presentations



Provide feedback

- On current and upcoming projects
- What are we missing Safety, mobility, congestion, etc.
- What would you like to see in the STIP document?
- What is the best way to present information?

Headquarters Contacts

Mark Gillett, Chief Engineer (307) 777-4484 | Mark. Gillett@wyo.gov

Keith Fulton, Assistant Chief Engineer – Engineering and Planning (307) 777-4484 | Keith.Fulton@wyo.gov

Tom DeHoff, Assistant Chief Engineer – Operations (307) 777-4484 | Tom.Dehoff@wyo.gov

Sara B. Janes Ellis, Local Government Coordinator (307) 777-4438 | Sara. Ellis@wyo.gov

John Davis, *Management Services Manager – grant information* (307) 777-4158 | John.Davis@wyo.gov



You're invited! District 5 STIP Meetings - '23

- July 18, Big Horn County STIP Meeting, Basin, 10 a.m.
- July 18, Park County STIP Meeting, Cody, 2 p.m.
- August 8, Fremont County STIP Meeting, Lander, 11 a.m.
- August 15, Washakie County STIP Meeting, Worland, 11 a.m.
- August 15, Hot Springs County STIP Meeting, Thermopolis, 3 p.m.

On the Web:

dot.state.wy.us/STIP



WYOMING'S TRANSPORTATION SYSTEM

Supporting the economy and connecting our communities.

STATE TRANSPORTATION IMPROVEMENT PROGRAM 2024-2029

Pete Hallsten

peter.hallsten@wyo.gov

307-568-3400