

Supporting the economy and connecting our communities.

STATE TRANSPORTATION IMPROVEMENT PROGRAM 2024-2029

Mark Ayen – District Engineer

Mark.ayen@wyo.gov

307-473-3200



Purpose







Need public input Need to know what local agencies are working on Overview of WYDOT and Proposed STIP



Road Map



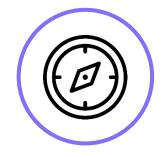
WYDOT Overview



STIP Development and Overview



District Projects



Next Steps



Purpose, Mission, Vision & Values

Purpose: Support Wyoming's economy while safely connecting communities and improving the quality of life.

Mission: Provide a safe and effective transportation system.

Vision: Excellence in Transportation

Values: Respect, Integrity, Dedication, Excellence, Safety (RIDES)

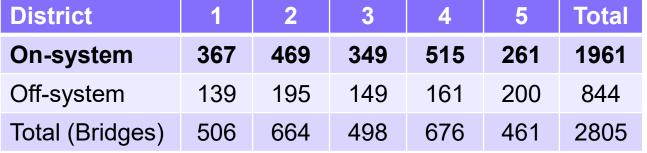




WYDOT Overview

Highways [~6,700 Miles of Roads and 2000 Bridges

District	1	2	3	4	5	Total
Interstate	247	241	187	237	0	912
US Hwys	209	388	550	394	690	2231
State Hwys	403	379	188	279	271	1520
Frontage/Other	272	589	466	341	400	2068
Total (Miles)	1131	1597	1391	1251	1361	6731
District	4	2	2	Λ	5 7	Total







Wyoming Transportation Fact Book -

https://www.dot.state.wy.us/home/administration/strategic_performance/fact_book.html



Cost Escalation

- Bid item changes we are seeing from 1 to 2 years ago
 - Hot Plant Mix Was \$36-45 Today \$65-75/ton
 - Binder Was \$450 \$600 Today \$900-1000/ton (had reached a high of \$1500/ton)
 - Mob Was 7-9% Today 9-12%
 - Traffic Control Was 3-5% (Structures 6-8%) Today 6-10% (Structures are 12%)
 - Milling Was \$0.75-\$1.00 Today \$1.20 \$3/SY
 - Chip Seal Was \$0.75-1.00 Today \$1.50 -2.00/SY
 - Fencing Was \$2-3 Today \$3.5-5/ft
 - Reinforced Concrete Approach Slabs Was \$200-300 Today \$375-500/SY
 - Box Beam Guardrail Was \$45 Today \$80/ft
 - Structural Steel Was \$2-\$3 /lb, now \$4-\$5/lb
- Increases in federal funding not covering the cost of inflation



Cost Escalation

• Past, Present and Future Projects

FY	STIP Amount	Projects let to Contract	\$ Let to Contract
2022	\$336.2M	103	\$368.2M
2023	\$350.2M	Planned = 99 Anticipated = 84	Anticipated = \$372.2M
2024	~\$320M	Planned = 97	

- Delayed approximately \$70M in FY23 to FY24
- Based on current prices, had to either move projects back or reduce scope to account for approximate \$100M over budget in FY24



Infrastructure Investment & Jobs Act (IIJA)

	Total Anticipated Formula Funding for Wyoming*					
	Surface Trepepertation**	Dridges (DED)	\Box	Acropoution	Total Cadaral	
FY	Surface Transportation**	Bridges (BFP)	Electric Vehicles (EV)	Aeronautics	Total Federal	
2022	\$341,695,183	\$45,000,000	\$3,963,841	\$50,000,000	\$440,659,024	
2023	\$349,679,812	\$45,000,000	\$5,704,011	\$50,000,000	\$450,383,823	
2024	\$355,407,542	\$45,000,000	\$5,704,011	\$50,000,000	\$456,111,553	
2025	\$362,470,085	\$45,000,000	\$5,704,011	\$50,000,000	\$463,174,096	
2026	\$369,673,879	\$45,000,000	\$5,704,152	\$50,000,000	\$470,378,031	
Total	\$1,778,926,501	\$225,000,000	\$26,780,026	\$250,000,000	\$2,280,706,527	

* State and/or local match required in most instances **Construction only not Operations

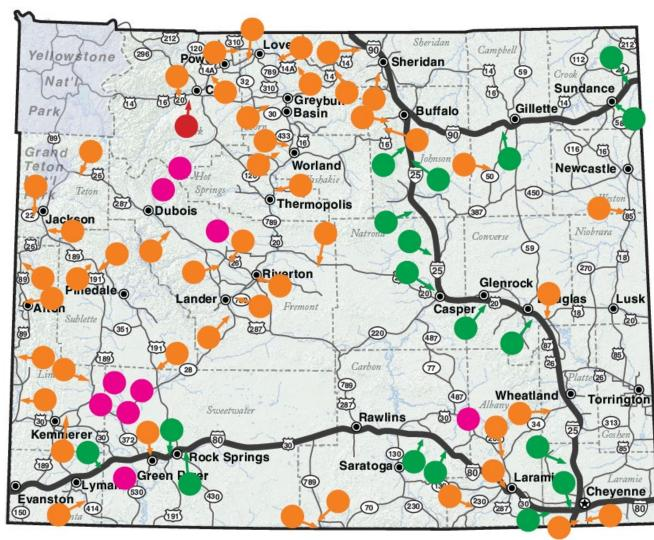
- Generally, **\$100M additional funding per year / requires matching funds**
- Congress must still appropriate funding for most core programs on a yearly basis
- Discretionary Grants competitive grants creating new and increasing existing funding opportunities requires matching funds which we likely will not have available
- Once federal funds start to become available, the agency will use its Guiding Principles to determine the best use of funds to achieve the maximum benefit to Wyoming

Federal vs State Funding

- National Average 70% State / 30% federal
- Wyoming 29% State / 71% Federal



Construction – Ongoing Projects



Interstate projects

- Two-lane road projects pilot car paved surface detour
- Two-lane road projects gravel or temporary surface detour
- District wide projects

EV Charging Stations

- NEVI National Electric Vehicle Infrastructure Program
 - Purpose of the program: The electric vehicle infrastructure funding will help EV drivers to have regular access to charging stations. Includes:
 - Acquisition and installation of EV charging infrastructure and traffic control devices and signs.

 - Operation and maintenance of EV charging infrastructure for up to five years. Data sharing requirements about EV infrastructure to ensure long-term success of equipment installed under the formula program.
 - Requirements:
 - 50 mile minimum distance between charging stations

 - Charging stations placed a minimum of 1 mile from alternative fuel corridor (I-80, I-25, I-90) Minimum of four Direct Current Fast Chargers (DCFC) and 150kW and higher charging capacity in each location ٠
 - Funding is up to 80% federal / 20% matching •
 - Once FHWA has approved full build out on the interstates, can look at using remaining NEVI funds on other routes
 - Working on updated NEVI plan Due August 1
- WYDOT NEVI Plan overview
 - No state funds will be used to build or operate stations, the matching funds will be either private or from a local jurisdiction
 - WYDOT has hired a consultant (HDR) to provide technical matter expertise necessary to design, complete, build, monitor, and operate the stations over the NEVI appropriation life cycle With the assistance of the NEVI consultant, WYDOT will issue a series of Requests for Information (RFI) and/or •
 - ٠ Requests for Proposal (RFP) to bid out construction, maintenance, and operation of stations along alternative fuel corridors.
 - Continue to work on RFI/RFP for charging stations on the alternate fuel corridors No set timeline to have out
 - Waiting to see how other states are approaching the use of the NEVI funds
 Want to minimize risk to department and state on the acquisition and operation of charging stations
 A copy of the plan and approval letter from FHWA can be found our or website at: https://www.dot.state.wy.us/home/planning_projects/zero-emission-vehicles/national-electric-vehicle-infrastructure-(nevi)-program.html



Bridge Formula Program (BFP) - Local Projects

- 2022 Infrastructure Investment and Jobs Act (Bipartisan Infrastructure Law) dedicated funding for bridges
 - Replace or rehabilitate bridges in poor condition
 - \$45 million/year for 5 years (\$225 million)
 - Minimum 15% (\$6.75 million/year) to off-system bridges. 100% federal funds on qualifying bridges
- Planned to address 44 bridges in poor condition
 - Estimated construction costs \$76 million
 - Equates to approximately 45% of funding going to off-system bridges
 - Targets largest and most expensive bridges
 - Allow agency to substitute other *poor* bridges for replacement in lieu of selected structure
- Have confirmed 32 bridges in the program several others being looked at
- Selected two consultants (HDR & Jacobs) to perform project management and preliminary engineering activities
- Projects will start to be let in FY25, with last projects going out in FY29
- Seeing large increase in unit bridge costs
 - Average has gone from \$175/sf to \$400/SF
 - Will continue to fund the off-system bridges currently in the program



Bridge Formula Program (BFP) - Local Projects

District	County / Town	Feature Intersected	Str №	Project Number	Work	Construction FY
1	Carbon Co.	Muddy Creek	DMW	CN06069	Replace	2025
1	Carbon Co.	Rock Creek	DMR	CN06070	Replace	2025
1	Carbon Co.	Four Mile Creek	FPX	CN06071	Replace	2025
1	Carbon Co.	N Platte River	DMK	CN06072	Replace	2026
1	Rawlins	UP RR	CLV	1115901	Rehabilitation	2027
1	Laramie Co.	Lodgepole Creek	DPI	CN02113	Replace	2028

District	County / Town	Feature Intersected	Str №	Project Number	Work	Construction FY
2	Converse Co.	N Platte River	IXD	CN13079	Rehabilitation	2025
2	Converse Co.	Box Elder Creek	DSN	CN13080	Replace	2027
2	Douglas	Antelope Creek	FCI	4809003	Replace	2025
2	Johnson Co.	M Fork Powder River	FNV	CN16025	Replace	2025
2	Natrona Co.	S Fork Powder River	DDK	CN01078	Replace	2029

District	County / Town	Feature Intersected	Str №	Project Number	Work	Construction FY
3	Rock Springs	Bitter Creek	EPH	1684901	Replace	2025
3	State of Wyoming	Big Sandy Creek	MXB	CN23043	Replace	2025
3	Sublette Co.	New Fork River	ENJ	CN23044	Replace	2027
3	Sweetwater Co.	Big Sandy River	ETE	CN04113	Replace	2028
3	Sweetwater Co.	Red Creek	ENX	CN04114	Replace	2028



Bridge Formula Program (BFP) - Local Projects

District	County / Town	Feature Intersected	Str №	Project Number	Work	Construction FY
4	Campbell Co.	N Fork Dead Horse Creek	DVX	CN17055	Replace	2029
4	Crook Co.	Donkey Creek	DWL	CN18065	Replace	2026
4	Sheridan	Little Goose Creek	EAY	2550501	Replace	2025
4	Sheridan Co.	BN RR	ECY	CN03048	Replace	2026
4	Weston Co.	Unnamed Draw	DYL	CN21014	Replace	2027
4	Weston Co.	Beaver Creek	DYK	CN21015	Replace	2027

District	County / Town	Feature Intersected	Str №	Project Number	Work	Construction FY
5	Big Horn Co.	Shoshone River	EJQ	CN09068	Replace	2026
5	Big Horn Co.	Shell Creek	EJC	CN09069	Replace	2026
5	Fremont Co.	Big Wind River	ELJ	CN10114	Replace	2028
5	Fremont Co.	Wyoming Canal	ELX	CN10115	Replace	2028
5	Fremont Co.	Wind River	ELY	CN10113	Replace	2029
5	Park Co.	Greybull River	EHZ	CN11075	Replace	2026
5	Thermopolis	Big Horn River	EFZ	CN15024	Rehabilitation	2025
5	Washakie Co.	E Fork Sand Creek	FMQ	CN20073	Replace	2026
5	Washakie Co.	Big Cottonwood Creek	FMO	CN20072	Replace	2027
5	Worland	Lower Hanover Canal	DLL	1849602	Replace	2027



Grant Opportunities

\$
Ψ

WYDOT web page – Transportation Grant opportunities (https://www.dot.state.wy.us/home/business_with_wydot/grants.html)



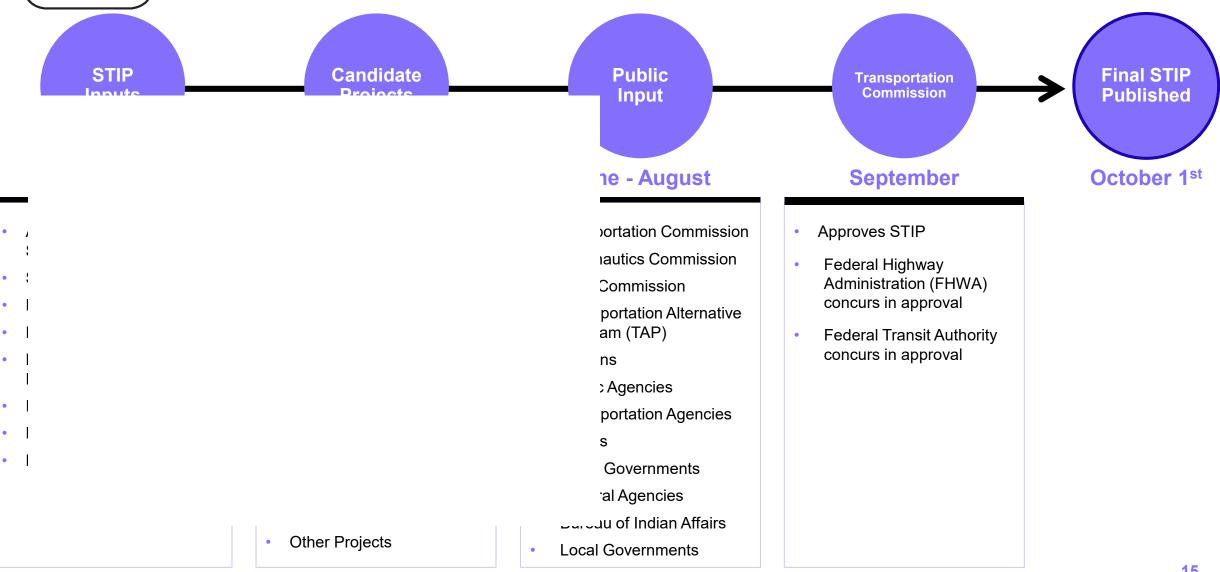
Contains information on grants that can be applied for by local governments

- Competitive federal grants
 - Includes guidance documentation
- Zero emission vehicles
- Highway safety behavioral
- Aeronautics
- Local government transportation programs



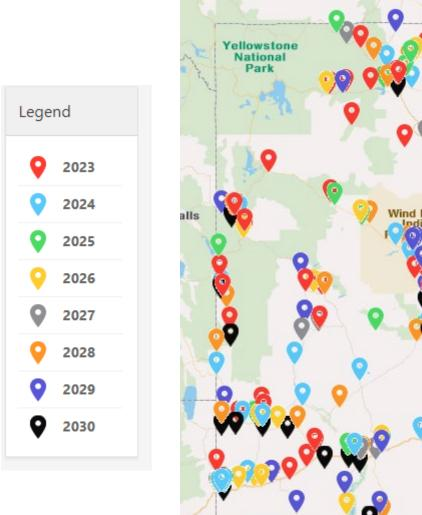
Links to additional resources and guidebook on the new infrastructure law.

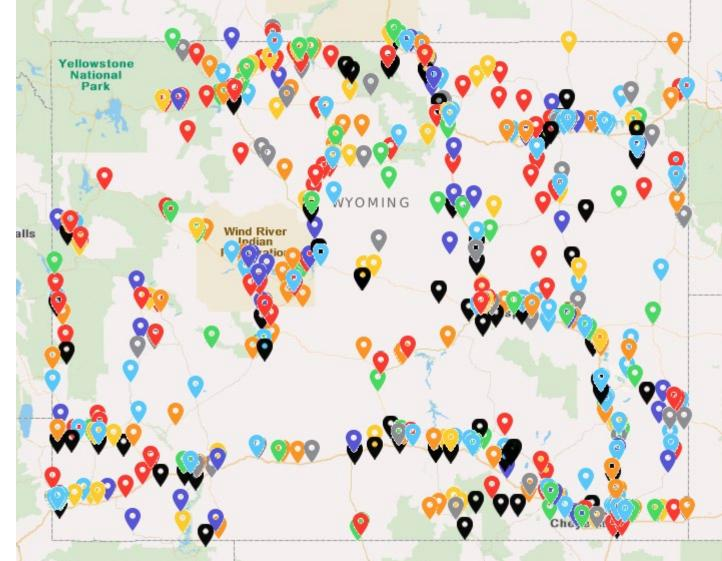
STIP Process Overview





STIP Project Map





To view or add a comment, go to: https://webapp.dot.state.wy .us/ao/f?p=951:1:1475755

0149257:::



Single source of the Department's projects.











Highway Projects – 6 Year Plan

Transit Projects – 1 year plan

Aeronautic Projects – 5 year plan

Public Safety Communication s Commission (PSCC) Projects – 1 year plan

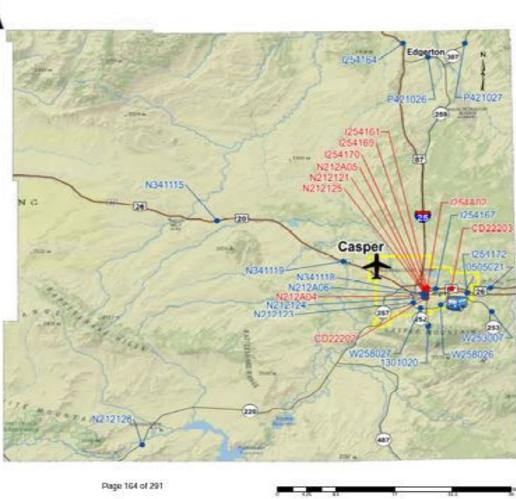
Capital Improvement Projects – 1 year plan



NATRONA COUNTY









2

Wyoming Department of Transportation 5300 Bishop Blvd Cheyenne, WY 82009

STATE TRANSPORTATION IMPROVEMENT PROJECTS **ENGINEERING & CONSTRUCTION**

Natrona County

Anto			17						Cost \$1,000			
Dist		roject	General Location		Character of Work	PE FY	PE	CE & CON	TOTAL	FED	57	OTH
3	AERD.	ACPODIE	CASPER		AIRCRAFT RESCUE FIRE TRAINING		D	60	60	a	54	
3	AERO	ACPOSE	CASPER	-	PAVEMENT REHABILITATION		D	1.425	1.425	1,336	53	
- 3	AERO	ACPOSE	CASPER		PAVEMENT REHABILITATION		D	6.613	6.613	6.200	248	10
				FY TOTAL:			93	\$8,058	\$2,039	\$7,536	\$355	\$20
-				Grand 1	Total: 2023, Natrona County		\$1,804	\$92,620	\$84,424	\$74,544	\$6,373	\$3,45

Transportation Projects Cont \$1,000 Trats General Location End RM RM Comm Project Longth Character of Work Datail Location CE & CON FED PE FY PE TOTAL. ST OTH Dist CASPER TO JOHNSON COUNTY Τ MHPPI 1254164 227.10 235.0D 7.90 PAVENENT RESURFACE 2021 2,899 2.902 2.092 Z10 22 0 COUNTY LINE SOUTH/1-25 CASPER STP T N212123 CY AVENUE AND WYD BOULEVARD 113.25 113.46 0.21 PAVEMENT REHABILITATION 2000 82 2,119 2,104 1.605 208 D INTERCHANCEWY 220 CASPER POPLAR STREETCY AVENUE-COLLINS 7 STP M212124 115.30 115.77 0.41 RECONSTRUCTION 2019 287 4,116 4,400 1,985 419 STREET/WY 220 CASPER 7 ARSCT N212A06 POPLAR STREET BETWEEN CY AVENUE 115.36 115.77 0.41 UTILITY 154 754 354 a AND COLLINS DRIVE FY TOTAL: 8.93 \$385 \$2,852 \$10,243 \$8,653 \$237 \$754

Fiscal Year: 2024

WYCN002B



*

Wyoming Department of Transportation 5300 Bishop Blvd Cheyenne, WY 82009

STATE TRANSPORTATION IMPROVEMENT PROJECTS COUNTY TOTAL

WYCN001025UM

County		Transportation Projects	Communications Projects	Transit Projects	Aeronautics Projects	Total
	2023	\$75,796,000	\$0	\$530,000	\$8,098,000	\$84,424,000
	2024	\$10,243,000	\$0	\$D	\$1,171,000	\$11,414,000
	2025	\$27,517,000	\$0	\$0	\$60,000	\$27,577,000
Monada a	2026	\$24,457,000	\$0	\$0	\$170.000	\$24,627,000
Natrona	2021	\$10,500,000	\$0	\$0	\$1,663,000	\$12,163,000
	2028	\$41,321,000	\$0	\$0	\$0	\$41,321,000
	Future Year	\$26.091,000	50	\$0	\$0	\$26,091,000
	Total	\$215,925,000	\$0	\$530,000	\$11,162,000	\$227,617,000



District 2 STIP 2024-2029

Natrona County

Includes current projects



2023

- I-25: Reconstruction and bridge replacement between mileposts 188.01 188.89 (Between McKinley and F Street Hill)
- I-25: Milling, overlay and bridge replacement between mileposts 219 227
- I-25: Walsh Drive bridge replacement and intersection improvements
- WYO 220: Poplar Street reconstruction between Collins Dr. and Yellowstone

- I-25: Microsurface between mileposts 227.12 234.85
- Casper Streets: CY Avenue at Wyoming Boulevard Mill, pavement inlay, curb and gutter, sidewalk and ADA upgrades

- I-25: (Johnson County, TTT section) Mill, level, overlay, structure rehabilitation, southbound lanes between mileposts 244 – 253
- U.S. 287: (Carbon County) Mill and overlay between mileposts 33 44.77
- WYO 387: Overlay and chip seal between mileposts 102 115
- Barnum Road (Johnson County): Bridge replacement at milepost 10.2
- WYO 253: Bridge Replacement at milepost 2.78 (Dry Muddy Creek)
- Bridge Rehabilitation:
 - I-25 at milepost 184.15 (Blackmore Road)
 - WYO 220 at milepost 85.81 (Casper Canal)

- I-25: Pavement and structure reconstruction between mileposts 186.04 188
- WYO 192 (Johnson County): Removal of guardrail and slope flattening between mileposts 29.55 – 31.93
- U.S. 20/26: Bridge rehabilitation at milepost 41.19 (S. Fork Powder River)
- Casper Streets: Poplar Street, CY to Collins Reconstruction, water line replacement, sewer maintenance and enhancements

- I-25: Stock pass replacement at milepost 217.72
- U.S. 287 (Carbon County): Overlay and chip seal between mileposts 44.77 51.06
- WYO 258: Overlay and wearing course between Allendale Drive and 12th Street
- WYO 253: In-place recycle between mileposts 1.08 10.90
- Natrona County: Bridge replacement on Badwater Road (Badwater Creek)

- I-25: Mill and overlay between mileposts 180 184.58
- I-25: Mill and overlay (southbound lanes) between mileposts 160 175
- U.S. 20/26: (Old Glenrock Highway) Overlay and chip seal between mileposts 176.39 – 183.91
- U.S. 287/WYO 789 (Freemont County): Overlay and chip seal between mileposts 58.3 – 65.10
- Casper First Street: Concrete rehabilitation between mileposts 1.2 3.86
- Natrona County: Gray Reef Road bridge replacement (Hogback Draw)



- WYO 258: Mill and overlay between mileposts 10.45 12.66
- WYO 487: Bridge rehabilitation at milepost 55.79 (Sand Creek)
- Natrona County: Bridge replacement at Thirty three Mile Road (S. Fork Powder River)



Next Steps



Contact WYDOT to learn about:

- What we do
- Funding
- Construction Projects
- Opportunities for partnerships

(C	

Visit on-line STIP page

https://www.dot.state.wy.us/STIP

See meeting schedules and presentations



Provide feedback

- On current and upcoming projects
- What are we missing Safety, • mobility, congestion, etc.
- What would you like to see in the STIP document?
- What is the best way to present • information?

Headquarters Contacts

Mark Gillett, Chief Engineer (307) 777-4484 | Mark. Gillett@wyo.gov

Keith Fulton, Assistant Chief Engineer – Engineering and Planning (307) 777-4484 | Keith.Fulton@wyo.gov

Tom DeHoff, Assistant Chief Engineer – Operations (307) 777-4484 | Tom.Dehoff@wyo.gov

Sara B. Janes Ellis, Local Government Coordinator (307) 777-4438 | Sara.Ellis@wyo.gov

John Davis, Management Services Manager – Grant information (307) 777-4158 | John.Davis@wyo.gov